

A close-up, dark, and slightly blurred image of a Toyota logo on a car's surface. The logo is a three-oval emblem, rendered in a dark, metallic-looking finish. The background is dark and textured, suggesting the car's body panel.

RCT

Adobe Analytics

TDR RCT Tagging Deck

Omniure Tagging Specifications

Project	TDR RCT Tagging Deck
JIRA Ticket	RCTM-2207
Staging Site	https://stg.nonprod.rct.tms.aws.toyota.com/
Production Site	www.toyota.com
Updated	4.18.2023

Notes – Icon Legend



pageLoads

aa-pageload

Legacy Tags

aa-subpageload

Legacy Tags

km-pageload

Legacy Tags

Used for all pageLoads with Key Metrics (often denoted as 'km'). For these particular pageLoads, an event will be fired along with the pageLoad tag. Throughout the specification guide, data elements are requested to be exposed for these pageLoads.



onClicks

km-link

Legacy Tags

Used for all onClicks with Key Metrics (often denoted as 'km'). For these particular onClicks, an event will be fired along with the onClick tag. Throughout the specification guide, data elements are requested to be exposed for these onClicks.



onClicks

km-link-1
km-link-2

Legacy Tags

Used for all onClicks with Multiple Key Metrics. For these particular onClicks, multiple event will be fired along with the onClick tag. Throughout the specification guide, data elements are requested to be exposed for these onClicks. (Please see how to fire tag notes on page 5-6)



onClicks

aa-link

Legacy Tags

aa-link

Legacy Tags

aa-link

Legacy Tags

aa-link

Legacy Tags

These onClicks are for Adobe Analytics Links (often denoted as aa-link). Throughout the specification guide, data elements are requested to be exposed for these onClicks.

Note: The denoted legacy tags

Legacy Tags “New”

Legacy Tags “New”

Legacy Tags “New”

with “New” indicates updated legacy tag for tag key-of purpose. These tags will need to be implemented prior to Ensign mapping.

Notes - TCOM Implementation Detail - With Existing Legacy Tag

During this phase of the data layer project, the legacy tags and the new data layer tags will fire for the transition period.

Once all data layer tags have been implemented, the legacy will stop firing

To implement the short phrase transition we have provided:

- Replace the ID with the short phrase.
- For the transition add the ID to the dynamic variables passed into fireTag
- Add the required data to dynamic variables
- Any site state properties, expose on `window.site_data` object
- Any additional link/event properties add the dynamic variables

For tags that are replaced by key metric phrases, please add the replaced tag ID to the dynamic variable object as "<tag_id>".

Example:

Old: `fireTag("57.116", {"<model_name>":"camry"})`

New: `fireTag("km-hero-hp-click", {"<tag_id>":"57.116", "<model_name>":"camry"})`



Notes - How to Fire a Page Load Tag

Example: For dealer detail page, pass “ready” as first argument of fireTag and assign “km-dealer-detail” to metrics variable within tag object.

The screenshot shows a Toyota Performance Dealer Detail page. A red arrow points to the 'km-dealer-detail' metric, which is associated with the 'Contact Information' section. A green arrow points to the 'km-dealer-visit_site' metric, which is associated with the 'DEALER WEBSITE' button. A yellow arrow points to the 'New' button. A table on the right lists the metrics and their corresponding data element blocks.

Metrics	Data Element Block
km-dealer-detail	1. Dealer Block
km-dealer-visit_site	1. Link Block 2. Dealer Block
aa-link	1. Link Block
aa-link	1. Link Block
aa-link	1. Link Block 2. Dealer Block
aa-link	1. Link Block

```
fireTag("ready", {  
  metrics: "km-dealer-detail",  
  // dealer block  
  dealer_brand: "Toyota",  
  dealer_code: "42138",  
  dealer_name: "Manhattan Beach Toyota",  
  dealer_zip_code: "77054",  
  dealer_city: "Houston",  
  dealer_state: "TX",  
  dealer_metro: "01",  
  dealer_has_txm: "Yes",  
  dealer_has_espanol: "Yes",  
  dealer_has_tire-center: "Yes",  
  dealer_has_schedule_service: "Yes",  
  dealer_has_service_only: "Yes"  
  // add other needed blocks of data  
});
```

Note: If instance has more than one component, please use comma to separate

Example: metrics: "km-vehicle-selected, km-vehicle-added"



Notes - How to Fire a Link Tag

Example: For Dealer Website link, pass “km-dealer-detail” as first argument instead of “ready” in fireTag function.

The screenshot shows a Toyota Performance website for a dealer in Parfles, Ohio. Annotations include a red arrow pointing to the 'km-dealer-detail' link tag on the 'Contact Us' button, and a green arrow pointing to the 'km-dealer-visit_site' link tag on the 'Dealer Website' button. A table on the right lists metrics and their corresponding data element blocks.

Metrics	Data Element Block
km-dealer-detail	1. Dealer Block
km-dealer-visit_site	1. Link Block 2. Dealer Block
aa-link	1. Link Block
aa-link	1. Link Block
aa-link	1. Link Block 2. Dealer Block
aa-link	1. Link Block

```
fireTag("km-dealer-detail", {  
  // dealer block  
  dealer_brand: "Toyota",  
  dealer_code: "42138",  
  dealer_name: "Manhattan Beach Toyota",  
  dealer_zip_code: "77054",  
  dealer_city: "Houston",  
  dealer_state: "TX",  
  dealer_metro: "01",  
  dealer_has_txm: "Yes",  
  dealer_has_espanol: "Yes",  
  dealer_has_tire-center: "Yes",  
  dealer_has_schedule_service: "Yes",  
  dealer_has_service_only: "Yes"  
  // add other needed blocks of data  
  // etc  
  // link block  
  linkText: "Dealer Website",  
  href: "http://www.manhattanbeachtoyota.com/"  
});
```

Note: If instance has more than one component, please use comma to separate – Example: metrics: “km-vehicle-selected, km-vehicle-added”



Version	Date	Change Description
v2	3/20/2023	<ul style="list-style-type: none"> Updated with some new slides, values, etc. with comments in a blue call-out for ease of reference to updates.
v1	2/14/2023	<ul style="list-style-type: none"> Lakshmi submitted with updates for RCT TDR MVP



Enlighten –T.com Key Metrics



KPI | Key Performance Indicators

Key Performance Indicator	Key Metric Phrases
Build Complete: pageLoad	km-byo-complete
Build Start: pageLoad	km-byo-start
Build Step: pageLoad	km-byo-step
Compare – Complete: pageLoad	km-compare-complete
Compare Model – Complete: pageLoad	km-compare-model-complete
Compare Model – Start: onClick	km-compare-model-start
Compare – Start: pageLoad	km-compare-start
Dealer – Contact Call: onClick - Mobile Only	km-dealer-contact-call
Dealer – Detail: pageLoad	km-dealer-detail
Dealer – Search: pageLoad	km-dealer-search
Dealer – Visit Service: onClick	km-dealer-visit_service
Dealer – Visit Site: onClick	km-dealer-visit_site
Vehicle Price – Detail: pageLoad	km-eprice-show
Vehicle Price – Start: onClick	km-eprice-start
Future Concept Vehicle Page: pageLoad	km-handraiser-fcv-complete
Upcoming Vehicles Page: pageLoad	km-handraiser-uvp-complete
Hero Homepage: onClick	km-hero-hp-click
Search Inventory - Detail: pageLoad	km-inventory-detail

Color Legend:

Existing Key Metric to map in Phase 1

New Key Metric to map in Phase 2

Key Performance Indicator	Key Metric Phrases
Search Inventory - Results: pageLoad	km-inventory-result
Search Inventory - Search: pageLoad	km-inventory-search
Logged In: pageLoad	km-logged-in
Local Specials: pageLoad	km-offers-detail
Local Specials: pageLoad	km-offers-search
Brochure Page – Complete: pageLoad	km-rab-complete
Request a Brochure: onClick	km-rab-download
Brochure Page – Start: pageLoad	km-rab-start
Request a Quote – Complete: pageLoad	km-ra-q-complete
Request a Quote – Start: pageLoad	km-ra-q-start
Registration Complete: pageLoad	km-reg-complete
Registration Start: onClick	km-reg-start
Social Log Start: onClick	km-social-logged_start
Social Media Share: onClick	km-social-share
Kelly Blue Book – Complete: pageLoad	km-trade_in-complete
Kelly Blue Book – Start: pageLoad	km-trade_in-start
Vehicle Hold – Detail: pageLoad	km-vehicle-hold



KPI | Key Performance Indicators - Clickouts

Color Legend:

Existing Key Metric to map in Phase 1

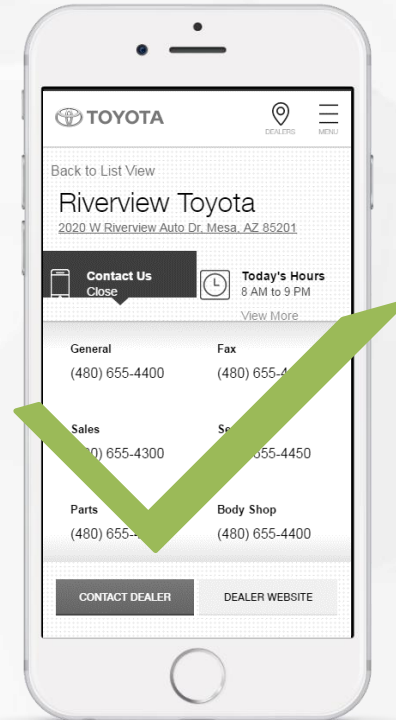
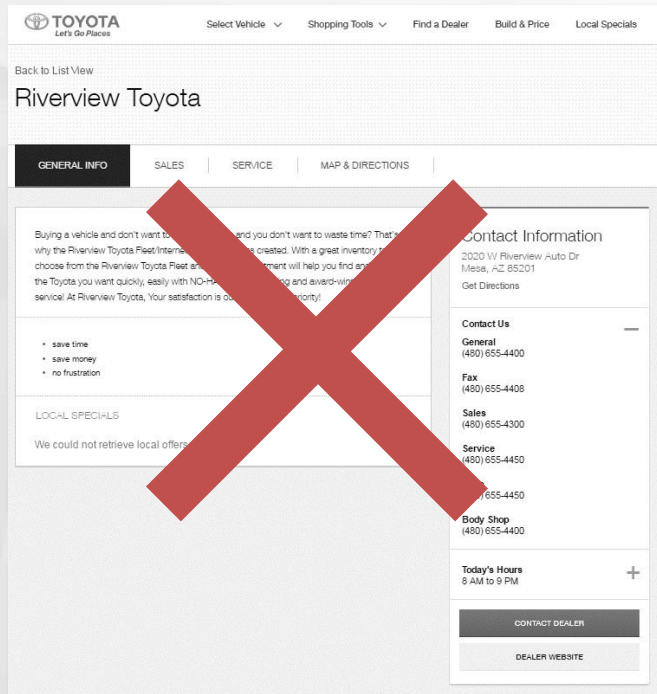
New Key Metric to map in Phase 2

Key Performance Indicator	Key Metric Phrases
Toyota Certified Used Vehicles: onClick	km-certified-clickout
Toyota Owners: onClick	km-owners-clickout
Safety Recalls & Service Campaigns: onClick	km-recall-clickout
Toyota Financial Services: onClick	km-tfs-clickout
Toyota Rent A Car: onClick	km-rental-clickout
Toyota Mobility: onClick	km-mobility-clickout
Careers / Our Company: onClick	km-usa-clickout
Toyota USA Newsroom: onClick	km-pressroom-clickout
Toyota Worldwide: onClick	km-global-clickout
Toyota Racing: onClick	km-toyota-racing-clickout
TRD USA: onClick	km-trd-usa-clickout



Notes - Dealer Contact Call Link

km-dealer-contact-call is only tracked on Mobile. Tag is still addressed through the guide as part of Desktop view port; however, only triggers on Mobile.



Enlighten – TCOM Data Blocks



Overview

Condition	Data Block
Global	Global Block
Global	User Block
Global	User Input Error Block
Specific	Page Block
Specific	Link Block
Specific	List Item Block
Specific	Offer Block
Specific	Offer List Block
Specific	Vehicle Block

Global Block:

- Lives on every pages.
- Elements should be exposed whenever available.

Specific Block:

- The elements should be exposed on specific pages and targeted CTAs.
- Specific Blocks will be explicitly addressed throughout the tagging guide.



Data Elements | Global Block (Global)

Color Legend:

Existing Elements already being exposed

New Elements required to be exposed

The following elements should be exposed every pages, whenever available.

breakpoint	Example=768, 1024, etc.
device_type	Example=desktop, mobile
zipcode	Expose when available. Retrievable from Akamai, user's device, and user's input. Example=90504
error_type	Expose when available. Href. Example=404, 500, etc.
tda_code	Example=gst10
form-campaign_code	Expose when available. Example: TWTT10570000-Toyota.com Request a Quote

Data Elements | User Block (Global)

Color Legend:

Existing Elements already being exposed

New Elements required to be exposed

The following elements should be exposed every pages, whenever available.

2 Your Information

First Name* Last Name*

Address

City AL 77021

Email*

Phone

Contact preference:

☒ Email ☐ Phone

English

☒ Leave a comment

Comment

user_to_id	Place holders for future update.
user_customer_central_id	Place holders for future update.
user_digital_garage_id	Place holders for future update.
user_si_id	Place holders for future update.
user_zipcode	Expose when available. User zip code in their personal information. Example=90504
user_logged_status	Place holders for future update.
user_city	Expose when available. city. Example=Los Angeles



Data Elements | User Input Error Block (Global)

Color Legend:

Existing Elements already being exposed

New Elements required to be exposed

The following elements should be exposed whenever user provides input error on every form fields.

displayed_error_message

Expose when available. Example =
Please_Match_the_requested_format._Please_re-enter_Zip_Code,
Search_must_be_between_1_and_80_characters., etc.

Data Elements | User Input Error Block (Global)

Color Legend:

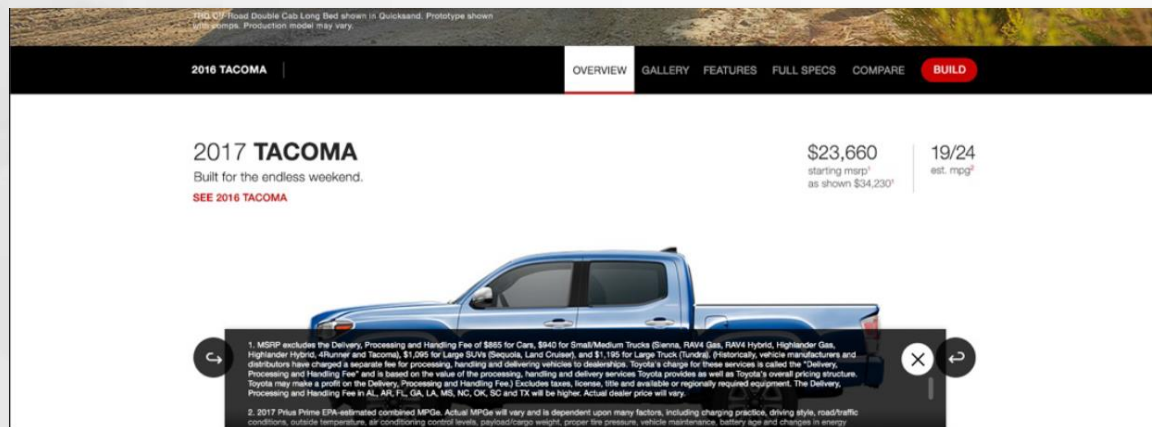
Existing Elements already being exposed

New Elements required to be exposed

Page Block is a recurring set of data elements that are required to be exposed. These elements should be exposed whenever a link or CTA is selected.

content-section

Header or specified name of the current pageload.
Used for sub-pageload and popup modals
Example="mlp_overlay_disclaimer"



Link Block is a recurring set of data elements that are required to be exposed. These elements should be exposed whenever a link or CTA is selected.

link_url	Expose when available. Example= https://www.toyota.com/build/camry
link_href	Expose when available. Href. Example=/build/camry
link_text	Expose when available. Use text if available. If text is not available, please use alt text of image. If none is available, use 'Link' Example=Service Offers, Dashboard Indicator, etc.
link_action	Expose when available. For button only. Example: Previous, Next, etc.
link_type_title	Expose when available. Example: compare_2h2
button_action	action if there is no href. Might not be needed because of the way link_text and link_action are used. Examples: Next, Previous

List Item Block is a recurring set of data elements that are required to be exposed. This element should be exposed whenever a certain item within list is selected.

list_item_index

Expose when available. Left to Right, then Top to Bottom. Example = 1, 2, 3, etc.

It should be used when it affects a km event.

For carousel or pagination, item index is respected to total number of items, not order of item within slide.

Example =

Slide 1: 1, 2, 3;

Slide 2: 4, 5, 6, etc.

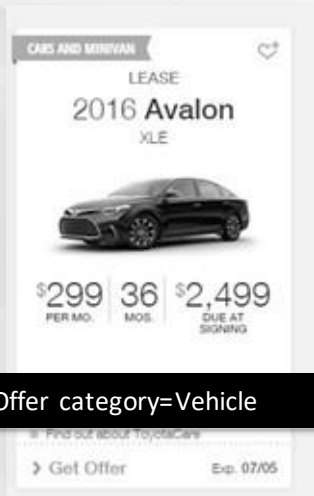
Data Elements | Offer Block

Offer block is a recurring set of data elements that are required to be exposed. These scenarios will be identified throughout the tagging guide. Also includes offer_<vehicle> block in tandem.

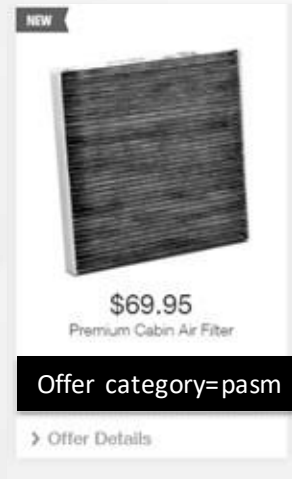
Color Legend:

Existing Elements already being exposed

New Elements required to be exposed



Offer category=Vehicle



Offer category=pasm

offer_category	Expose when available. Offer category. Example=Vehicle, pasm
offer_type	Expose when available. Offer type, example=Lease
offer_id	Expose when available. Offer id Example=camry_cash_1467756124407
offer_expired_date	Expose when available. Expiration of Offer Example=07/05
offer_term	Expose when available. Offer Term Example=36
offer_rate	Expose when available. Offer Rate Example=0.0
offer_amtdue	Expose when available. Amt_due Example=1,799
offer_monthly	Expose when available. Monthly_payment Example=169
offer_cashback	Expose when available. Cashback Example=2,500
offer_title	Expose when available. Offer Title=Premium Cabin Air Filter
offer_label	Expose when available. Offer label Example: Cars and Minivan

Note: More Offer Block Data Elements next page



Data Elements | Offer Block (Cont) - Vehicle

Color Legend:

Existing Elements already being exposed

New Elements required to be exposed

Offers Vehicle block is a recurring set of data elements that are required to be exposed. These scenarios will be identified throughout the tagging guide. Also includes vehicle block in tandem.

offer_series	When a vehicle block data element is available, please add 'offer_' as a prefix	offer_series_color_ext_code	Expose when available. exterior_color code. Example=0209
offer_series_number	Expose when available. Model number. Example=1831	offer_series_color_int_code	Expose when available. interior_color code. Example=FA11
offer_series_msrp	Expose when available. MSRP Example=\$24,000	offer_series_code	Expose when available. Model name. Example=Avalon
offer_series_brand	Expose when available. Brand Example=Toyota	offer_series_year	Expose when available. Model year. Example=2014
offer_series_grade	Expose when available. Trim name. Example=XLE	offer_series_fuel_type	Expose when available. fuel_type. Example=Gasoline, Electric, Hydrogen, Hybrid
offer_series_engine	Expose when available. Engine. Example=3.5 L V6	offer_series_packages	Expose when available. Package. Example=Sports Package
offer_series_transmission	Expose when available. Transmission. Example=6 SPD Manual	offer_series_body_style	Expose when available. body_style. Example=Sports Coupe
offer_series_category	Expose when available. Segment Categories. Example=Minivan	offer_series_inventory_type	Expose when available. Example=New, Certified
offer_series_accessories_name	Expose when available. Accessories. Example=Fog Light	offer_series_vehicleid	Expose when available. vehicleid. Example=BRD_TOY-YR_2016-MDL_8664-XCOL_0218-ICOL_FB22-ACY+FE-ACY+QB-ACY+CF
offer_series_color_ext	Expose when available. Exterior color name. Example=Blizzard Pearl		
offer_series_color_int	Expose when available. Interior color name. Example=Light Grey		



Data Elements | Offer List Block

Color Legend:

Existing Elements already being exposed

New Elements required to be exposed

Offer Block is a recurring set of data elements that are required to be exposed. These elements should be exposed on offer display result.

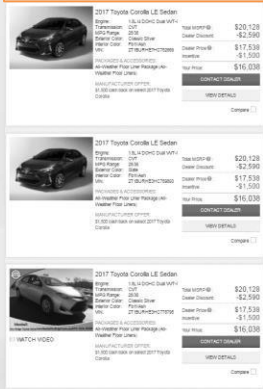
offer_list_filter

Expose when available. Filter is when you select multiple items. Example=APR, Lease


offer_list_layout

Expose when available. Offer layout (Example=grid, list, strip, tile, banner)


List



Grid



Banner



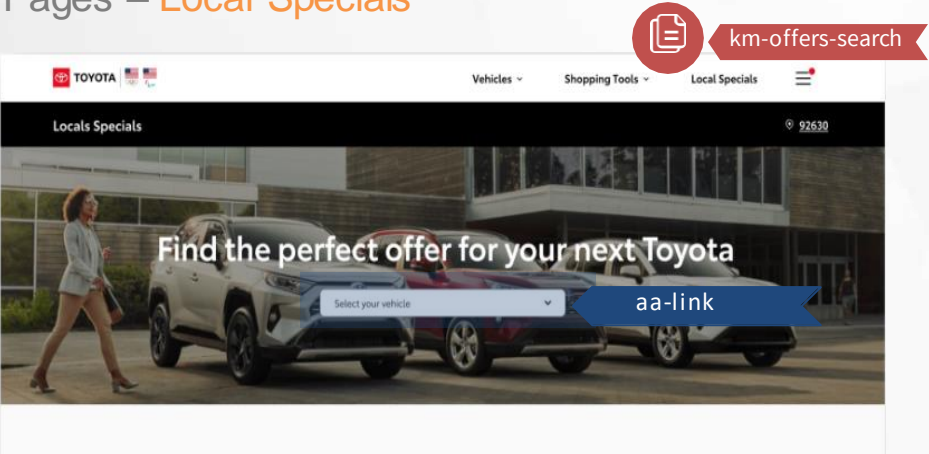
Vehicle block is a recurring set of data elements that are required to be exposed. These scenarios will be identified throughout the tagging guide.

series_number	Expose when available. Model number. Example=1831	series_color_ext_code	Expose when available. exterior_color code. Example=0209
series_msrp	Expose when available. MSRP Example=23,000	series_color_int_code	Expose when available. interior_color code. Example=FA11
series_brand	Expose when available. Brand Example=Toyota	series_code	Expose when available. Model name. Example=Avalon
series_grade	Expose when available. Trim name. Example=XLE	series_year	Expose when available. Model year. Example=2014
series_engine	Expose when available. Engine. Example=3.5 L V6	series_fuel_type	Expose when available. fuel_type. Example=Gasoline, Electric, Hydrogen, Hybrid
series_transmission	Expose when available. Transmission. Example=6 SPD Manual	series_packages	Expose when available. Package. Example=Sports Package
series_category	Expose when available. Segment Categories. Example=Minivan	series_body_style	Expose when available. body_style. Example=Sports Coupe
series_accessories_name	Expose when available. Accessories. Example=Fog Light	series_inventory_type	Expose when available. Example=New, Certified
series_color_ext	Expose when available. Exterior color name. Example=Blizzard Pearl	series_vehicleid	Expose when available. vehicleid. Example=BRD_TOY-YR_2016-MDL_8664-XCOL_0218-ICOL_FB22-ACY+FE-ACY+QB-ACY+CF
series_color_int	Expose when available. Interior color name. Example=Light Grey		

Local Specials Homepage



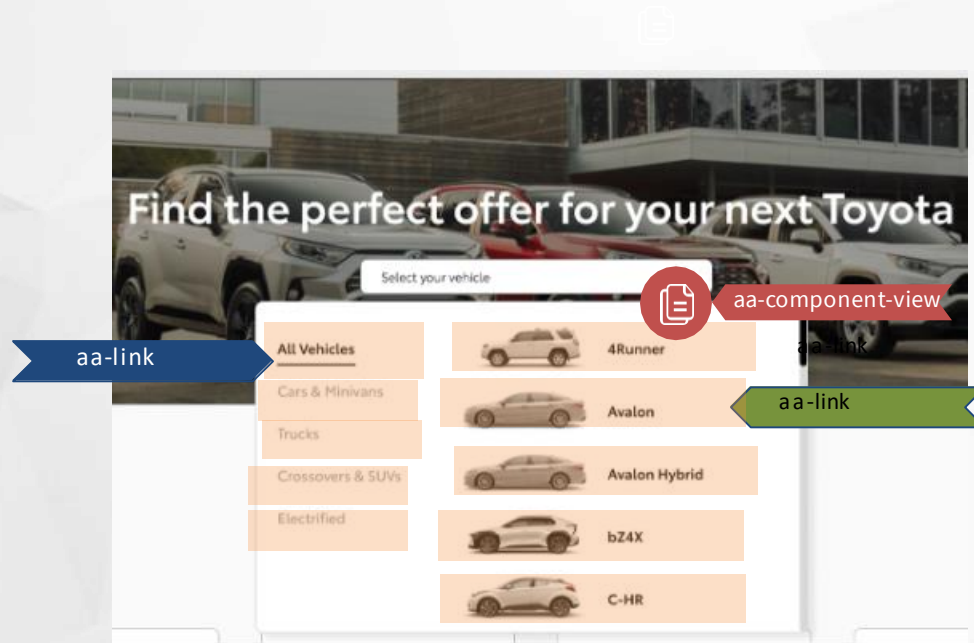
Pages – Local Specials



Metrics	Data Element Block
aa-pageload km-offers-search content_section="offers"	1. All Global Blocks 2. Page Block
aa-link content_section="offers" content_subsection="vehide dropdown menu" link_text="select your vehicle" link_button_action="open" OR "close"	1. All Global Blocks 2. Page Block 3. Link Block

aa-link

Pages – Local Specials



Metrics	Data Element Block
aa-component-view content_section="vehicle dropdown"	1. All Global Blocks 2. Page Block
aa-link content_section="offers" Example content_subsection="vehicle dropdown menu" link_text="all vehicles" link_type_title="select your vehicle" list_item_index="1"	1. All Global Blocks 2. Page Block 3. Link Block 4. List Item Block
aa-link content_section="offers" Example content_subsection="vehicle dropdown menu" link_text="avalon" link_type_title="select your vehicle" list_item_index="2" series_brand="toyota" series_code="avalon"	1. All Global Blocks 2. Page Block 3. Link Block 4. List Item Block 5. Vehicle Block



Pages – Local Specials

The screenshot displays the 'Browse by offer type' section of the Toyota Local Specials page. It features a grid of four vehicle offers, each with a red arrow pointing to a 'View Offer' button. Annotations highlight specific blocks:

- aa-link** (blue arrow): Points to the 'Browse by offer type' header.
- aa-component-view** (red arrow): Points to the 'All' tab in the filter bar.
- aa-content-view** (green arrow): Points to the first vehicle offer card.
- aa-link** (purple arrow): Points to the 'View Offer' button on the first vehicle offer card.
- aa-link** (orange arrow): Points to the pagination controls at the bottom.

Metrics	Data Element Block
aa-component-view content_section="browse by offer type" offer_list_filter="all" offer_list_layout="grid"	1. All Global Blocks 2. Page Block 3. Offer List Block
aa-link content_section="browse by offer type" link_text="all" link_type_title="tabs" Example link_text="all" list_item_index="1" offer_list_filter="all" offer_list_layout="grid"	1. All Global Blocks 2. Page Block 3. Link Block 4. List Item Block 5. Offer List Block
aa-content-view content_section="browse by offer type" Example content_subsection="all" list_item_index="1" offer_list_filter="all" offer_list_layout="grid"	1. All Global Blocks 2. Page Block 3. List Item Block 4. Offer List Block
aa-link content_section="browse by offer type" link_type_title="offer card" Example content_subsection="All" offer_list_filter="all" offer_list_layout="grid" link_text="view offer" list_item_index="4" series_brand="toyota" series_code="tundra"	1. All Global Blocks 2. Page Block 3. Link Block 4. List Item Block 5. Offer Block 6. Offer List Block 7. Vehicle Block



Pages – Local Specials

The screenshot displays the 'Featured Vehicle Offers' section of the Toyota website. At the top, a navigation bar lists vehicle models: Prius (6), Highlander (5), Tacoma (3), RAV4 (2), Tundra (2), and Camry (3). The main featured vehicle is the 2023 Prius, with 6 offers available. Below the featured vehicle, four offer cards are shown for the 2023 Highlander, 2023 4Runner, 2023 bZ4X, and 2023 C-HR. Each card provides financing details like APR, monthly payments, and due-at-signing amounts. Navigation arrows at the bottom indicate '1 of 6' offers.

Annotations:

- aa-component-view**: Points to the top navigation bar.
- aa-link**: Points to the 'Featured Vehicle Offers' heading.
- aa-content-view**: Points to the main featured vehicle section.
- aa-link**: Points to the offer card for the 2023 bZ4X.
- aa-link**: Points to the pagination controls at the bottom.

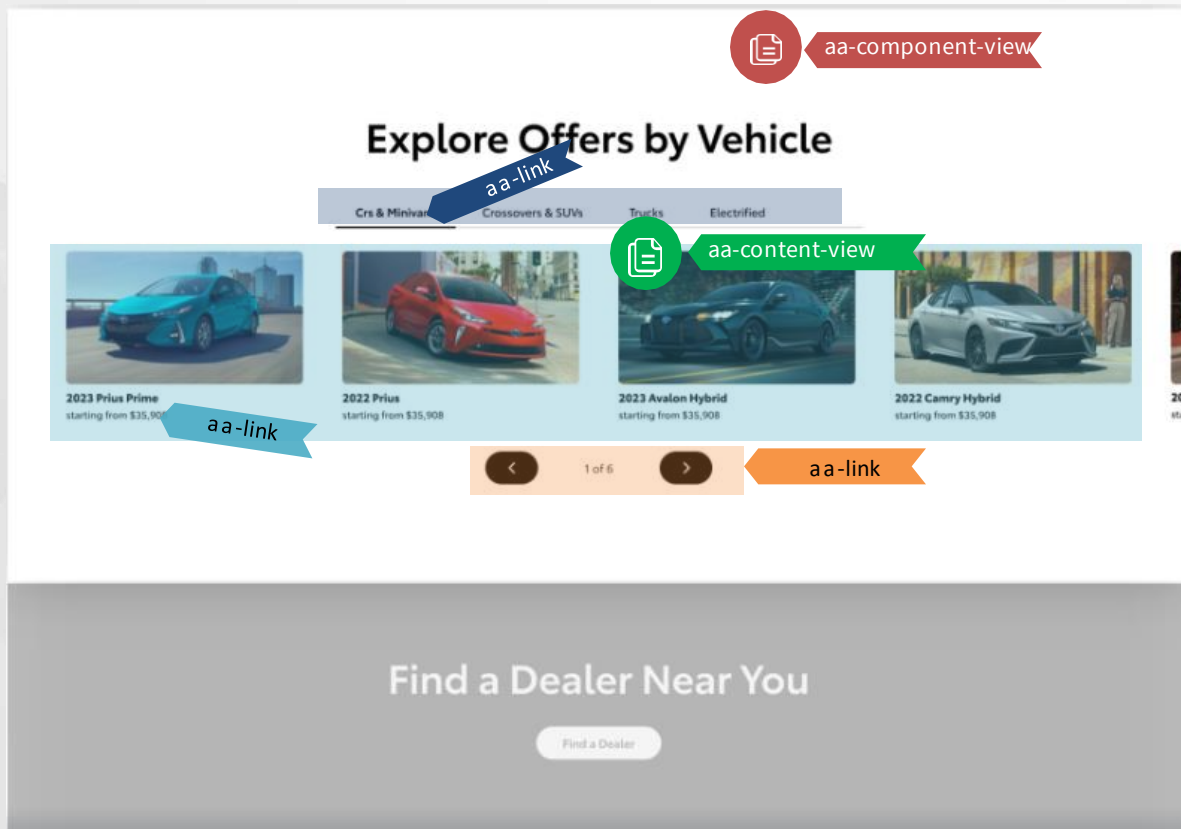
Metrics	Data Element Block
aa-component-view content_section="featured vehicle offers" offer_list_filter="prius" offer_list_layout="grid"	1. All Global Blocks 2. Page Block 3. Offer List Block
aa-link content_section="featured vehicle offers" link_type_title="tabs" Example link_text="prius" list_item_index="1" offer_list_filter="prius" offer_list_layout="grid" series_brand="toyota" series_code="prius"	1. All Global Blocks 2. Page Block 3. Link Block 4. List Item Block 5. Offer List Block 6. Vehicle Block
aa-content-view content_section="featured vehicle offers" Example content_subsection="prius" list_item_index="1" offer_list_filter="prius" offer_list_layout="grid" series_brand="toyota" series_code="prius"	1. All Global Blocks 2. Page Block 3. Offer List Block 4. Vehicle Block
aa-link content_section="featured vehicle offers" link_type_title="offer card" Example content_subsection="prius" link_text="2023 bz4x" list_item_index="1" offer_list_filter="prius" offer_list_layout="grid"	1. All Global Blocks 2. Page Block 3. Link Block 4. List Item Block 5. Offer Block 6. Offer List Block 7. Vehicle Block



Toyota

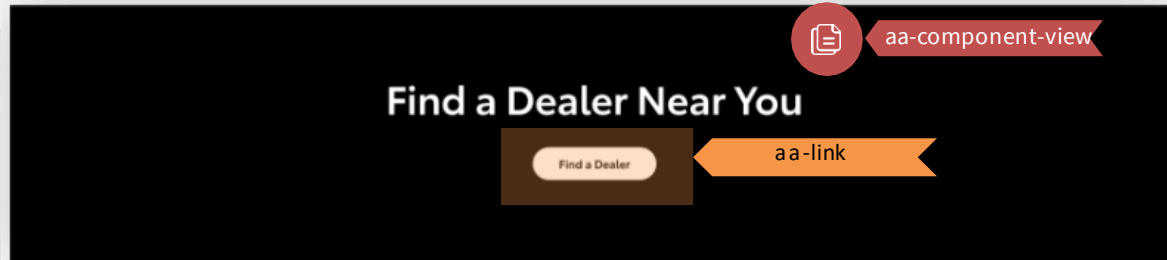
RCTM-2207

Pages – Local Specials



Metrics	Data Element Block
aa-component-view content_section="explore offers by vehicle"	1. All Global Blocks 2. Page Block
aa-link content_section="explore offers by vehicle" link_type_title "tabs" Example content_subsection="trucks" link_text="trucks" list_item_index="1"	1. All Global Blocks 2. Page Block 3. Link Block 4. List Item Block
aa-content-view content_section="explore offers by vehicle" Example content_subsection="trucks" link_text="trucks" list_item_index="1"	1. All Global Blocks 2. Page Block 3. List Item Block
aa-link content_section="explore offers by vehicle" link_type_title "vehicle card" Example content_subsection="cars-minivan" link_text="2023 prius prime" list_item_index="1" series_brand="toyota" series_code="priusprime"	1. All Global Blocks 2. Page Block 3. Link Block 4. List Item Block 5. Vehicle Block
aa-link content_section="explore offers by vehicle" link_type_title "toggles" Example content_subsection="cars-minivan" link_text="left_arrow" OR "right_arrow"	1. LinkBlock 2. Page Block








Metrics	Data Element Block
aa-component-view content_section="find a dealer near me"	1. All Global Blocks 2. Page Block
aa-link content_section="find a dealer near me" link_text="find a dealer"	1. All Global Blocks 2. Page Block 3. Link Block

Pages – Local Specials



aa-component-view



aa-link

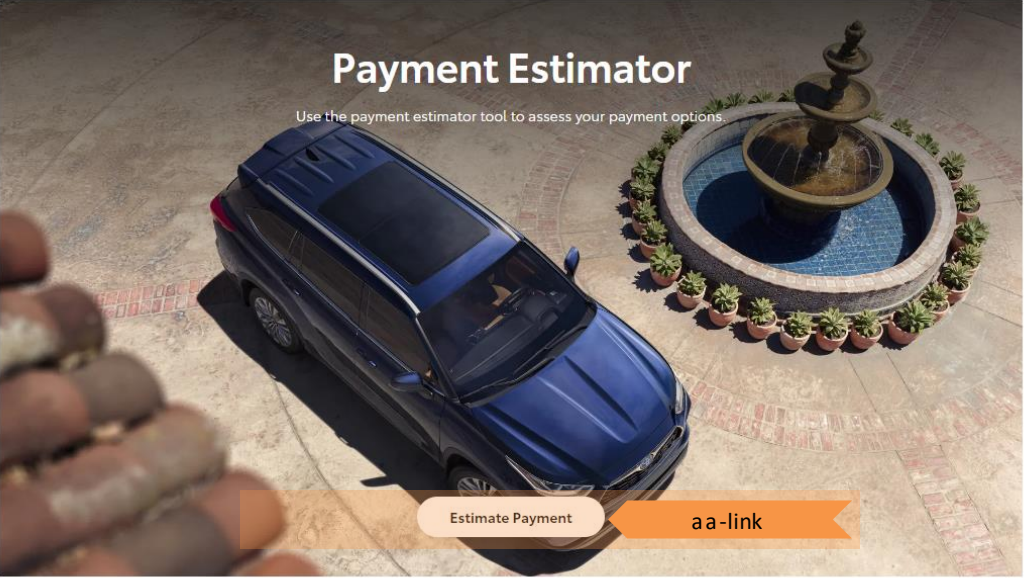
Metrics	Data Element Block
aa-component-view content_section="cta blocks"	1. All Global Blocks 2. Page Block
content_section="cta blocks" Example link_text="view used inventory" link_type_title="explore certified used inventory" list_item_index="3"	1. All Global Blocks 2. Page Block 3. Link Block 4. List Item Block



Pages – Local Specials



aa-component-view




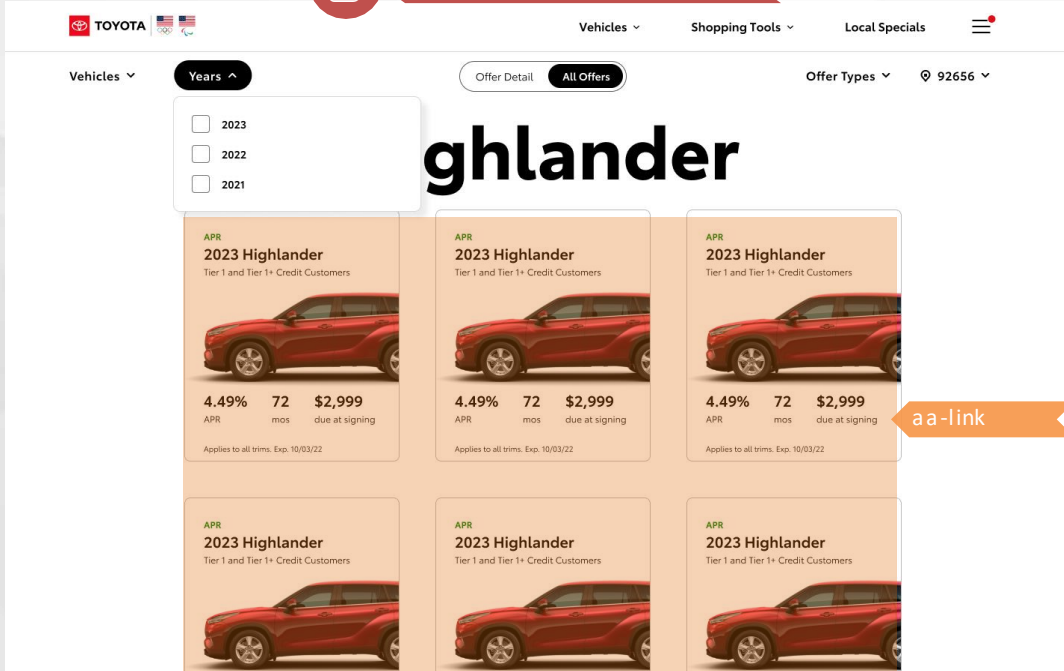
Metrics	Data Element Block
aa-component-view content_section="payment_estimator"	1. All Global Blocks 2. Page Block
content_section="payment_estimator" Example link_text="payment estimator" link_type_title="payment estimator"	1. All Global Blocks 2. Page Block 3. Link Block

Offer Details Page with Offers



Pages – Local Specials – All Offers

 **aa-pageload,km-offers-detail**



ghlander

2023 Highlander
Tier 1 and Tier 1+ Credit Customers

4.49% 72 \$2,999
APR mos due at signing

Applies to all trims. Exp. 10/03/22

aa-link

Metrics	Data Element Block
aa-pageload,km-offers-detail content_section="all offers"	<ol style="list-style-type: none"> 1. All Global Blocks 2. Page Block 3. Offer List Block 4. List Item Block 5. Vehicle Block
aa-link content_section="all offers"	<ol style="list-style-type: none"> 1. All Global Blocks 2. Page Block 3. Link Block 4. List Item Block 5. Offer Block 6. Offer List Block 7. Vehicle Block



Pages – Local Specials – All Offers

Search

2. aa-link



aa-pageload, km-offers-search

1. aa-link

Vehicles

Years

3. aa-link

Offer Types

92656

aa-link

4. aa-link

Metrics	Data Element Block
aa-pageload, km-offers-search content_section="all offers"	<ol style="list-style-type: none"> All Global Blocks Page Block Offer Block Offer List Block Vehicle Block
aa-link content_section="offers filter" content_subsection="year" link_button_action="select" OR "deselect"	<ol style="list-style-type: none"> All Global Blocks Page Block Link Block List Item Block Offer List Block Vehicle Block
aa-link content_section="offers filter" Example content_subsection="vehicles" link_text="highlander" link_action "aa-link"	<ol style="list-style-type: none"> All Global Blocks Page Block Link Block List Item Block Offer List Block Vehicle Block

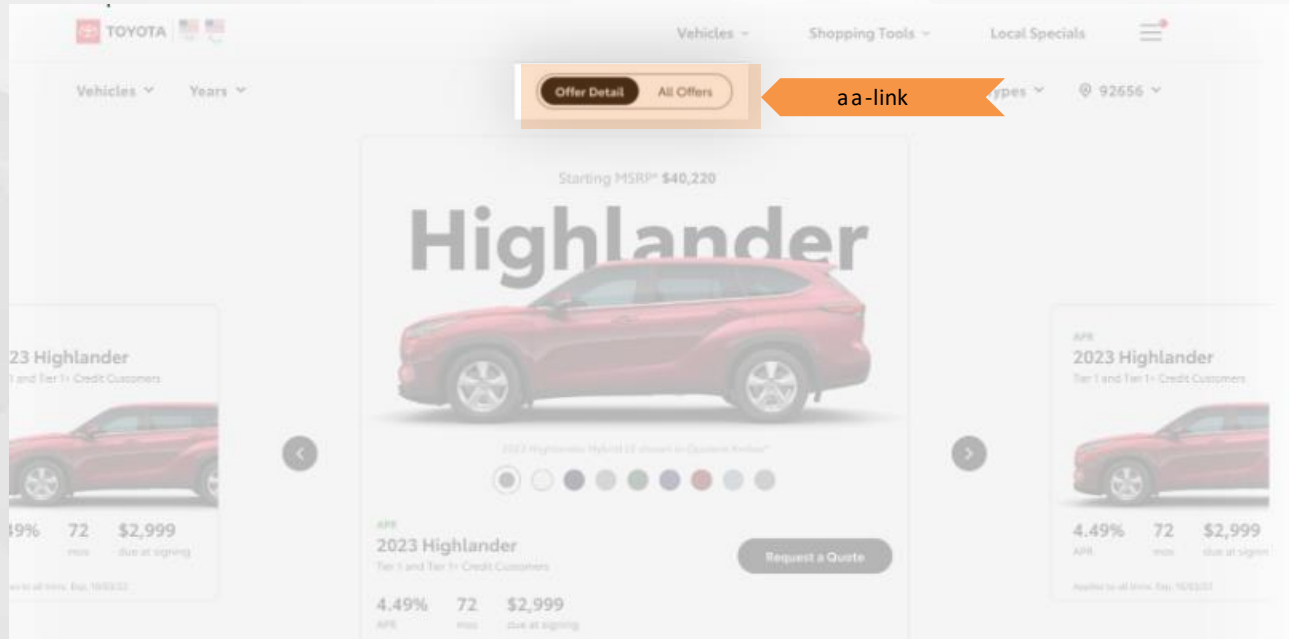


Toyota

RCTM-2207

35

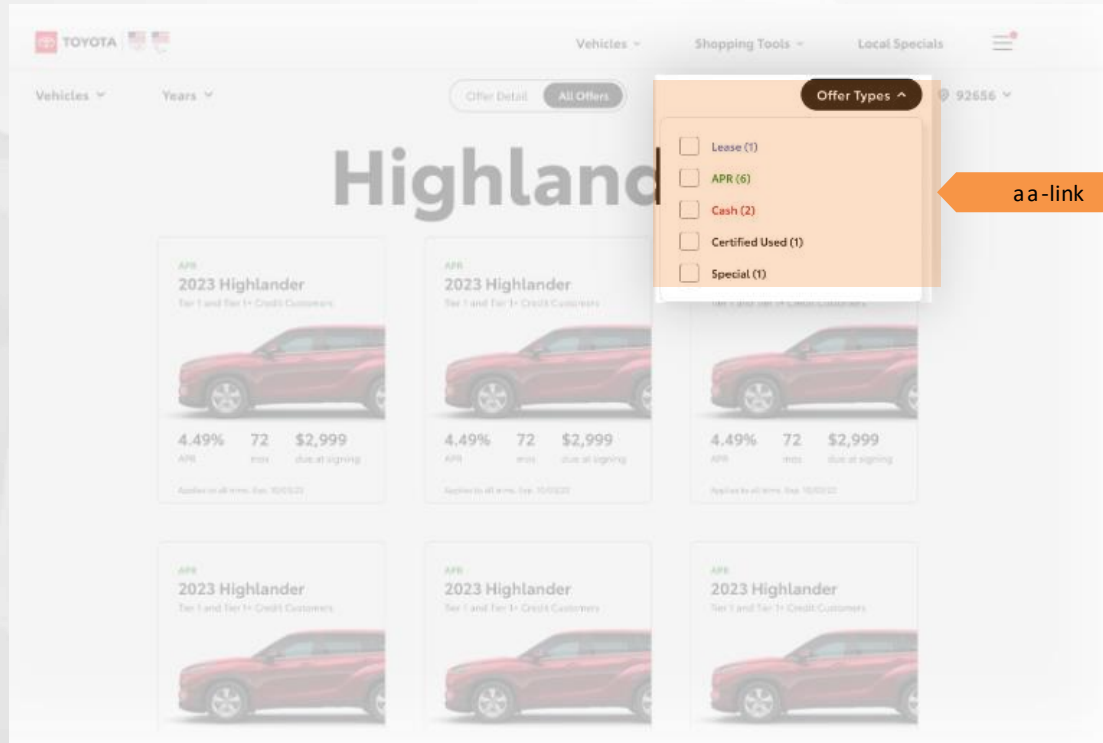
Pages – Local Specials – Offers Nav



Metrics	Data Element Block
aa-link content_section="offers_nav" Example link_text="all offers"	<ol style="list-style-type: none">1. All Global Blocks2. Page Block3. Link Block4. List Item Block5. Offer List Block



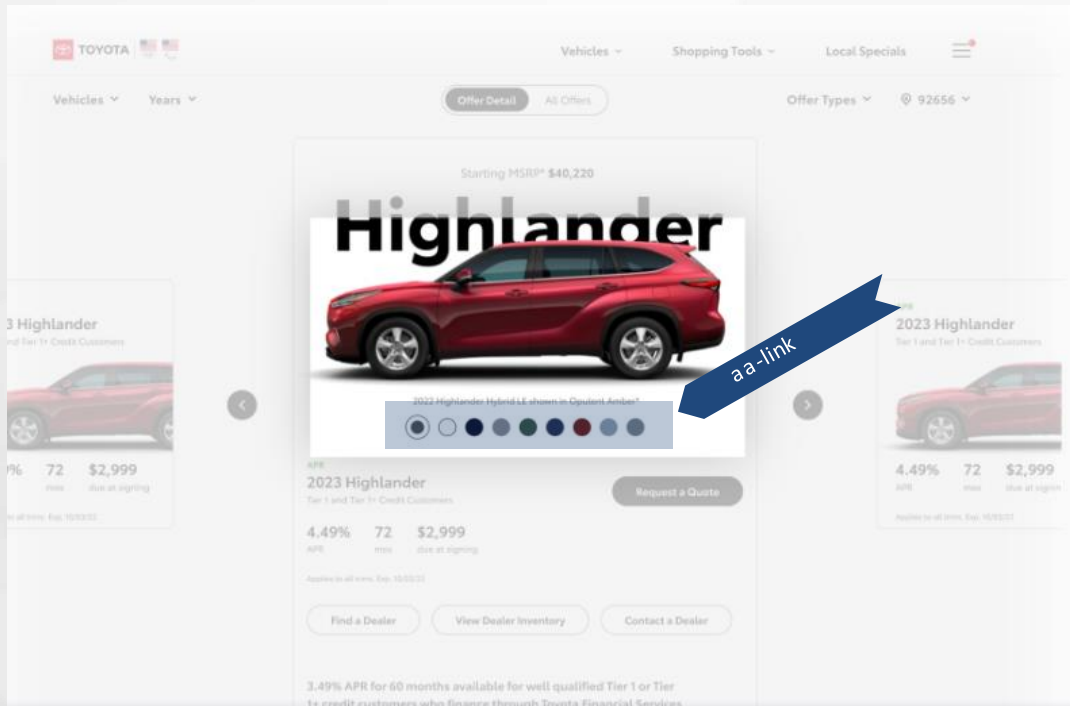
Pages – Local Specials – Offers Filter



Metrics	Data Element Block
aa-link	1. All Global Blocks
content_section="offers filter"	2. Page Block
content_subsection="offer types"	3. Link Block
Example	4. List Item Block
link_text="lease"	5. Offer List Block
list_item_index="1"	
link_button_action="select"	
or "deselect"	



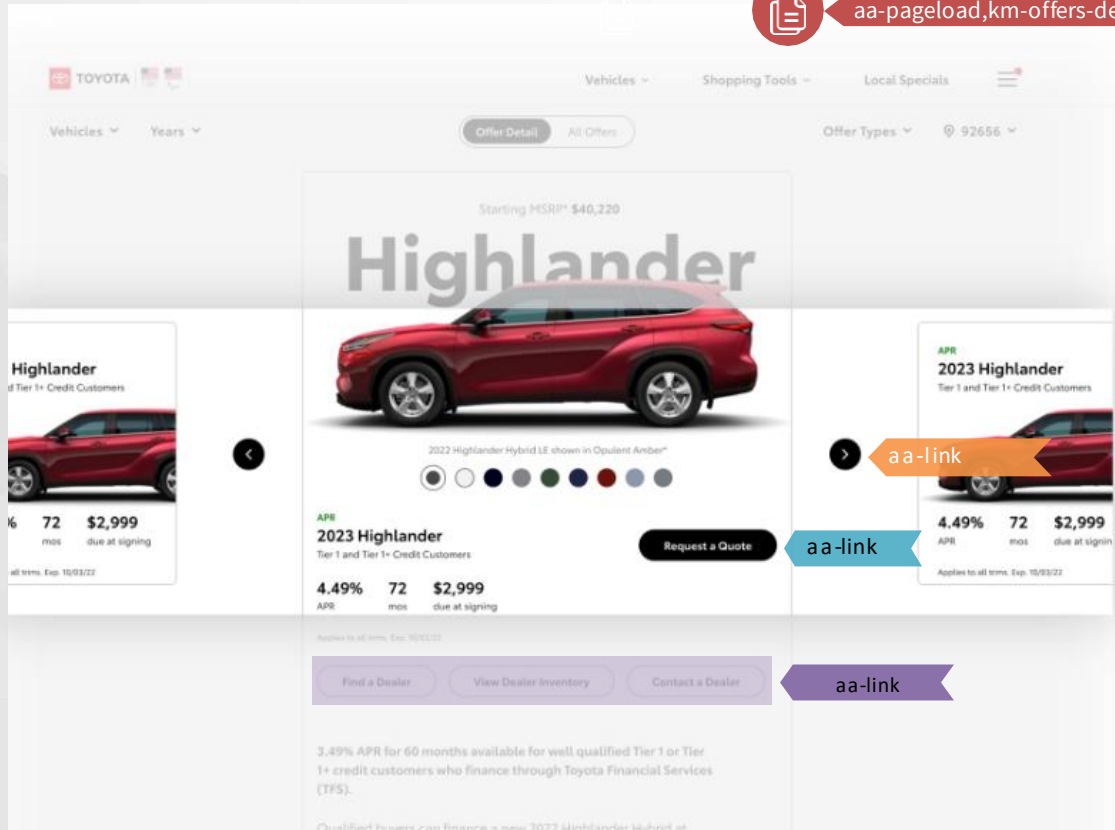
Pages – Local Specials – Offer Detail



Metrics	Data Element Block
aa-link	1. All Global Blocks
content_section="offer overview"	2. Page Block
content_subsection="colorizer"	3. Link Block
Example	4. List Item Block
link_text="white"	5. Offer Block
	6. Offer List Block
	7. Vehicle Block



Pages – Local Specials – Offer Detail

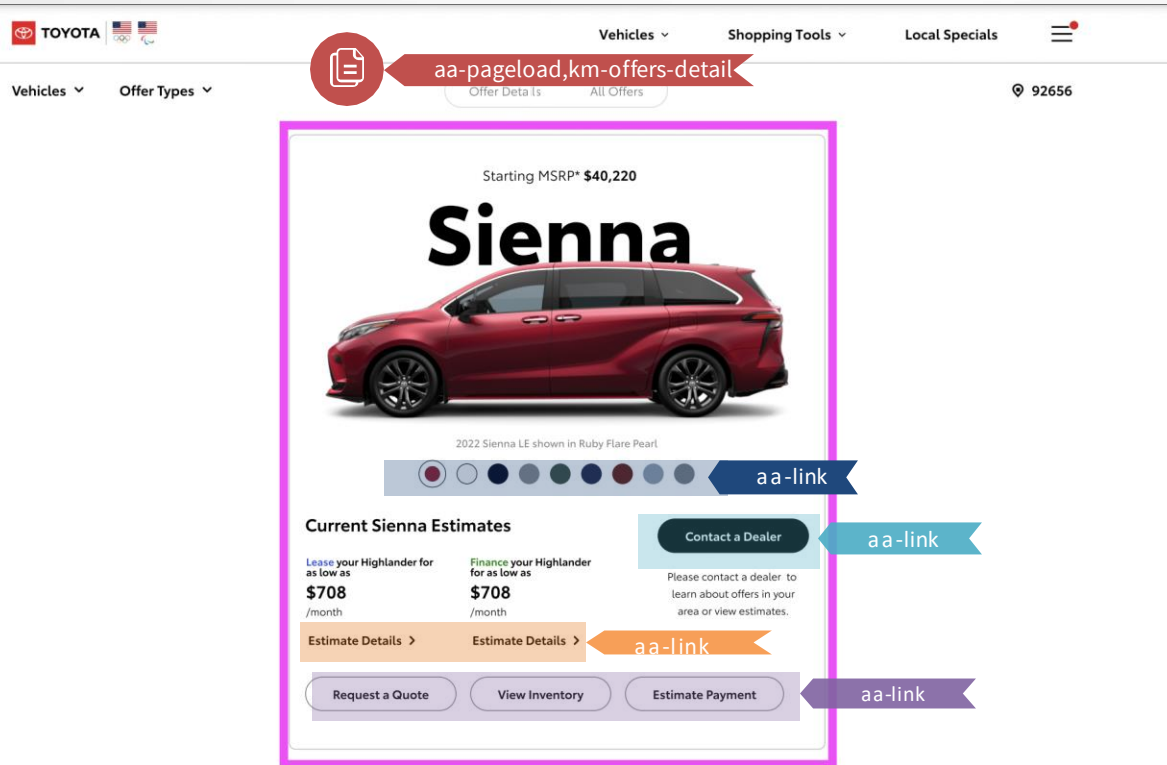


Metrics	Data Element Block
aa-pageload,km-offers-detail content_section="offer overview" offer_list_layout="grid" list_item_index="1" Example series_brand="toyota" series_code="highlander"	1. All Global Blocks 2. Page Block 3. Offer Block 4. Offer List Block 5. List Item Block 6. Vehicle Block
aa-link content_section="offer overview" content_subsection: "offers next step" Example link_text "left_arrow" OR "right_arrow"	1. LinkBlock 2. List Item Block 3. Page Block 4. Offer Block 5. Offer List Block 6. Vehicle Block
aa-link content_section="offer overview" content_subsection="offers next step" Example link_text="request a quote"	1. All Global Blocks 2. Page Block 3. Link Block 4. List Item Block 5. Vehicle Block 6. Offer Block 7. Offer List Block
aa-link content_section="offer overview" content_subsection: "offer next step" Example link_text="find a dealer"	1. All Global Blocks 2. Page Block 3. Link Block 4. List Item Block 5. Offer Block 6. Offer List Block 7. Vehicle Block

Offer Details Page without Offers



Pages – Local Specials – No Offers



Metrics	Data Element Block
aa-pageload,km-offers-detail,km-qualified-action content_section="offer overview"	1. All Global Blocks 2. Page Block 3. List Item Block 4. Vehicle Block
aa-link content_section="offer overview" content_subsection="colorizer" Example link_text="2022 sienna le shown in ruby flare pearl" list_item_index="1"	1. All Global Blocks 2. Page Block 3. Link Block 4. List Item Block 5. Vehicle Block
content_section="offer overview" Example link_text="contact a dealer"	1. All Global Blocks 2. Page Block 3. Link Block 4. Vehicle Block
aa-link content_section="offer overview" link_text="estimate details" list_item_index="1"	1. All Global Blocks 2. Page Block 3. Link Block 4. List Item Block 5. Vehicle Block
content_section="offer overview" content_subsection="offers next step" Example link_text="request a quote" list_item_index="1"	1. All Global Blocks 2. Page Block 3. Link Block 4. List Item Block 5. Vehicle Block

Enlighten – End

