

Sales

Profit

\$78.4M

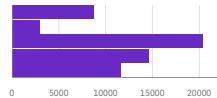
Profit

Quantity Sold

58118

Quantity Sold

Quantity Sold by Model

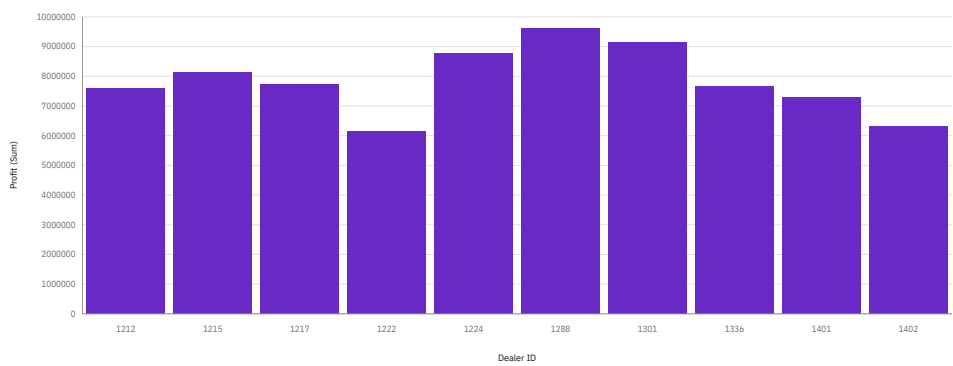


Quantity Sold

19.373

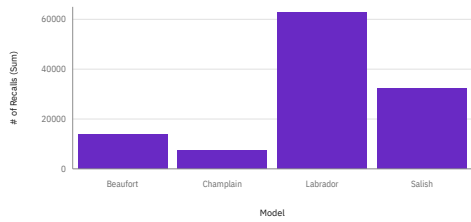
Average quantity sold

Profit by Dealer ID

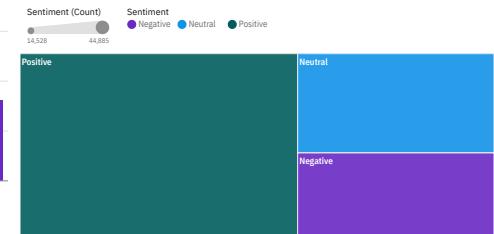


Service

NUMBER OF RECALL PER MODEL OF CAR

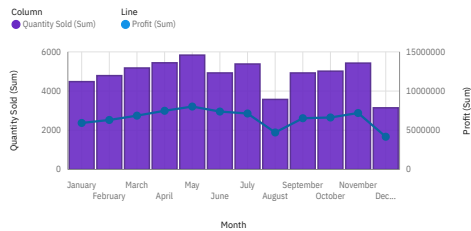


1 Sentiment for Sentiment hierarchy

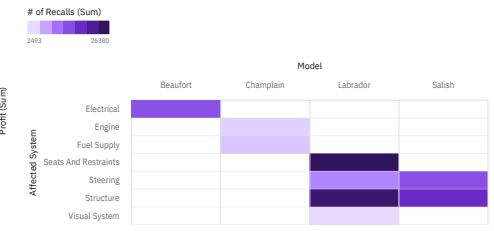


2

Profit and Quantity Sold by Month



3 # of Recalls by Model and Affected system



4

Filter(s) applied to the visualization(s):

Widget 1

Month Includes: January, February, March, April, May, June, July, August, September, October, November, December

Widget 2

Sentiment Includes: Negative, Neutral, Positive

Widget 3

Month Includes: January, February, March, April, May, June, July, August, September, October, November, December

Widget 4

Month Includes: January, February, March, April, May, June, July, August, September, October, November, December