

TECHNOLOGY

+++

Virtual assistant ANANTA

By Srinika Uggam

User manual



Table of contents



01

Acknowledgments

A small vote of thanks to all the people that helped me in this journey

02

About me

A small introduction about me

03

Journey

My internship journey



04

About app

A description of my app

05

How to use

A description on how to use my virtual assistant

06

Options



The options in my app



01

02

acknowledgments



ACKNOWLEDGEMENTS

A small vote of thanks to all who have helped you in this journey
of App Development –Mentors,Mr. Ken, Group Members.

02

About Me

An introduction about myself!





ABOUT ME

My name is Srinika Uggam. I am twelve years old and in 6th grade. Im studying in gems united Indian school, abudhabi.



03

INTERNSHIP JOURNEY

+++
My internship journey has
been amazing so far. It helped
me improve my coding skills.
And while doing this project I
have learned a lot of new
things which I never would've
known if I weren't in this
internship.
+++






+++

About my app

*My project is a virtual assistant
and her name is Ananta. It is
very user-friendly and can be
used by people of any agess*



How to use



You can just click the speak button and give the voice assistant a command.

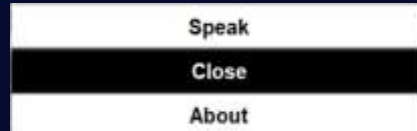


If you don't know what to ask it.
You can just click the about button and see what it can do

Options

My virtual assistant has the following options

- SPEAK
- CLOSE
- ABOUT




- When u click the speak button the program will start to run and you can give the voice assistant any command
- And if u don't know what command to give as the options are quite limited you can click the about button
- And u can click close to close the window






**Contact
Me!**



**Please reach out to my email address
for any questions/ concerns/
suggestions on the App**



srinika.uggam@gmail.com



THANK YOU

