 **Connect**

Search for Data

Tableau Server

To a File

- Microsoft Excel
- Text file
- JSON file
- Microsoft Access
- PDF file
- Spatial file
- Statistical file
- More...


To a Server

- Vertica
- Web Data Connector (...)
- Other Databases (.JDBC)
- Other Databases (ODB...
- More...


Saved Data Sources

## Open


[Open a Workbook](#)




Book8




LOK SABHA AN...




LOK SABHA AN...




LOK SABHA AN...




Book7




Book6




Book5




Book4



Book3



Book2



Book1

## Accelerators



Superstore



World Indicators



Media Analysis



Call Center Anal...



Sales Pipeline

[More Accelerators](#)

Tableau - Book8 - Tableau license expires in 10 days

File Data Worksheet Dashboard Story Analysis Map Format Server Window Help

Home Back Forward Refresh Save Undo Redo Copy Paste Sort Filter Show Me

Entire View

Data Analytics

LOKSABHA2019 (LOKSABHA2019)

Search

Tables

- Assets
- Category
- Constituency
- Criminal Cases
- Education
- Gender
- Liabilities
- Name
- Party
- State
- Symbol
- Measure Names
- AGE
- General Votes
- Over Total Electors In ...
- Over Total Votes Polle...
- Postal Votes
- Total Electors
- Total Votes
- Winner

Parameters

- Top n

Columns

Rows

Filters

Marks

Automatic

Color Size Text

Detail Tooltip

SUM(Winner)

Sheet 1

Total Winners  
539

Data Guide

Sheet 2

Viz Details

Viz description

Enter a description that helps users understand this viz

Additional resources

+ Add link

Applied Filters

+ Data in This Viz

LOKSABHA2019 (LOKSABHA2019)

Count of Criminal Cases

Data Summary

+ Detected Outliers

Data Source

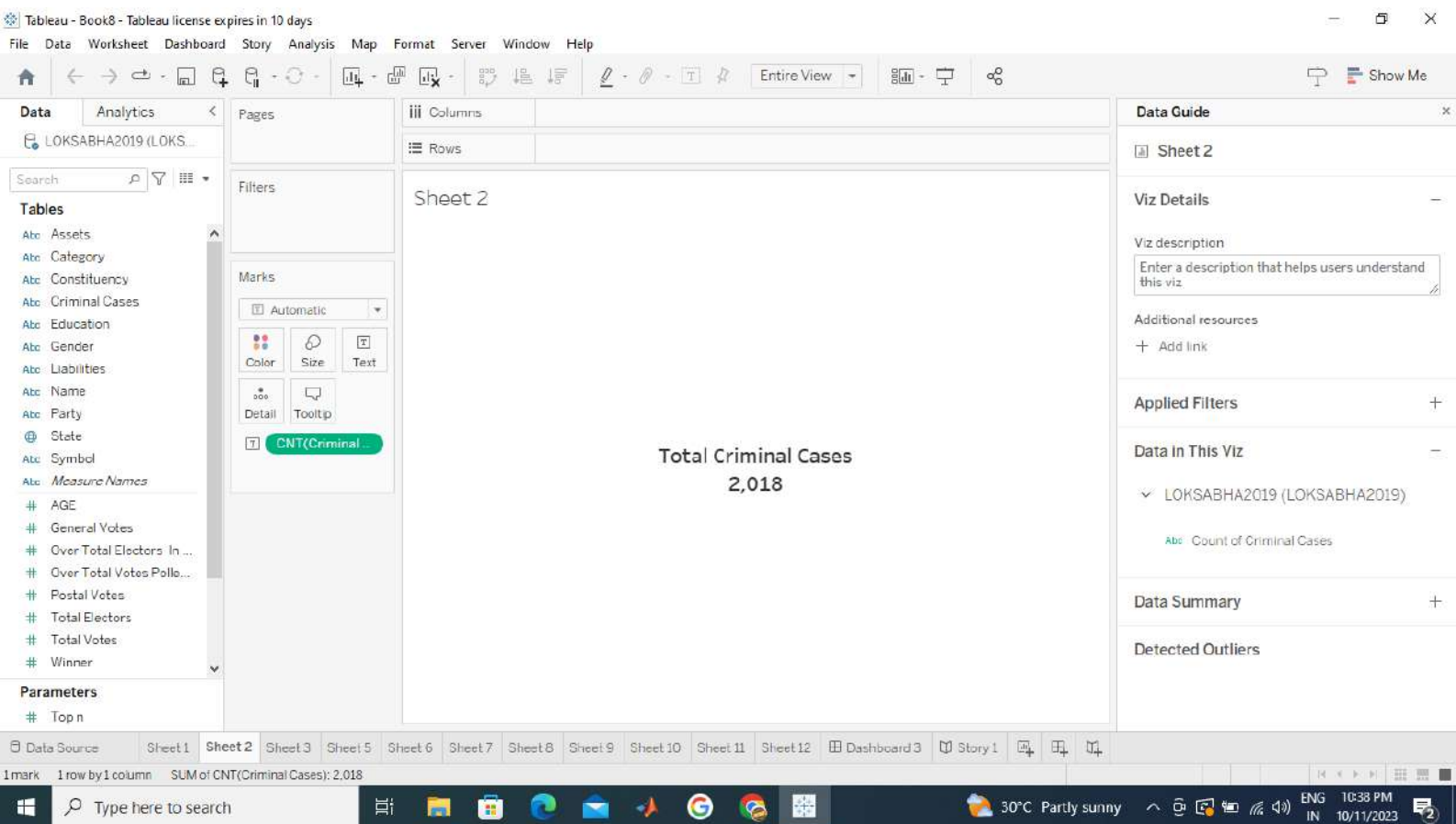
Sheet1 Sheet2 Sheet3 Sheet5 Sheet6 Sheet7 Sheet8 Sheet9 Sheet10 Sheet11 Sheet12 Dashboard 3 Story 1

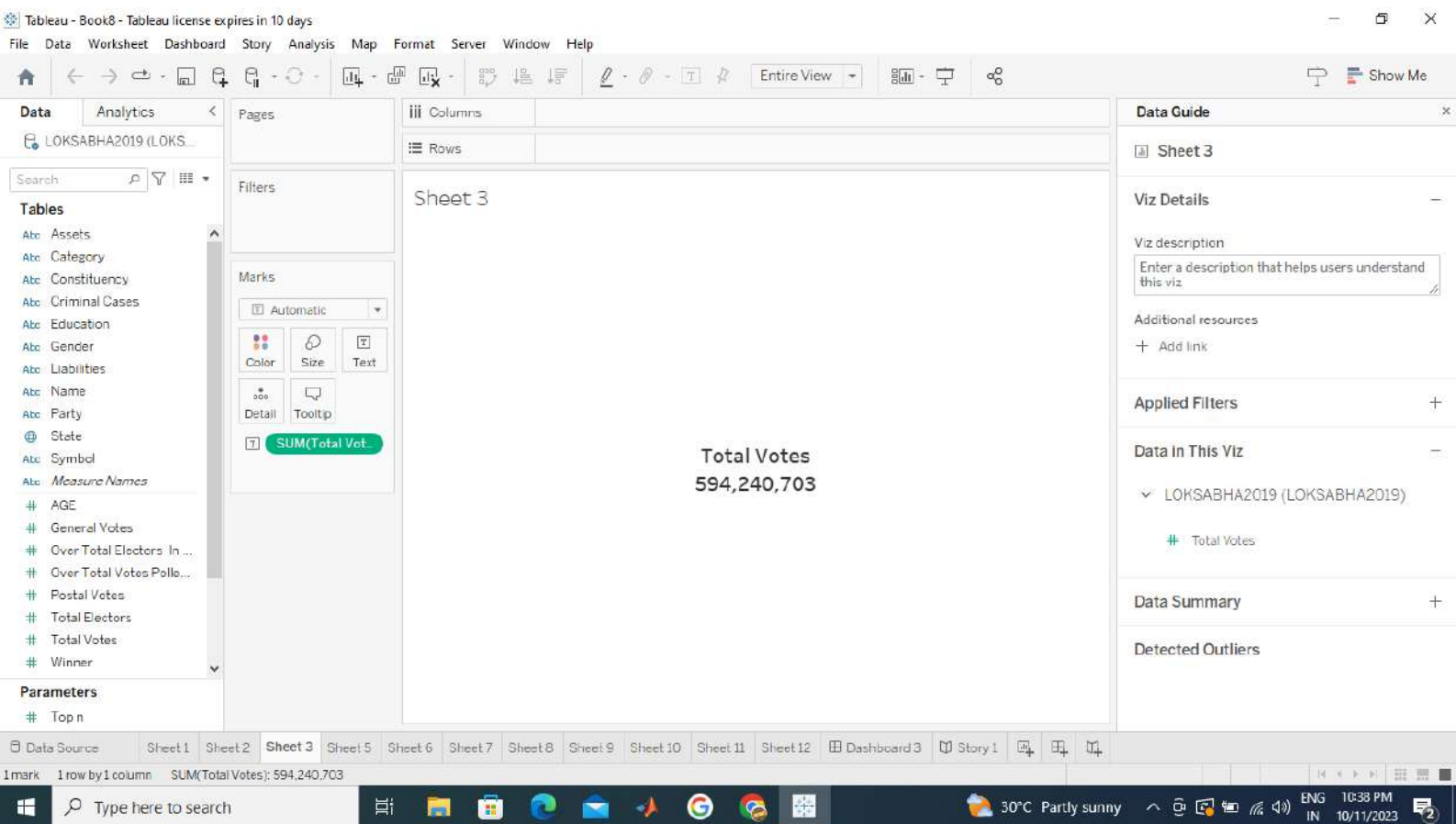
1 mark 1 row by 1 column SUM(Winner): 539

Type here to search

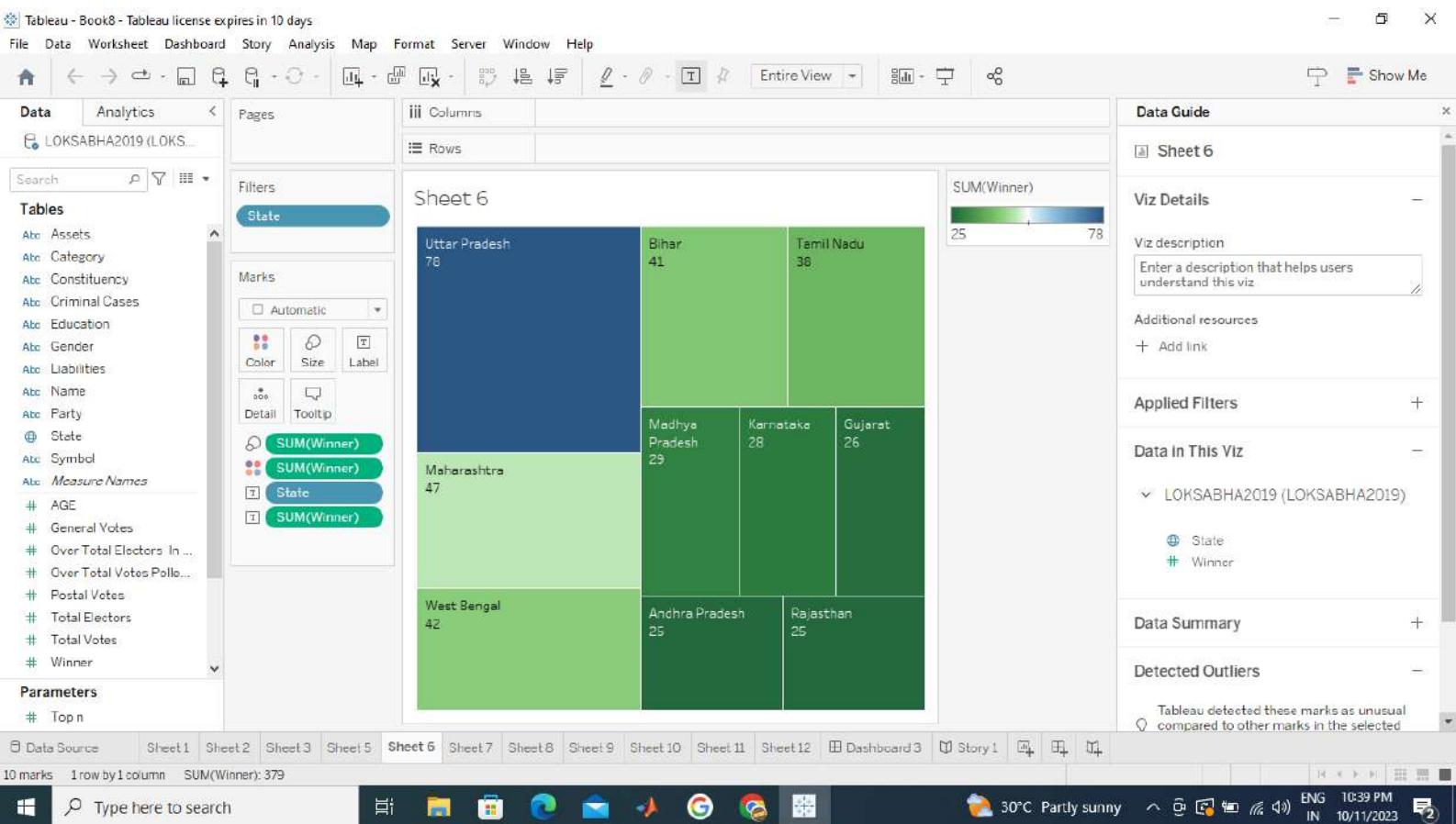
30°C Partly sunny

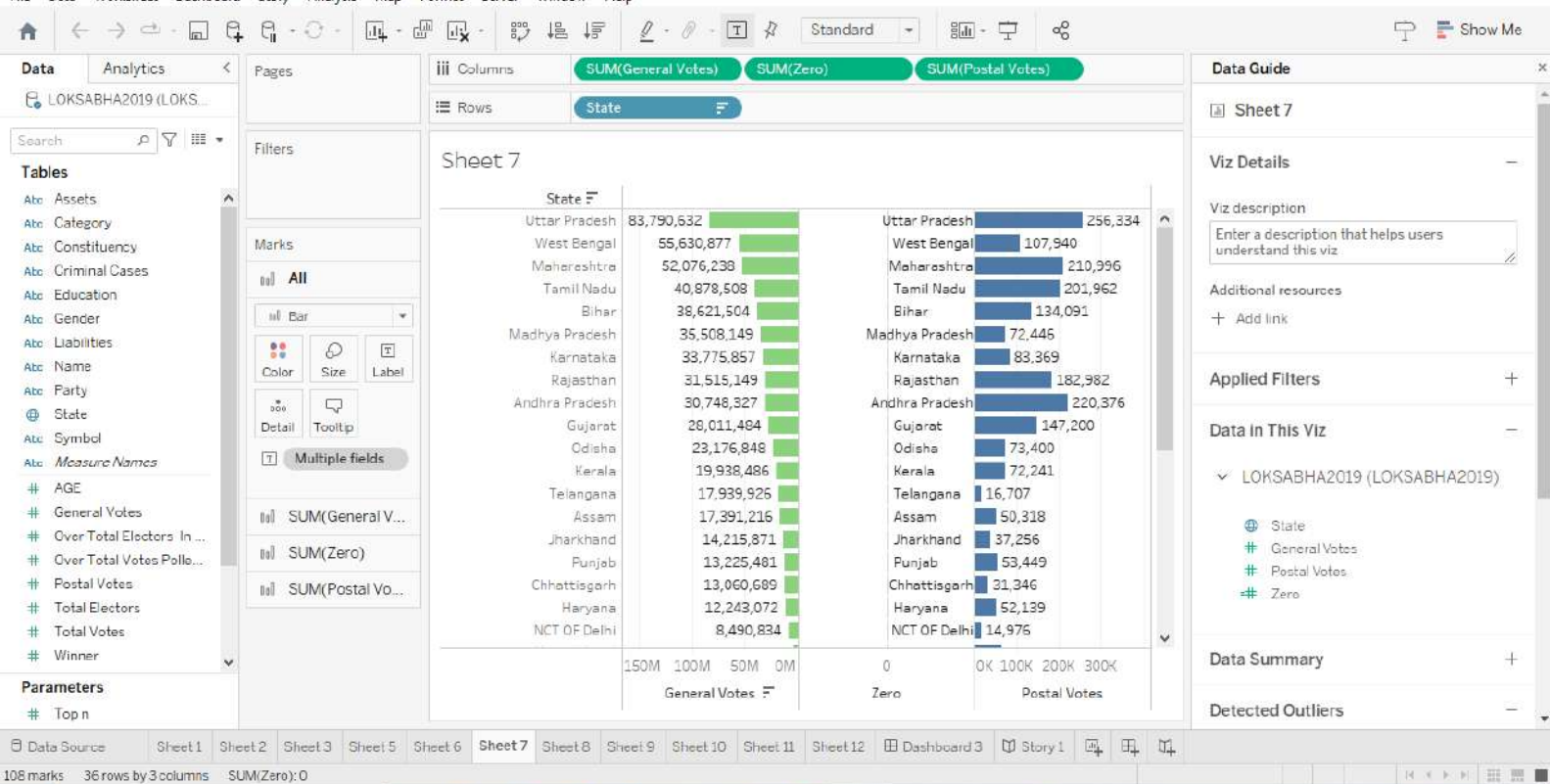
ENG IN 10:38 PM 10/11/2023





48 marks 1 row by 24 columns SUM(General Votes): 591,998,725





108 marks 36 rows by 3 columns SUM(Zero):0

Type here to search



30°C Partly sunny

ENG 10:39 PM 10/11/2023





**Data** Analytics

LOKSABHA2019 (LOKSABHA2019)

Search

**Tables**

- Assets
- Category
- Constituency
- Criminal Cases
- Education
- Gender
- Liabilities
- Name
- Party
- State
- Symbol
- Measure Names

**Parameters**

- Top n

**Filters**

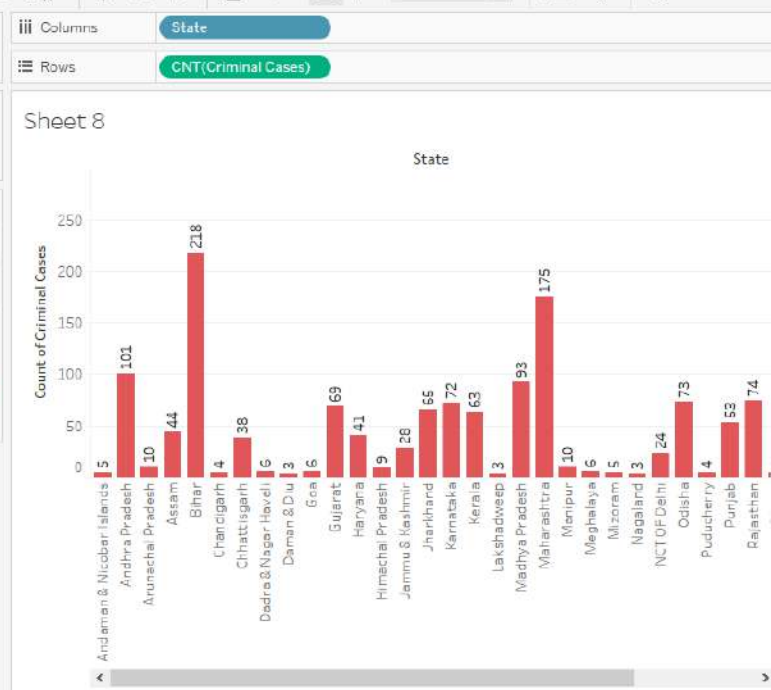
**Marks**

Automatic

Color Size Label

Detail Tooltip

CNT(Criminal Cases)



**Data Guide**

Sheet 8

**Viz Details**

Viz description

Enter a description that helps users understand this viz

Additional resources

+ Add link

**Applied Filters**

+ Data in This Viz

LOKSABHA2019 (LOKSABHA2019)

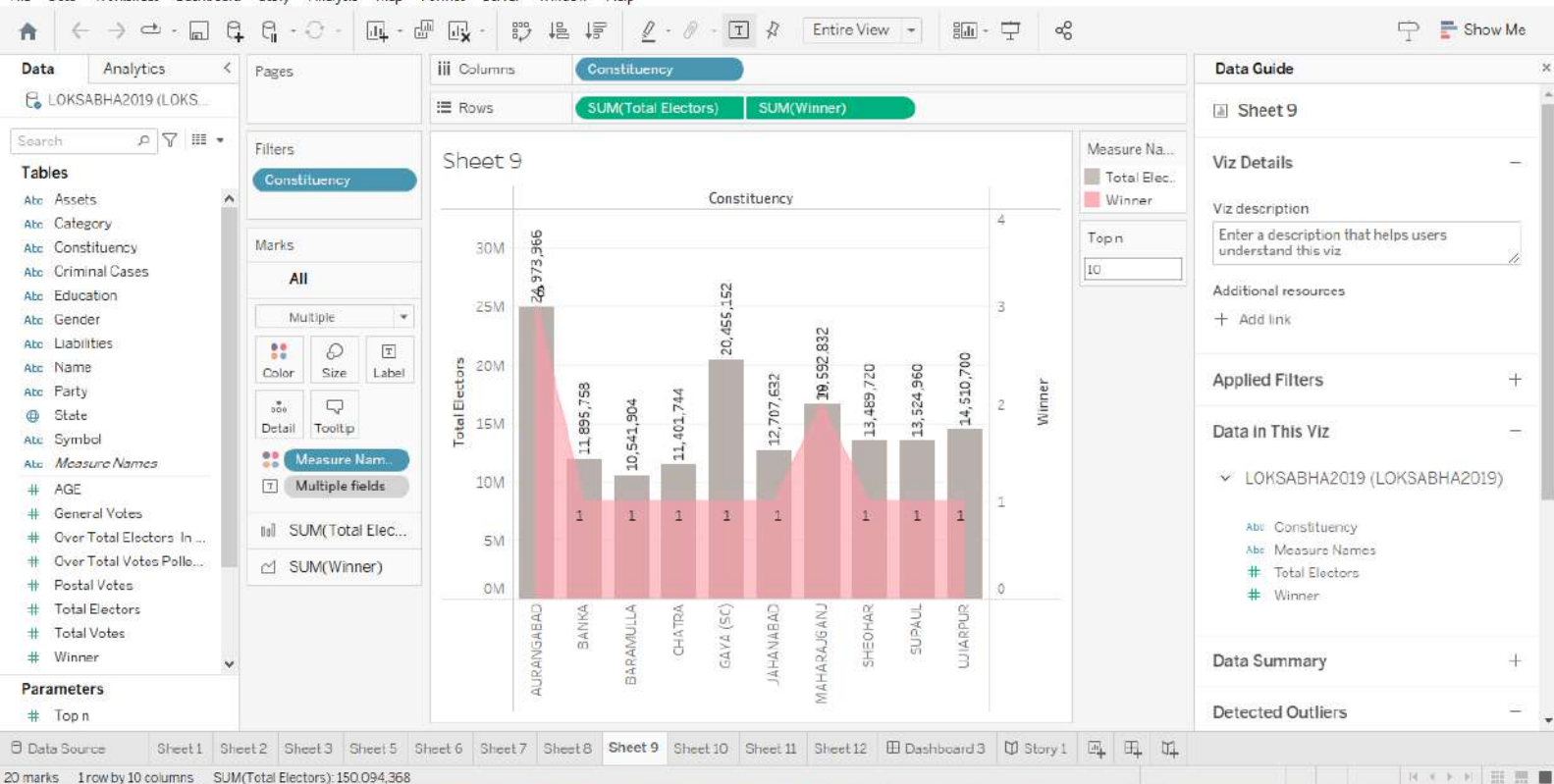
- State
- Count of Criminal Cases

**Data Summary**

+ Detected Outliers

Tableau detected these marks as unusual compared to other marks in the selected





20 marks 1 row by 10 columns SUM(Total Electors): 150,094,368



**Data** Analytics

LOKSABHA2019 (LOKSABHA2019)

Search

**Tables**

- Assets
- Category
- Constituency
- Criminal Cases
- Education
- Gender
- Liabilities
- Name
- Party
- State
- Symbol
- Measure Names
- AGE
- General Votes
- Over Total Electors In ...
- Over Total Votes Polle...
- Postal Votes
- Total Electors
- Total Votes
- Winner

**Parameters**

- Top n

**Filters**

Party

**Marks**

Circle

Color Size Label

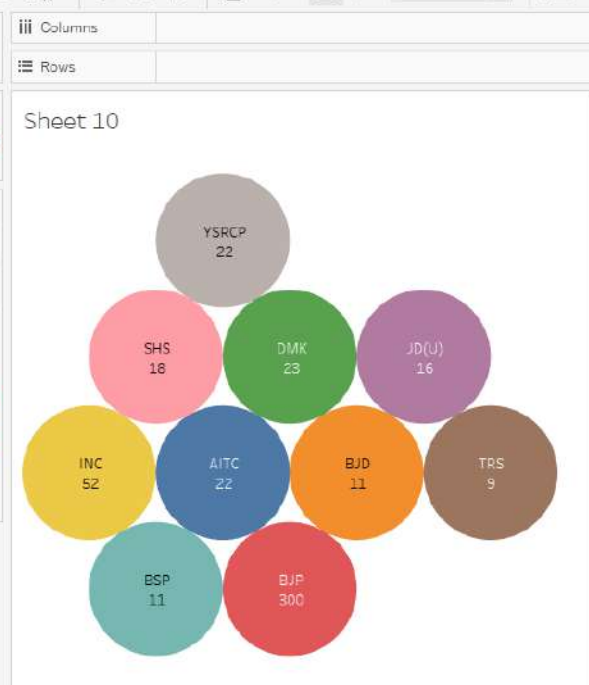
Detail Tooltip

Top n

Party

SUM(Winner)

Party



Top n

10

**Data Guide**

Sheet 10

**Viz Details**

Viz description

Enter a description that helps users understand this viz

Additional resources

+ Add link

**Applied Filters**

+ Party

**Data in This Viz**

> LOKSABHA2019 (LOKSABHA2019)

> Parameters

**Data Summary**

+ SUM(Winner): 484

**Detected Outliers**

-

Tableau detected these marks as unusual compared to other marks in the selected viz.

Tableau interface showing a worksheet named "Sheet 11" with a table of election data. The table has columns for Category, Education, and various vote counts. The interface includes a Data pane on the left, a Marks card, and a Data Guide pane on the right.

**Data** | Analytics | Pages | Columns: Education | Rows: Category

**Search** | Filters | Marks: SUM(Winner)

**Tables**

- Assets
- Category
- Constituency
- Criminal Cases
- Education
- Gender
- Liabilities
- Name
- Party
- State
- Symbol
- Measure Names
- AGE
- General Votes
- Over Total Electors In ...
- Over Total Votes Polle...
- Postal Votes
- Total Electors
- Total Votes
- Winner

**Parameters**

- Top n

**Sheet 11**

Category	Null	5th Pass	8th Pass	10th Pass	12th Pass	Doctore...	Gradua...	e Profe...	Illiterate	Lite
Null	0									
GENERAL		2	8	35	49	17	103	73	1	
SC		1	3	8	10	6	18	12	0	
ST		1	1	2	10	0	11	14	0	

**Data Guide**

**Sheet 11**

**Viz Details**

Viz description

Enter a description that helps users understand this viz

**Additional resources**

+ Add link

**Applied Filters**

**Data in This Viz**

- LOKSABHA2019 (LOKSABHA2019)
- Category
- Education
- Winner

**Data Summary**

**Detected Outliers**

Tableau detected three possible outliers

35 marks 4 rows by 13 columns SUM(Winner): 539

ENG 10:39 PM 10/11/2023

Data Analytics

LOKSABHA2019 (LOKSABHA2019)

Search

### Tables

- Assets
- Category
- Constituency
- Criminal Cases
- Education
- Gender
- Liabilities
- Name
- Party
- State
- Symbol
- Measure Names
- AGE
- General Votes
- Over Total Electors In ...
- Over Total Votes Polle...
- Postal Votes
- Total Electors
- Total Votes
- Winner

### Parameters

- Top n

Pages

Sheet 12

Columns

Rows

SUM(Zero)

SUM(Zero)

Filters

Party

Marks

All

Pie

Color

Size

Label

Detail

Tooltip

Angle

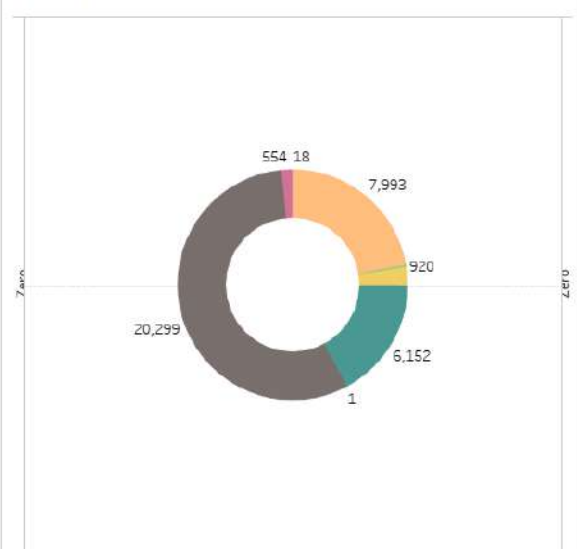
Multiple fields

Multiple fields

SUM(Zero)

SUM(Zero) (2)

Sheet 12



Party

AAM

AAP

ABGP

ABSKP

ADAL

AGP

AHFBK

AHNP

AIADMK

AIFB

### Data Guide

Sheet 12

### Viz Details

Viz description

Enter a description that helps users understand this viz

Additional resources

+ Add link

### Applied Filters

### Data in This Viz

LOKSABHA2019 (LOKSABHA2019)

Party

Postal Votes

Zero

### Data Summary

### Detected Outliers

Data Source Sheet 1 Sheet 2 Sheet 3 Sheet 5 Sheet 6 Sheet 7 Sheet 8 Sheet 9 Sheet 10 Sheet 11 Sheet 12 Dashboard 3 Story 1

11 marks 1 row by 1 column SUM(Zero): 0



## Connections

Add

LOKSABHA2019

Microsoft Excel

## Sheets

☐ Use Data Interpreter

Data Interpreter might be able to clean your Microsoft Excel workbook.

LOKSABHA2019

New Union

New Table Extension

## LOKSABHA2019 (LOKSABHA2019)

Connection

☒ Live☐ Extract

Filters

0 | Add

LOKSABHA2019



Need more data?

Drag tables here to relate them. [Learn more](#)

LOKSABHA2019

20 fields 2263 rows

100

rows



## Name

LOKSABHA2019

## Fields

Type	Field Name	Physical Table	Remote Fiel...
	State	LOKSABHA2019	STATE
Abc	Constituency	LOKSABHA2019	CONSTITUE...
Abc	Name	LOKSABHA2019	NAME
#	Winner	LOKSABHA2019	WINNER
Abc	Party	LOKSABHA2019	PARTY
Abc	Symbol	LOKSABHA2019	SYMBOL

LOKSABHA2019	Abc LOKSABHA2019	Abc LOKSABHA2019	# LOKSABHA2019	Abc LOKSABHA2019
State	Constituency	Name	Winner	Party
Telangana	ADILABAD	SOYAM BAPU RAO	1	BJP
Telangana	ADILABAD	Godam Nagesh	0	TRS
Telangana	ADILABAD	RATHOD RAMESH	0	INC
Telangana	ADILABAD	NOTA	0	NOTA
Uttar Pradesh	AGRA	Satyapal Singh Baghel	1	BJP
Uttar Pradesh	AGRA	Manoj Kumar Soni	0	BSP
Uttar Pradesh	AGRA	Preeta Harit	0	INC
Maharashtra	AHMADNAGAR	Dr. SUJAY RADHAKRISHNA V...	1	BJP
Maharashtra	AHMADNAGAR	SANGRAM ARUNKAKA JAGT...	0	NCP

Data Source

Sheet1

Sheet2

Sheet3

Sheet5

Sheet6

Sheet7

Sheet8

Sheet9

Sheet10

Sheet11

Sheet12

Dashboard3

Story1



Type here to search



30°C Partly sunny

ENG  
IN 10:41 PM  
10/11/2023