

blinkit

India's Last Minute App

Outlet Location Type

All

Item Type

All

Outlet Size, Outlet Type

All

\$1.20M

total sales

4

Avg Rating

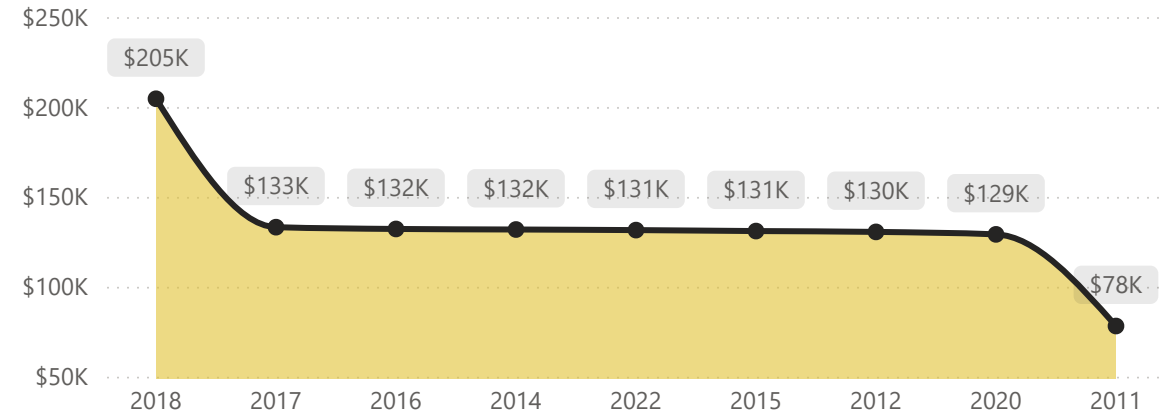
141

Avg Sales

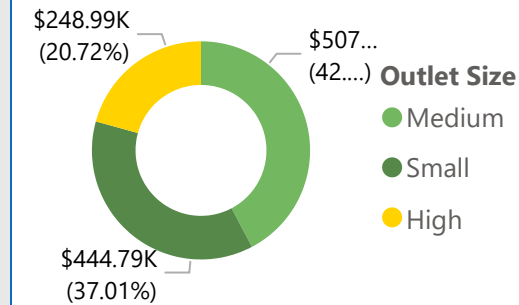
8523

No. of Rows

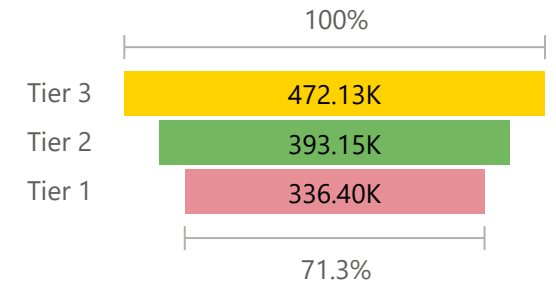
total sales by Outlet Establishment Year



Outlet Size



Sum of Sales by Outlet Location Type



total sales

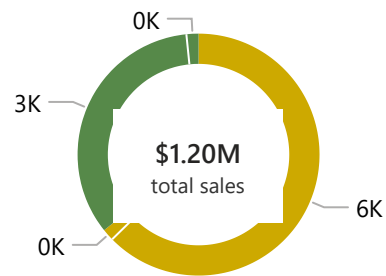
Avg Sales

No. of Ro...

Avg Rating

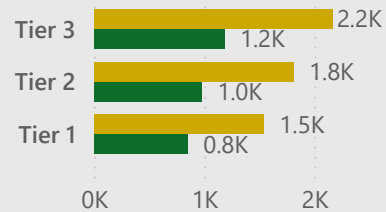
Fat Content

Ite... Low Fat Regular

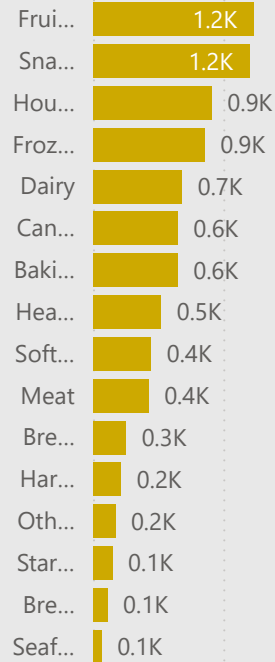


FAT BY OUTLET

Ite... Low Fat Regular



Item Type



Outlet Type

Outlet Type	total sales	No. of Rows	Avg Sales	Avg Rating	Item Visibility
Supermarket Type1	\$787,549.89	5577	141	4	338.65
Grocery Store	\$151,939.15	1083	140	4	113.57
Supermarket Type2	\$131,477.78	928	142	4	56.62
Supermarket Type3	\$130,714.67	935	140	4	54.80
Total	\$1,201,681.49	8523	141	4	563.64