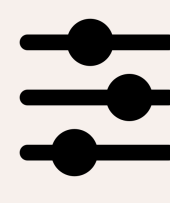




# AtliQ Telecom DashBoard



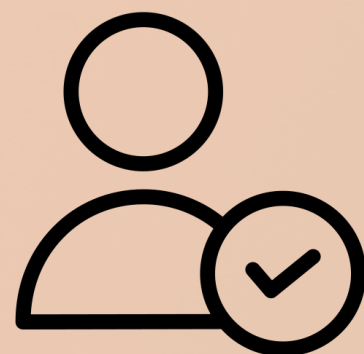
\$31.87bn

Total Revenue



\$200.74

Avg Arpu



161.72M

Active users



12.59M

Unsubscribed

\$265.61M

Avg Revenue

\$15.98bn

Before 5G

\$15.9bn

After 5G

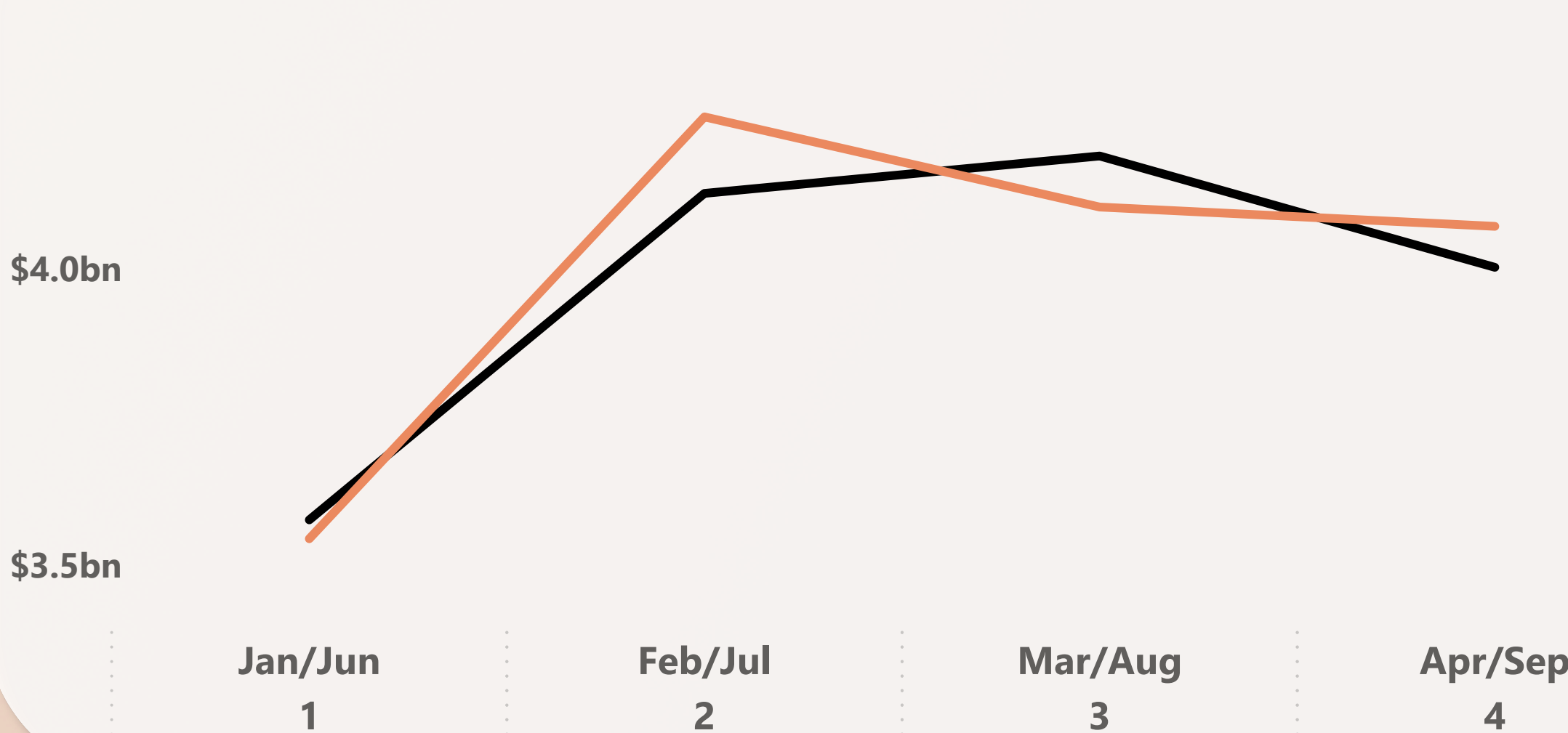
-0.50%

Change %

city_name	Total Revenue	Revenue before 5G	Revenue After 5G	% change
Mumbai	\$4,895.5M	\$2,444M	\$2,451.5M	↑ 0.31%
Delhi	\$3,872M	\$1,963.8M	\$1,908.2M	↓ -2.83%
Kolkata	\$3,843.9M	\$1,925.5M	\$1,918.4M	↓ -0.37%
Bangalore	\$3,386.1M	\$1,686.7M	\$1,699.4M	↑ 0.75%
Chennai	\$2,963.7M	\$1,501.3M	\$1,462.4M	↓ -2.59%
Pune	\$2,597.6M	\$1,296.4M	\$1,301.2M	↑ 0.37%
Hyderabad	\$2,357.3M	\$1,186.3M	\$1,171M	↓ -1.29%
Ahmedabad	\$1,870.7M	\$944.9M	\$925.8M	↓ -2.02%
Jaipur	\$1,408.7M	\$700.9M	\$707.8M	↑ 0.98%
Lucknow	\$1,308.4M	\$648.3M	\$660.1M	↑ 1.82%
Patna	\$982M	\$487.4M	\$494.6M	↑ 1.48%
Coimbatore	\$913.9M	\$456.7M	\$457.2M	↑ 0.11%
Total	\$31,873.6M	\$15,977M	\$15,896.6M	-0.50%

Revenue over Time

● Revenue After 5G ● Revenue before 5G





city\_name

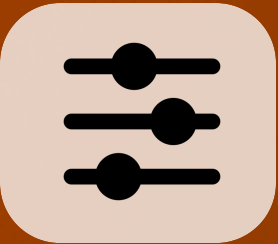
All

bef/aftr\_5g

All

month

All



Rs. 99 Full Talktime Combo Pack

\$1.66bn  
Total Revenue

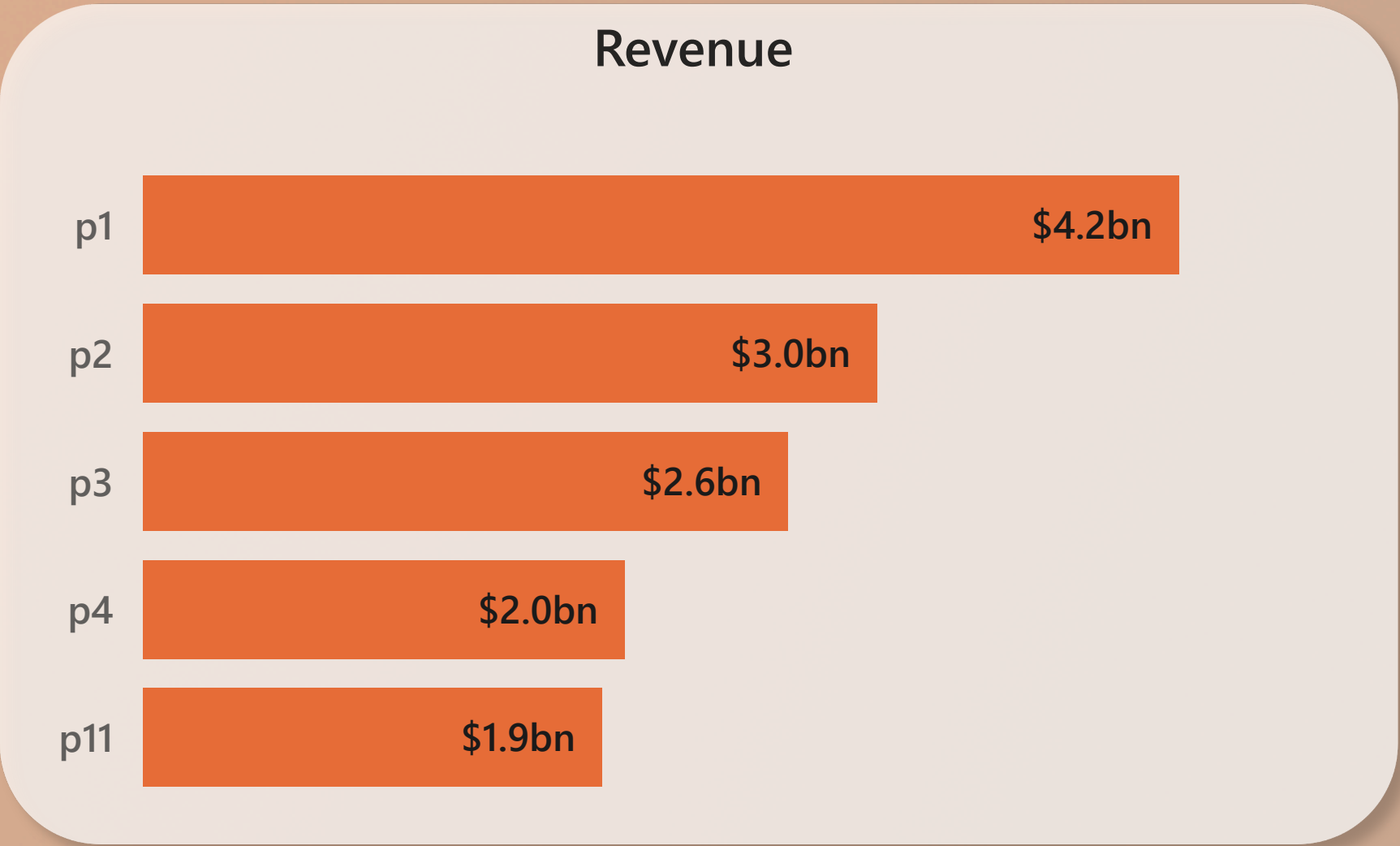
\$1bn  
Before 5G Revenue

\$651.5M  
After 5G Revenue

- p1
- p10
- p11
- p12
- p13
- p2
- p3
- p4
- p5
- p6
- p7
- p8
- p9

plan	January	February	March	April	June	July	August	September
p1	\$396.1M	\$502.8M	\$465.6M	\$448.2M	\$535.8M	\$627.9M	\$620.2M	\$602.7M
p10	\$23.3M	\$36.6M	\$33.6M	\$37.6M				
p11					\$414.3M	\$485.7M	\$477.9M	\$481.6M
p12					\$255.1M	\$299.8M	\$306.4M	\$300M
p13					\$72.1M	\$82.2M	\$81.7M	\$78.5M
p2	\$325.5M	\$409.2M	\$385.6M	\$367.7M	\$339.9M	\$387.9M	\$391.9M	\$367.6M
p3	\$296.4M	\$349M	\$353.2M	\$320.7M	\$304.1M	\$340.7M	\$334.8M	\$316.5M
p4	\$242.9M	\$280.1M	\$274.1M	\$278.3M	\$199.5M	\$236.7M	\$228.9M	\$211.7M
p5	\$215.5M	\$285.3M	\$258.3M	\$245.5M	\$144M	\$172M	\$178.8M	\$156.7M
p6	\$166.9M	\$196.9M	\$198.5M	\$186.8M	\$109.2M	\$134.8M	\$125.5M	\$125.1M
p7	\$122.5M	\$158.2M	\$155.9M	\$145.8M	\$33.2M	\$34.5M	\$44.7M	\$43.2M

Top ☒ Bottom





# Market Share

city\_name

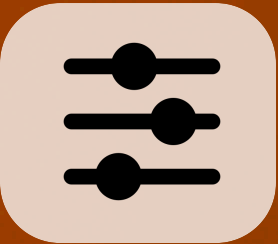
All

bef/aftr\_5g

All

month

All

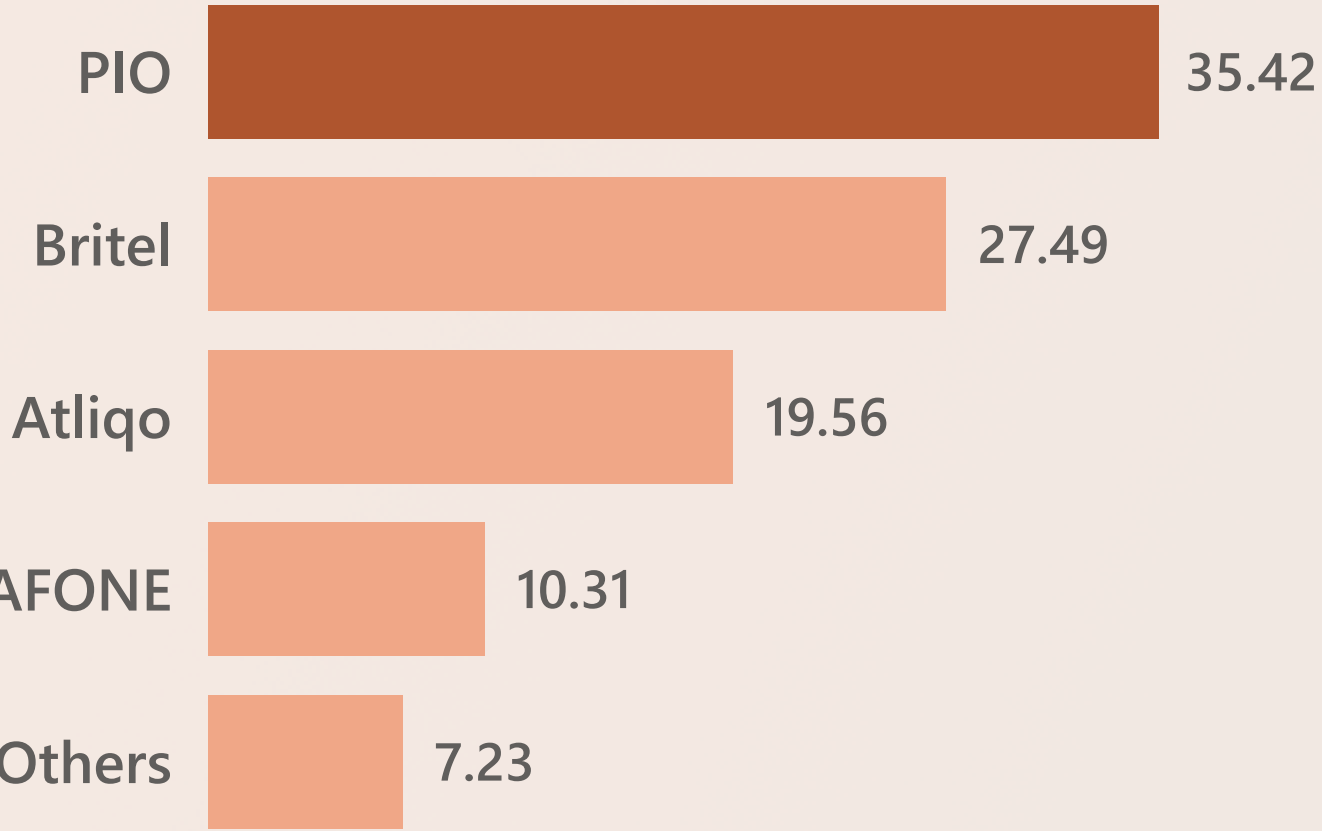
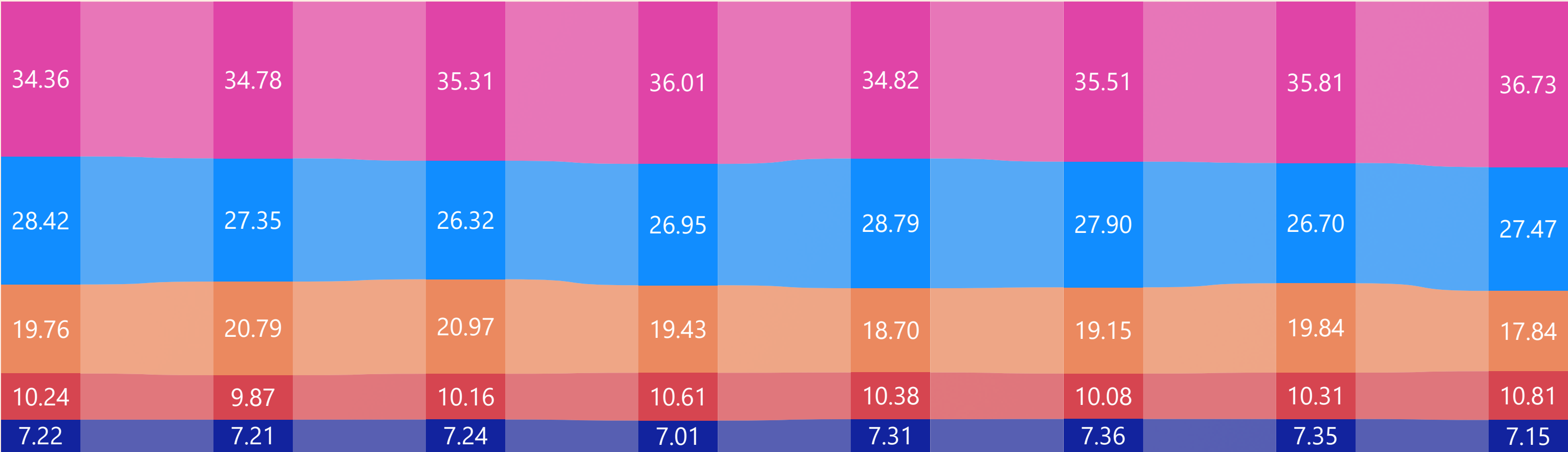


Market share over Months

company Atliqo Britel DADAFONE Others PIO



Avg market share by company



Atliq market share city

