

HR Analysis Dashboard

Actives

13.48K

Male

7.68K

Female

5.80K

Separations

11.76K

Male

6.24K

Female

5.52K

New Hires

17.18K

Male

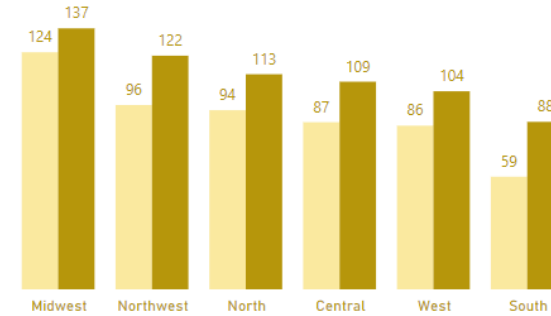
9.02K

Female

8.16K

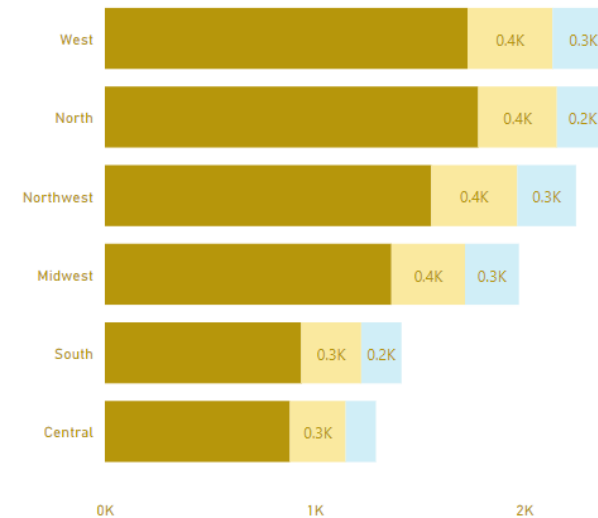
AVG Tenure Months
BY REGION, GENDER

Gender ● Female ● Male



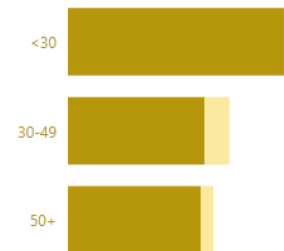
Separations by Region and Age Group

Age Group ● <30 ● 30-49 ● 50+



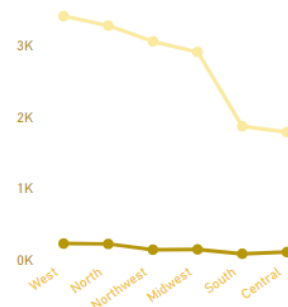
Active Employee by Ag...

Pay Ty... ● Hourly ● Salaried



New Hires
BY REGION, JOB TYPE

Job Type ● Full-Time ● Part-Time



New Hires by Age Group

