

Credit Card Transaction Report

Revenue

55M

Trans Amount

45M

Total Interest

7.8M

Trans count

656K

card_category	Sum of Revenue	Sum of total_trans_amt	Sum of interest_earned
Blue	46139398	36957875	6495888
Silver	5586332	4586746	812081
Gold	2454072	2024078	373784
Platinum	1135608	953314	161629
Total	55315410	44522013	7843382

Q4

Q3

Q2

Q1

F

M

week_start_date

All

Silver

Blue

Gold

Platinum

Med

Low

High

Revenue by Expenditure type

Swipe

35M

Chip

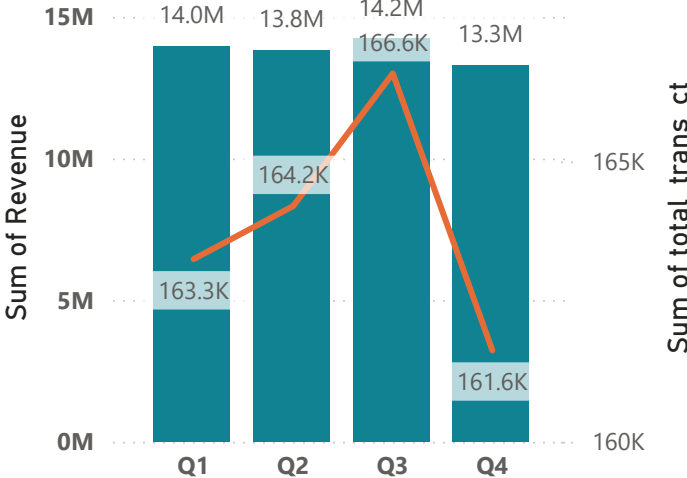
17M

Online

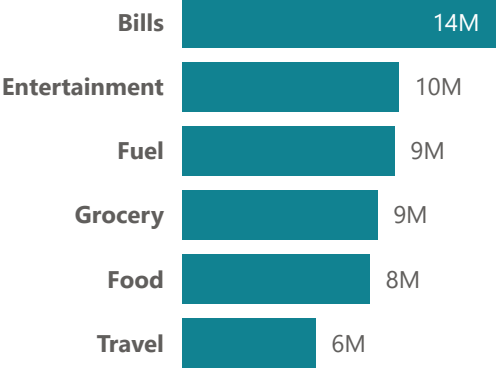
3M

QTR Revenue and total trans count

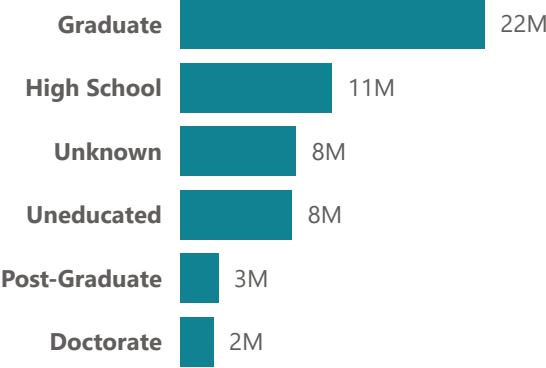
Sum of Revenue Sum of total_trans_ct



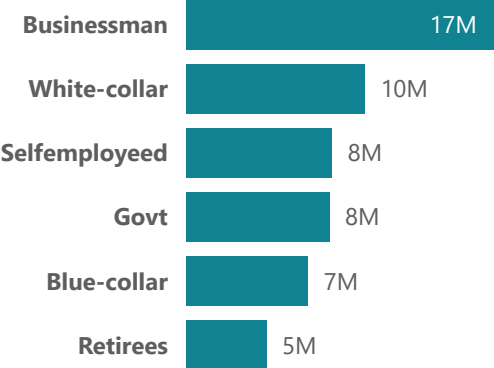
Revenue by Expenditure type



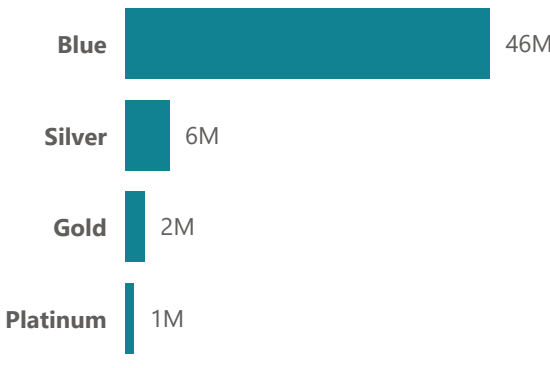
Revenue by education level



Revenue by customer job



Revenue by card category



Credit Card Customer Report

Q4

Q3

Q2

Q1

week_start_date

All

Revenue

55M

Income

576M

Total Interest

7.8M

CSS

3.19

M

30M

F

25M

Silver

Blue

Gold

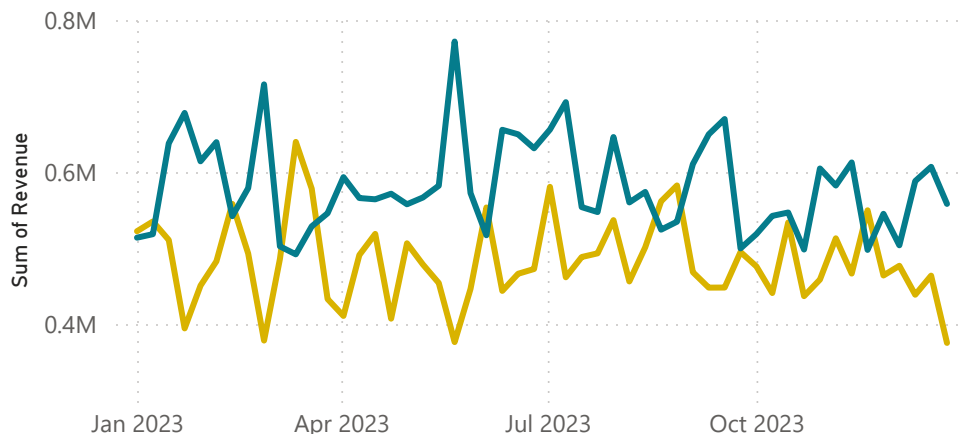
Platinum

Swipe

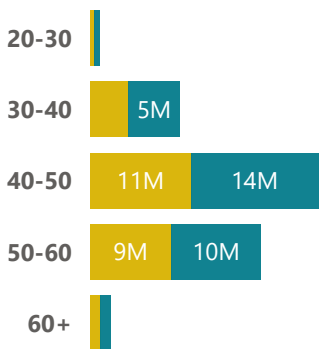
Online

Chip

Revenue by Week

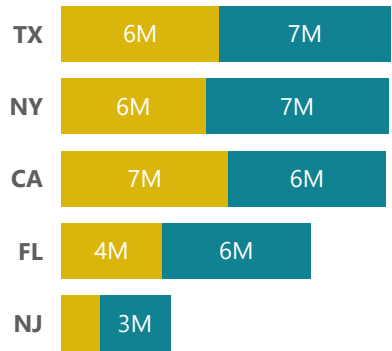


Revenue by Age Group

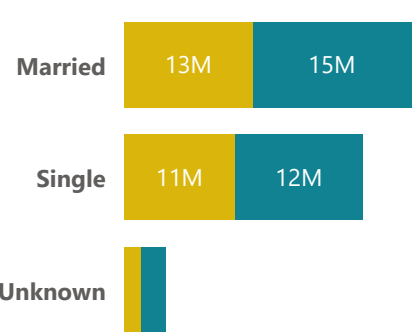


customer_job	Sum of Revenue	Sum of interest_earned	Sum of income
Blue-collar	6904279	952801	72262158
Businessman	17387832	2539390	186959919
Govt	8111701	1160016	88773989
Retirees	4535184	630359	48675030
Selfemployed	8261758	1119742	75313288
White-collar	10114656	1441074	103930055
Total	55315410	7843382	575914439

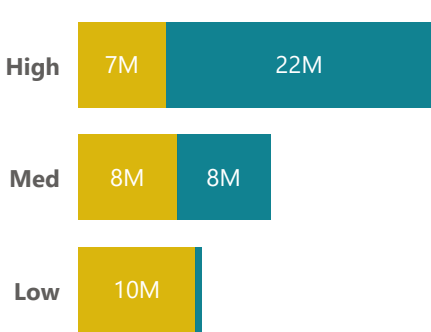
Top 5 states



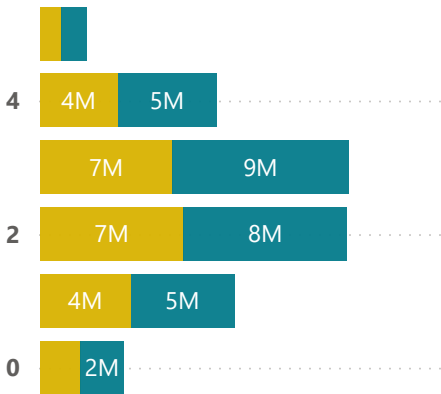
Revenue by marital status



Revenue by Income Group



Revenue by dependent count



Revenue by Education level

