

HR DATA ANALYTICS DASHBOARD

Department

Human Resources

Research & Development

Sales

AttritionCount by Gender

Male

Female

140

79

Total Employees

1470

Attrition Count

1470

Attrition Rate

16.1%

Average Age

36.92

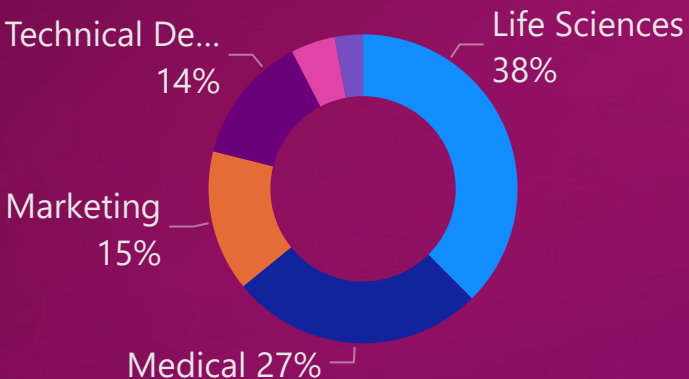
Avg Income

6.50K

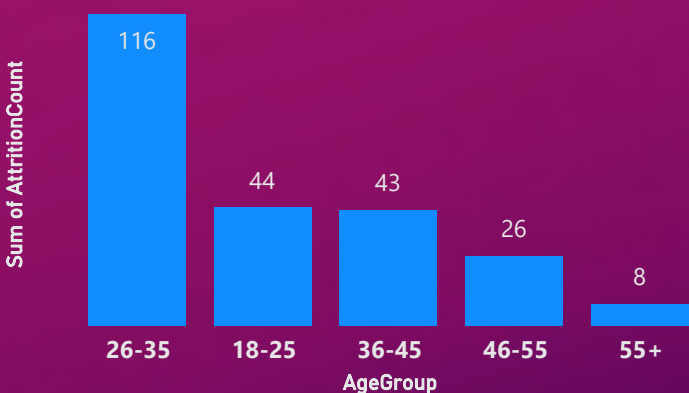
Total Experience

7.01

AttritionCount by EducationField

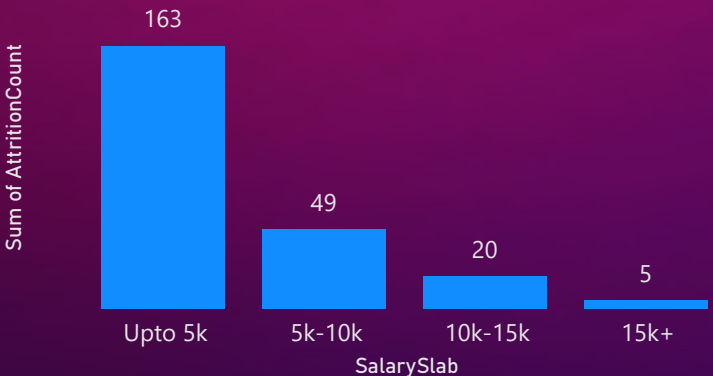


AttritionCount by AgeGroup



JobRole	1	2	3	4	Total
Healthcare Representative	2	2	1	4	9
Human Resources	5	2	3	2	12
Laboratory Technician	20	8	21	13	62
Manager	1	2	1	1	5
Manufacturing Director	2	2	4	2	10
Research Director	0	1	1	0	2
Research Scientist	13	10	15	9	47
Sales Executive	16	9	18	14	57
Sales Representative	7	10	9	7	33
Total	66	46	73	52	237

AttritionCount by SalarySlab



AttritionCount by YearsAtCompany



AttritionCount by JobRole

