

Cucumber Report

22 Oct, 2022 7:01:08 AM

Start : Oct 22, 6:59:20.948 AM

End : Oct 22, 7:01:06.248 AM

Duration : 1 m 45.300 s

Features

Scenarios

Steps

PASSED - 1

FAILED - 0

SKIPPED - 0

PASSED - 8

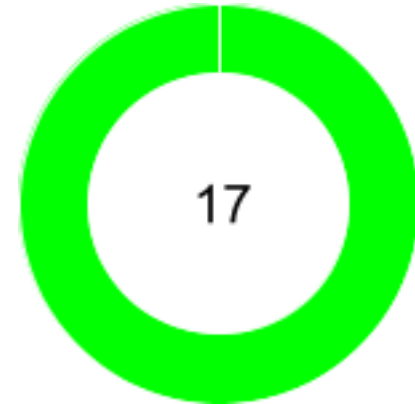
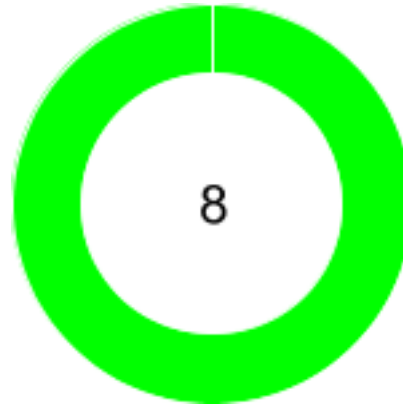
FAILED - 0

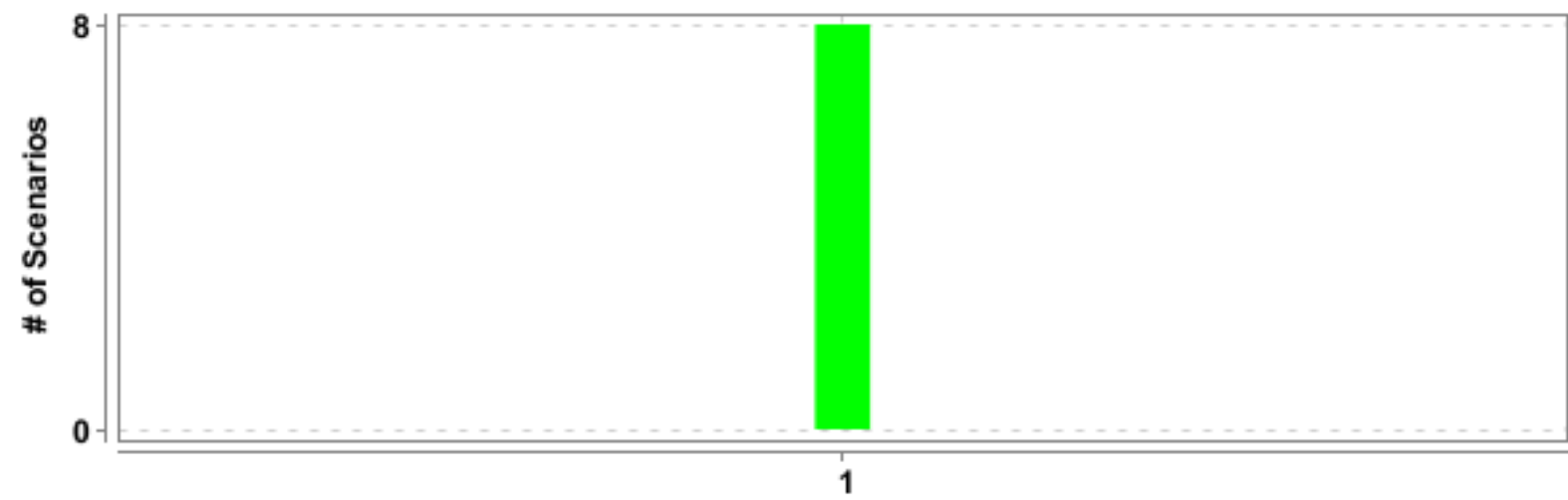
SKIPPED - 0

PASSED - 17

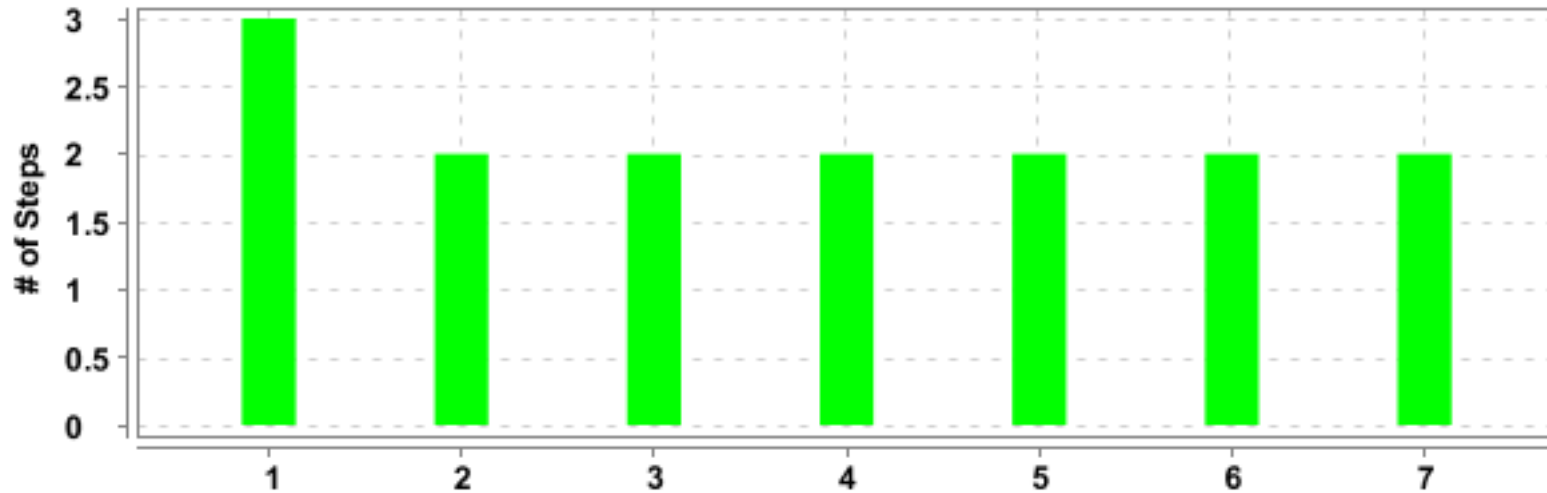
FAILED - 0

SKIPPED - 0

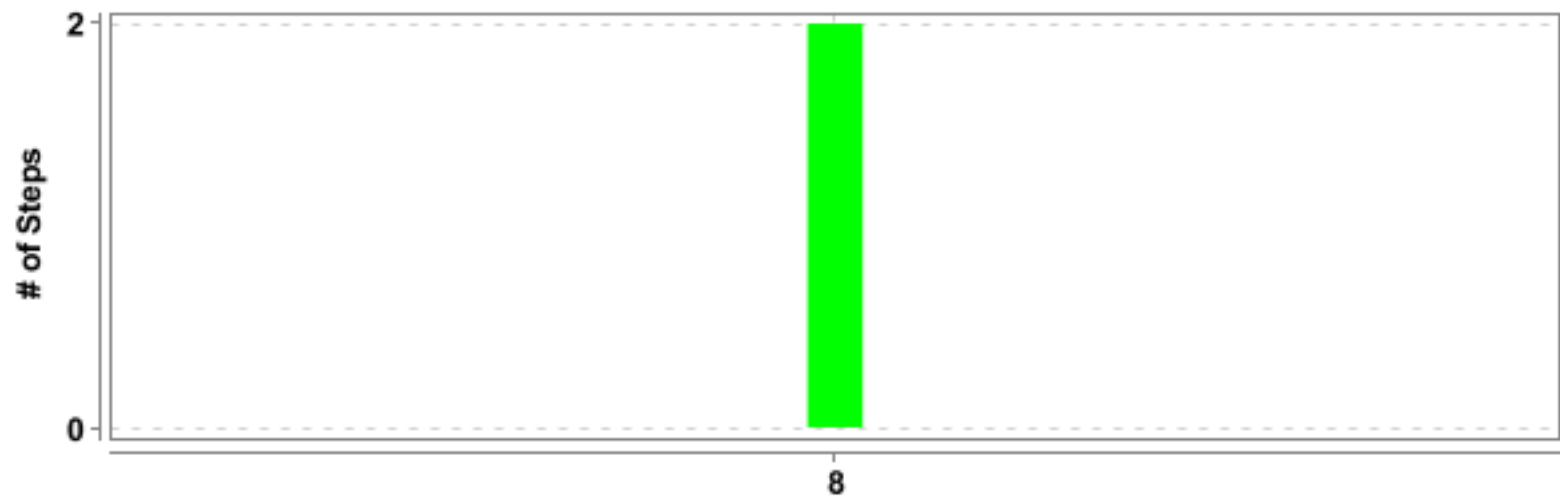




#	Feature Name	T	P	F	S	Duration
1	<u>To check the compose functionality in Gmail</u>	8	8	0	0	1 m 45.300 s





#	Feature Name	Scenario Name	T	P	F	S	Duration
1	<u>To check the compose functionality in Gmail</u>	<u>To validate compose button click</u>	3	3	0	0	35.917 s
2	<u>To check the compose functionality in Gmail</u>	<u>To validate TO section in new message box</u>	2	2	0	0	0.307 s
3	<u>To check the compose functionality in Gmail</u>	<u>To validate the auto-suggestion list of previously entered email IDs is displaying or not</u>	2	2	0	0	46.802 s
4	<u>To check the compose functionality in Gmail</u>	<u>To validate user is able to add multiple receiver email IDs</u>	2	2	0	0	1.030 s
5	<u>To check the compose functionality in Gmail</u>	<u>To validate user can enter the subject line in the subject text box</u>	2	2	0	0	7.354 s
6	<u>To check the compose functionality in Gmail</u>	<u>To validate user can type in the email body area</u>	2	2	0	0	0.484 s
7	<u>To check the compose functionality in Gmail</u>	<u>To validate user can click and perform Formatting options</u>	2	2	0	0	0.103 s

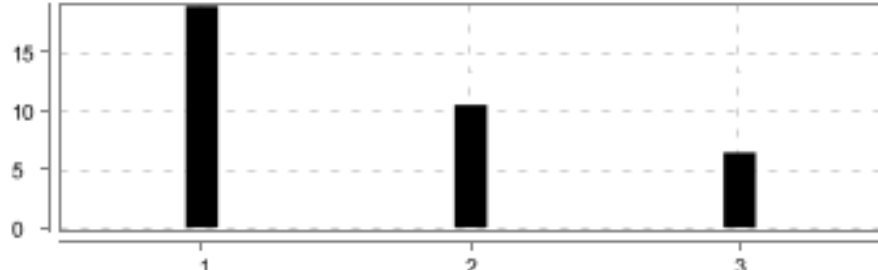



#	Feature Name	Scenario Name	T	P	F	S	Duration
8	<u>To check the compose functionality in Gmail</u>	<u>To check Check after hitting the send button the email should be delivered or not</u>	2	2	0	0	13.222 s

(F)- To check the compose functionality in Gmail



PASSED	DURATION - 1 m 45.300 s	Scenarios		Steps	
/ 6:59:20.948 AM // 7:01:06.248 AM /		Total - 8		Total - 17	
		Pass - 8		Pass - 17	
		Fail - 0		Fail - 0	
		Skip - 0		Skip - 0	

(S)- To validate compose button click

<div>PASSED</div> <div>DURATION - 35.917 s</div>			<div>Steps</div> <div>Total - 3</div> <div>Pass - 3</div> <div>Fail - 0</div> <div>Skip - 0</div>	
/ 6:59:20.957 AM // 6:59:56.874 AM /				
To check the compose functionality in Gmail				
@smoke				

#	Step / Hook Details	Status	Duration
1	Given User launch the browser and login to Gmail Account	PASSED	18.925 s
2	When User should click the Compose email button	PASSED	10.485 s
3	Then New pop-up should be displayed with the headers as a new message	PASSED	6.410 s



(S)- To validate TO section in new message box

<div>PASSED</div> <div>DURATION - 0.307 s</div>		<div>Steps</div> <div>Total - 2</div> <div>Pass - 2</div> <div>Fail - 0</div> <div>Skip - 0</div>	
<div>/ 6:59:56.893 AM // 6:59:57.200 AM /</div>			
<div>To check the compose functionality in Gmail</div>			
<div>@smoke</div>			

#	Step / Hook Details	Status	Duration
1	When User should enter the receiver email ID	PASSED	0.110 s

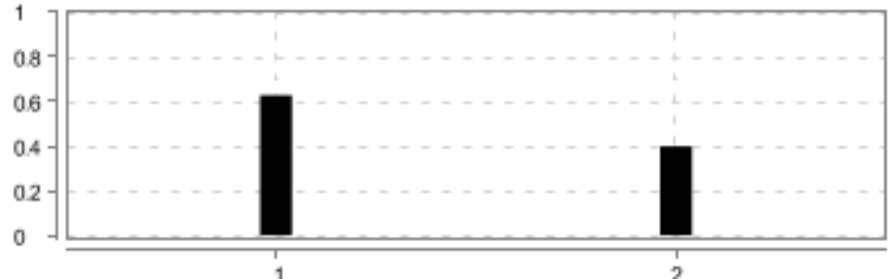

#	Step / Hook Details	Status	Duration
2	Then Email ID is should passed in the to section	PASSED	0.195 s

(S)- To validate the auto-suggestion list of previously entered email IDs is displaying or not

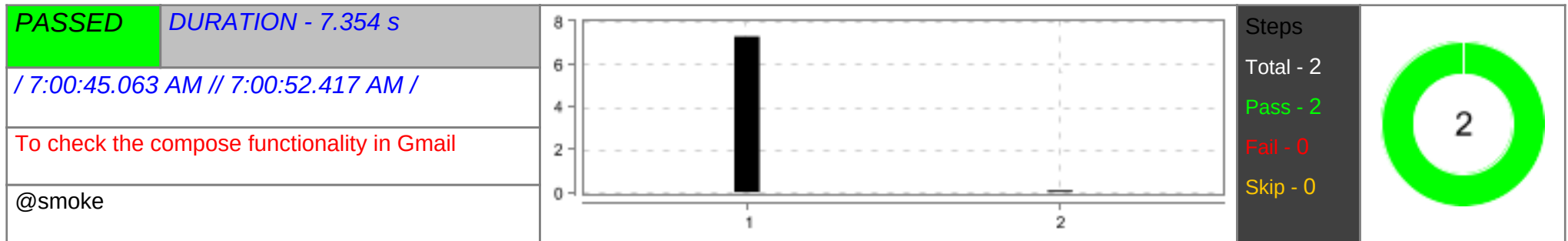
PASSED		DURATION - 46.802 s			Steps Total - 2 Pass - 2 Fail - 0 Skip - 0			
/ 6:59:57.213 AM // 7:00:44.015 AM /								
To check the compose functionality in Gmail								
@smoke								

#	Step / Hook Details	Status	Duration
1	When User should enter the receiver email ID in the TO section	PASSED	16.363 s
2	Then Auto Suggestion of the email ID should pop-up	PASSED	30.436 s

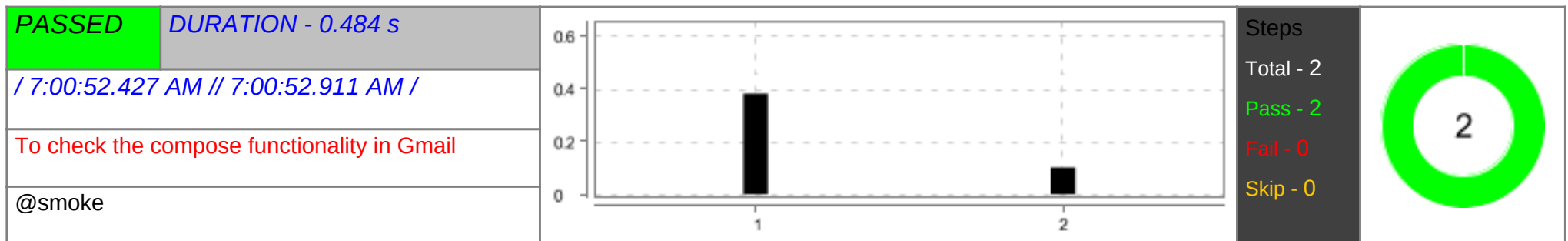
(S)- To validate user is able to add multiple receiver email IDs

PASSED		DURATION - 1.030 s			Steps Total - 2 Pass - 2 Fail - 0 Skip - 0			
/ 7:00:44.023 AM // 7:00:45.053 AM /								
To check the compose functionality in Gmail								
@smoke								

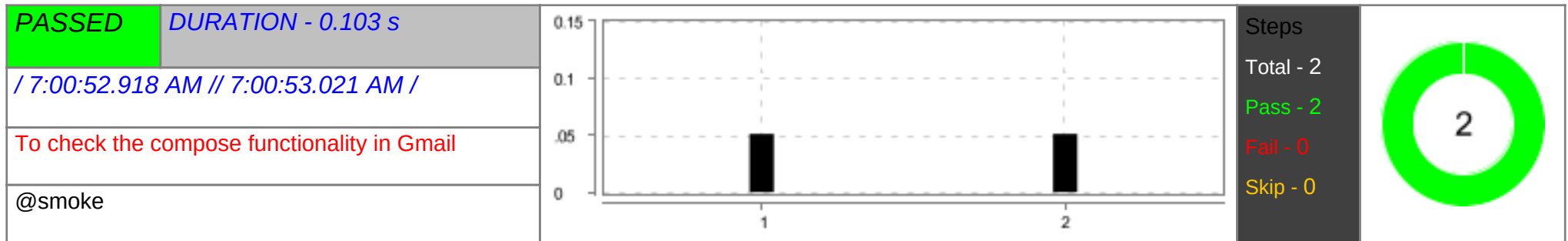
#	Step / Hook Details	Status	Duration
1	When User should enter multiple receiver email IDs in the TO section	PASSED	0.628 s
2	Then Multiple receiver email IDs should be passed	PASSED	0.399 s

(S)- To validate user can enter the subject line in the subject text box

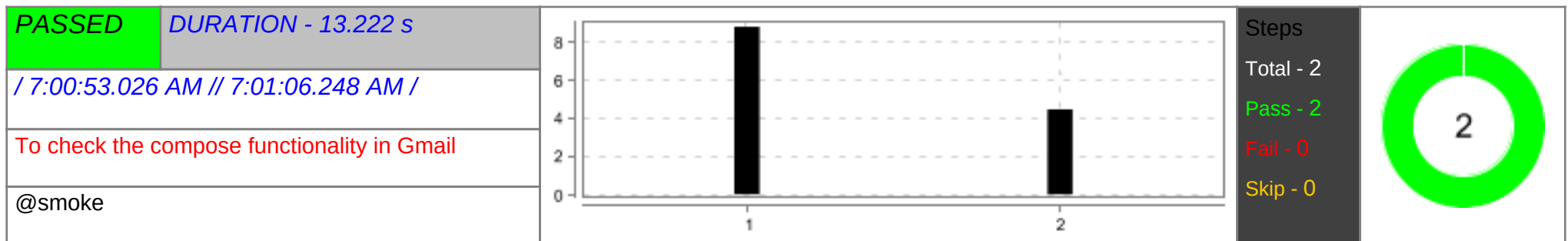
#	Step / Hook Details	Status	Duration
1	When User should enter subject in the Subject section	PASSED	7.274 s
2	Then User typed text should be pass in the subject field	PASSED	0.078 s

(S)- To validate user can type in the email body area

#	Step / Hook Details	Status	Duration
1	When User should type the message in the email body message area	PASSED	0.380 s
2	Then User typed text should be pass in the message body area	PASSED	0.102 s

(S)- To validate user can click and perform Formatting options

#	Step / Hook Details	Status	Duration
1	When User should click the formatting option	PASSED	0.051 s
2	Then Formatting dialog box should be pop-up	PASSED	0.051 s

(S)- To check Check after hitting the send button the email should be delivered or not

#	Step / Hook Details	Status	Duration
1	When User should click send button	PASSED	8.776 s
2	Then Sent message successfully pop-up will be shown	PASSED	4.444 s