



Standard

Show Me

Data

Analytics

Sales Sample Data

Search

Tables

Abc Contactlastname  
Country  
Abc Customername  
Abc Dealsize  
# Month Id  
Orderdate  
Abc Phone  
Postalcode  
Abc Productcode  
Abc Productline  
# Qtr Id  
State  
Abc Status  
Abc Territory  
# Year Id  
Abc Measure Names  
# Msrp  
# Orderlinenumber  
# Ordernumber  
# Priceeach  
# Quantityordered  
# Sales  
Latitude (generated)

Pages

Filters

Marks

Circle

Color

Size

Label

Detail


Tooltip

SUM(Sales)

Productline

Productline

## Revenue by Product line



Productline

Classic Cars  
Motorcycles  
Planes  
Ships  
Trains  
Trucks and Buses  
Vintage Cars

Data Source

Revenue by product line

none

Revenue by status

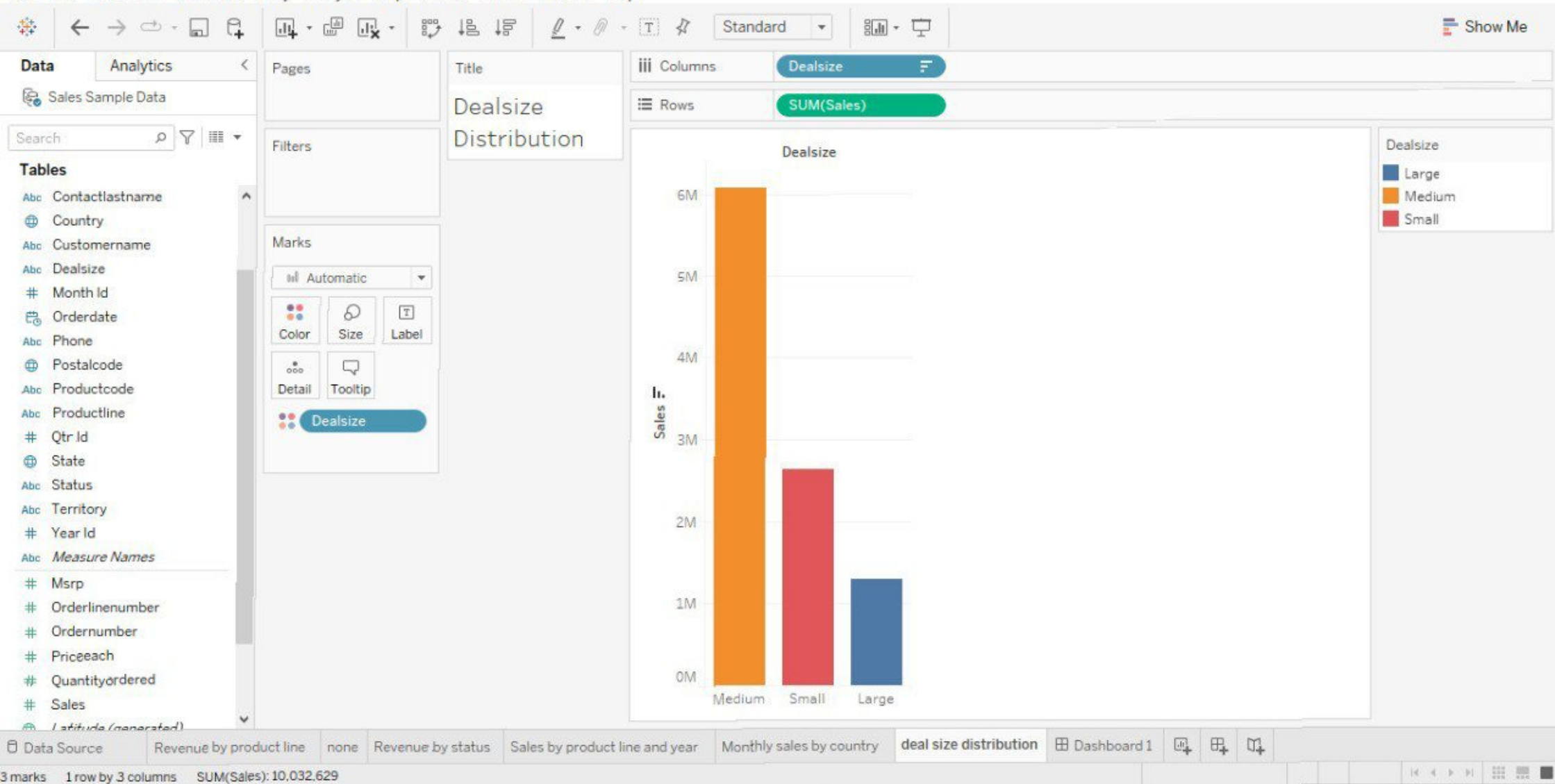
Sales by product line and year

Monthly sales by country

deal size distribution

Dashboard 1

7 marks 1 row by 1 column SUM(Sales): 10,032.629



Abc Contactlastname  
Abc Country  
Abc Customername  
Abc Dealsize  
# Month Id  
Orderdate  
Abc Phone  
Postalcode  
Abc Productcode  
Abc Productline  
# Qtr Id  
State  
Abc Status  
Abc Territory  
# Year Id  
Abc Measure Names  
# Msrp  
# Orderlinenumber  
# Ordernumber  
# Priceeach  
# Quantityordered  
# Sales  
Latitude (generated)

Revenue by status

On Hold  
Cancelled  
Disputed  
In Process  
Resolved  
Shipped

Shipped

Color  
Size  
Label  
Detail  
Tooltip  
SUM(Sales)  
Status  
Status

Data Analytics

Sales Sample Data

Search

## Tables

Contactlastname

Country

Customername

Dealsize

Month Id

Orderdate

Phone

Postalcode

Productcode

Productline

Qtr Id

State

Status

Territory

Year Id

Measure Names

Msrp

Orderlinenumber

Ordernumber

Priceeach

Quantityordered

Sales

Latitude (generated)

Pages

Filters

Marks

Automatic

Color Size Label

Detail Tooltip Path

SUM(Sales)

Productline

Columns

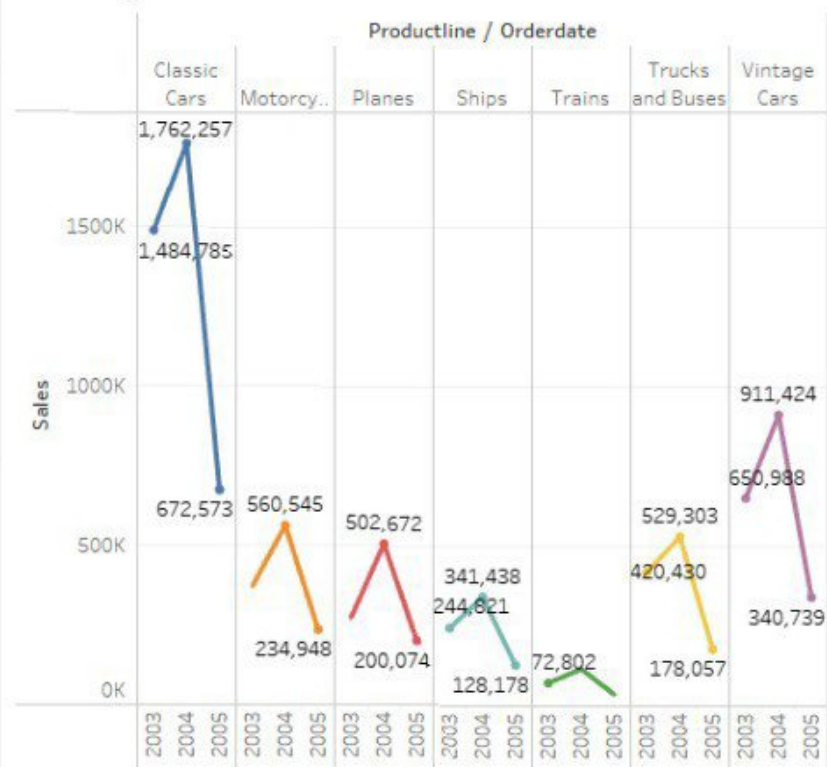
Productline

YEAR(Orderdate)

Rows

SUM(Sales)

## Sales by Product line and Year



Productline

Classic Cars

Motorcycles

Planes

Ships

Trains

Trucks and Buses

Vintage Cars

Data Source

Revenue by product line

none

Revenue by status

Sales by product line and year

Monthly sales by country

deal size distribution

Dashboard 1

21 marks 1 row by 21 columns SUM(Sales): 10,032,629



Data Analytics

Sales Sample Data

Search

## Tables

Contactlastname

Country

Customername

Dealsize

Month Id

Orderdate

Phone

Postalcode

Productcode

Productline

Qtr Id

State

Status

Territory

Year Id

Measure Names

Msrp

Orderlinenumber

Ordernumber

Priceeach

Quantityordered

Sales

Latitude (generated)

Pages

Filters

Marks

Area

Color

Size

Label

Detail

Tooltip

Year Id

SUM(Sales)

Columns

Month Id

Rows

SUM(Sales)

## Monthly sales by country



Year Id

2003

2004

2005

Data Source

Revenue by product line

none

Revenue by status

Sales by product line and year

Monthly sales by country

deal size distribution

Dashboard 1

29 marks 1 row by 12 columns SUM(Sales): 10,032,629



## Dashboard Layout

Default

Phone

Device Preview

## Size

min 700x600 - max 800x7...

## Sheets

- Revenue by ...
- none
- Revenue by ...
- Sales by ...
- Monthly sales...
- deal size ...

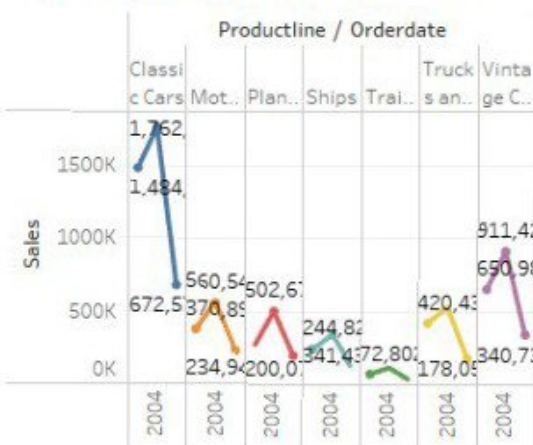
## Objects

- Horizontal Container
- Vertical Container
- Text
- Extension
- Ask Data
- Data Story
- Image
- Blank
- Workflow
- Web Page

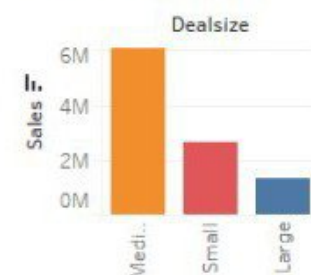
## Revenue by Product line



## Sales by Product line and Year



## Dealsize Distribution



## Revenue by status



## Monthly sales by country








Data Analytics

Sales Sample Data

Search  





## Tables

Abc Addressline1  
Abc Addressline2  
 City  
Abc Contactfirstname  
Abc Contactlastname  
 Country  
Abc Customername  
Abc Dealsize  
# Month Id  
 Orderdate  
Abc Phone  
 Postalcode  
Abc Productcode  
Abc Productline  
# Qtr Id  
.ili. Quantityordered (bin)  
.ili. Sales (bin)  
 State  
Abc Status  
Abc Territory  
# Year Id  
Abc Measure Names  
+ More

Pages

Filters

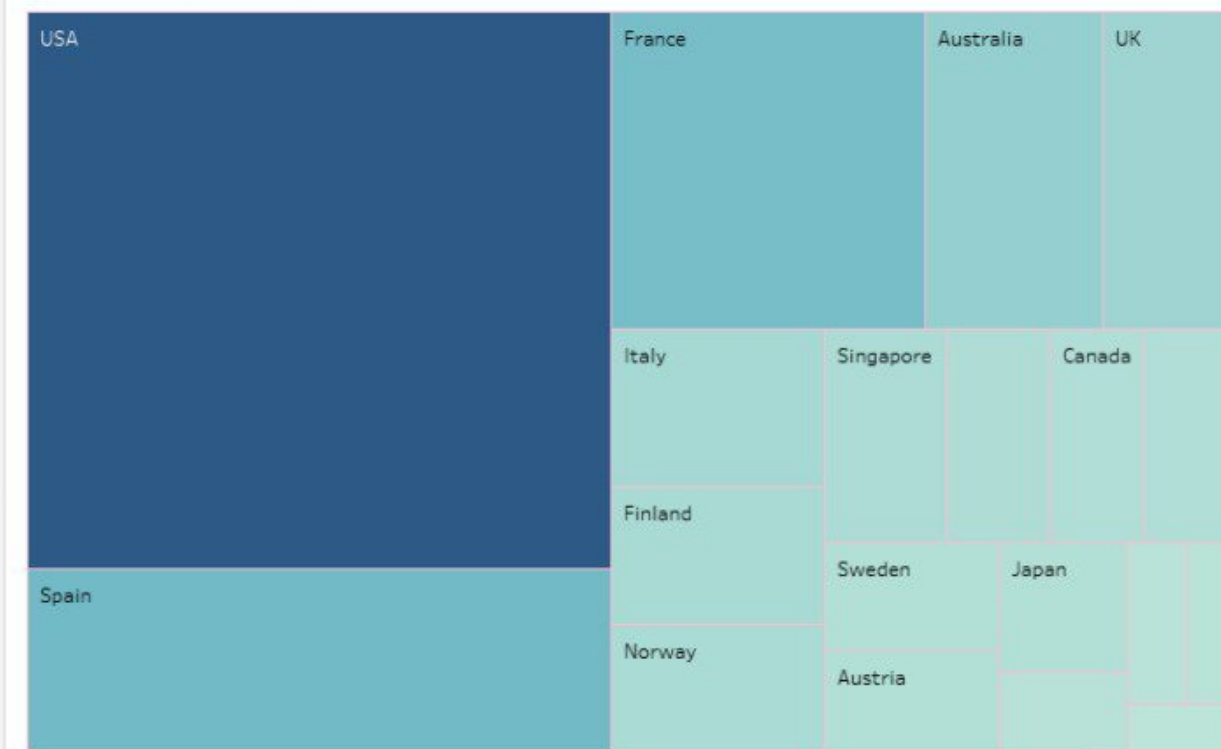
Marks

☐ Automatic Color  Size  Label Detail  Tooltip SUM(Sales) SUM(Sales) Country

Columns

Rows

## Revenue by country

Data Source Revenue by country Quantity Distribution Customers distribution by count... Sales Distribution Dashboard 1 Dashboard 3 Dashboard 2   

19 marks 1 row by 1 column SUM(Sales): 10,032,629



Standard

Show Me

Data

Analytics

Sales Sample Data

Search

Tables

Abc Addressline1  
Abc Addressline2  
City  
Abc Contactfirstname  
Abc Contactlastname  
Country  
Abc Customername  
Abc Dealsize  
# Month Id  
Orderdate  
Abc Phone  
Postalcode  
Abc Productcode  
Abc Productline  
# Qtr Id  
Quantityordered (bin)  
Sales (bin)  
State  
Abc Status  
Territory  
# Year Id  
Measure Names  
Measure Values

Pages

Filters

Marks

Line

Color



Size



Label

Detail



Tooltip



Path

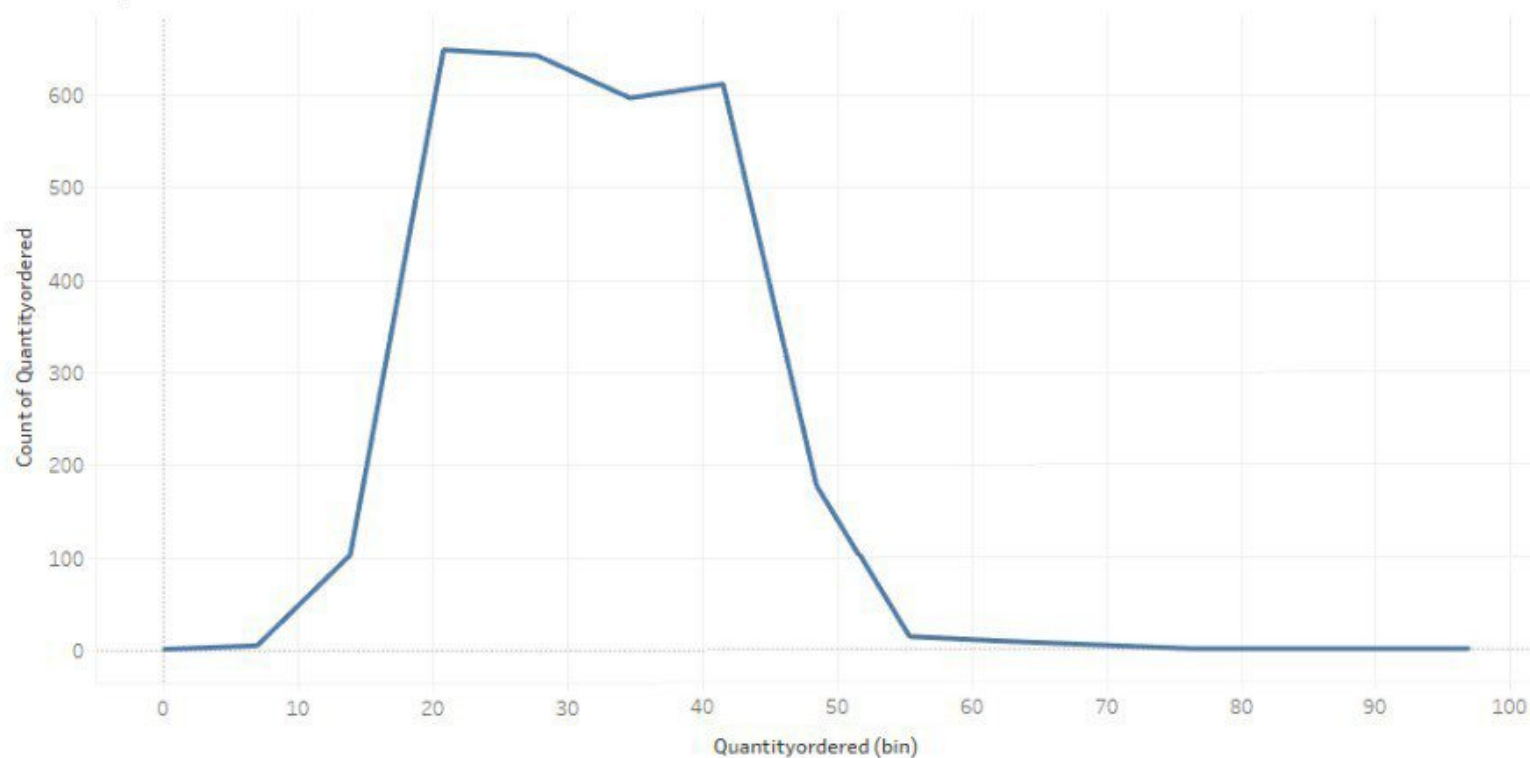
Columns

Quantityordered (bin)

Rows

CNT(Quantityordere..

## Quantity Distribution



Data Source

Revenue by country

Quantity Distribution

Customers distribution by count...

Sales Distribution

Dashboard 1

Dashboard 3

Dashboard 2



14 marks 1 row by 1 column SUM of CNT(Quantityordered): 2,823



Data Analytics

Sales Sample Data

Search   






## Tables

Abc Addressline1  
Abc Addressline2  
City  
Abc Contactfirstname  
Abc Contactlastname  
Country  
Abc Customername  
Abc Dealsize  
Month Id  
Orderdate  
Abc Phone  
Postalcode  
Abc Productcode  
Abc Productline  
Qtr Id  
Quantityordered (bin)  
Sales (bin)  
State  
Abc Status  
Abc Territory  
Year Id  
Measure Names  
Measure Values

Pages

Marks

Automatic

Customername

Filters

Customername

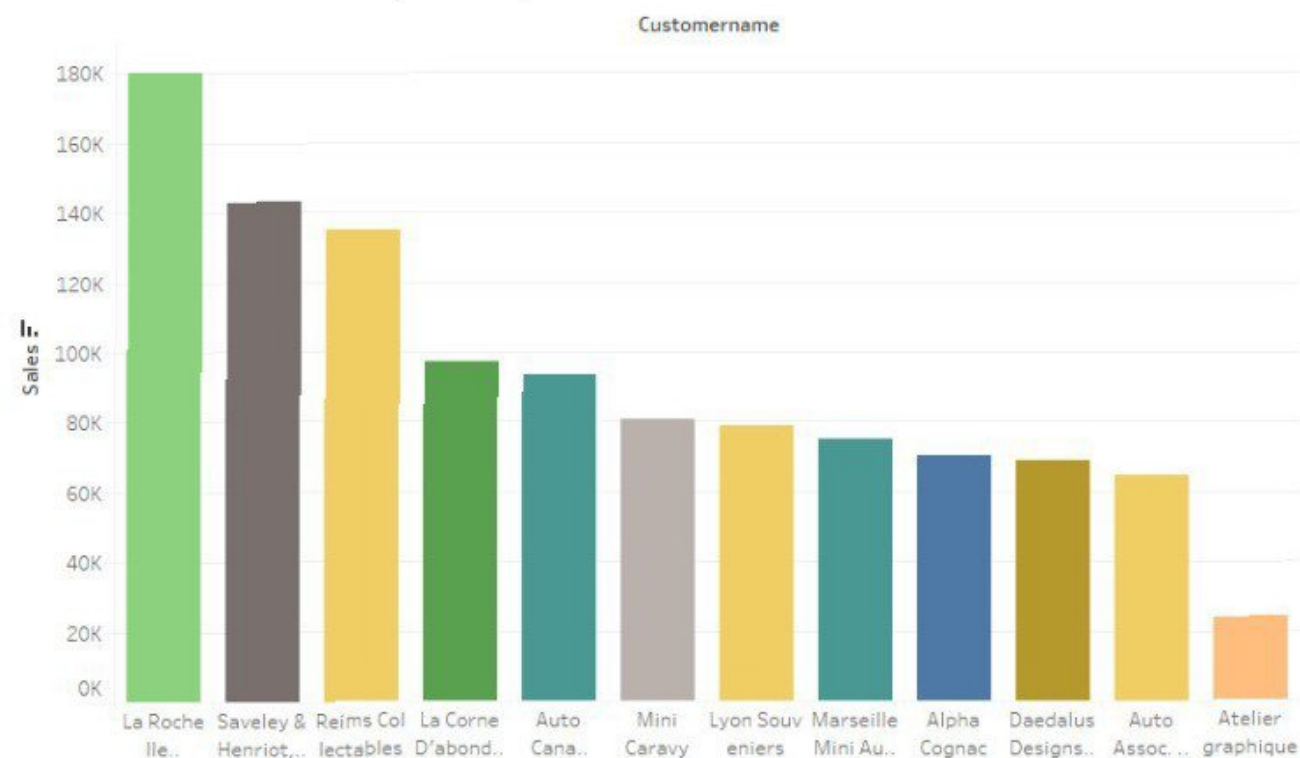
Columns

Customername

Rows

SUM(Sales)

## Customers distribution by country



Customername

☐ Herkk...  
☐ Iberia...  
☐ L'ordi...  
☒ La Cor...  
☒ La Ro...  
☐ Land ...  
☒ Lyon ...  
☒ Mars...  
☐ Marta...  
☐ Men '...  
☐ Micro...  
☐ Mini...

Customername

☒ Alpha ...  
☐ Atelier ...  
☐ Auto A...  
☐ Auto C...  
☐ Daedal...  
☐ La Corn...  
☐ La Roc...  
☐ Lyon S...  
☐ Marsei...  
☐ Mini Ca...  
☐ Reims ...

Data Source

Revenue by country

Quantity Distribution

Customers distribution by cou...

Sales Distribution

Dashboard 1

Dashboard 3

Dashboard 2

12 marks 1 row by 12 columns SUM(Sales): 1.110.917 Highlighting on Customername

Data Analytics

Sales Sample Data

Search  

## Tables

Abc Addressline1  
Abc Addressline2  
City  
Abc Contactfirstname  
Abc Contactlastname  
Country  
Abc Customername  
Abc Dealsize  
Month Id  
Orderdate  
Abc Phone  
Postalcode  
Abc Productcode  
Abc Productline  
Qtr Id  
Quantityordered (bin)  
Sales (bin)  
State  
Abc Status  
Territory  
Year Id  
Measure Names  
Measure Values

Pages

Filters

Marks

Automatic

Color Size Label

Detail Tooltip

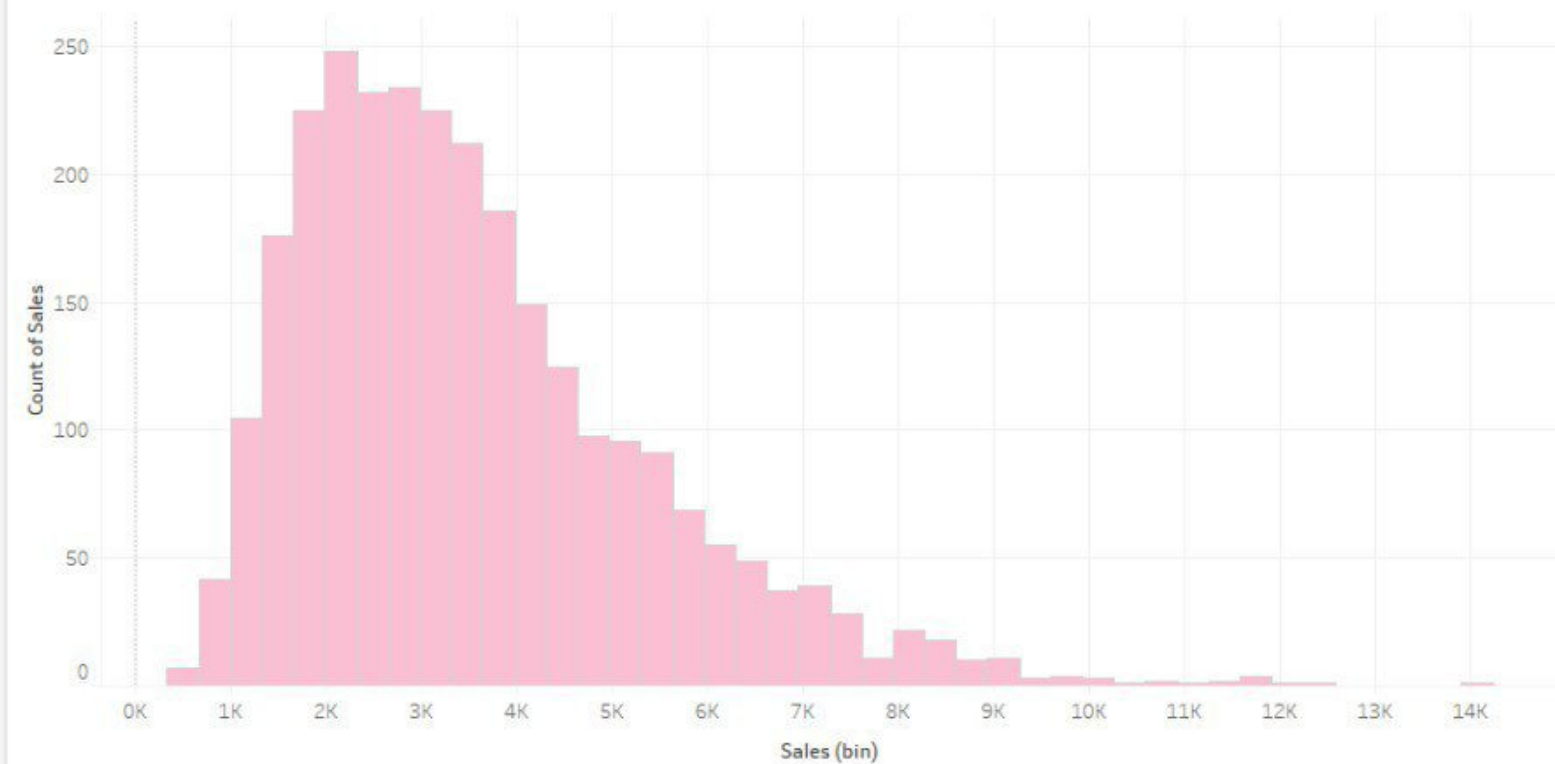

Columns

Sales (bin)

Rows

CNT(Sales)

## Sales Distribution

Data Source Revenue by country Quantity Distribution Customers distribution by count... Sales Distribution Dashboard 1 Dashboard 3 Dashboard 2   

38 marks 1 row by 1 column SUM of CNT(Sales): 2.823

Dashboard Layout

Default

Phone

Device Preview

## Size

min 820x100 - max 1220x660

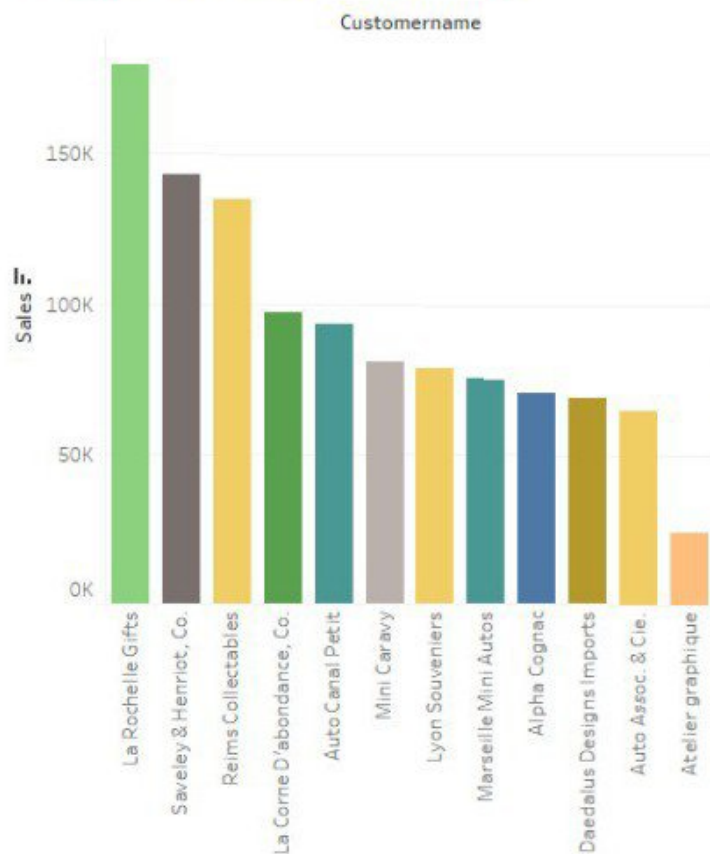
## Sheets

- Revenue by country
- Quantity Distribution
- Customers ...
- Sales Distribution

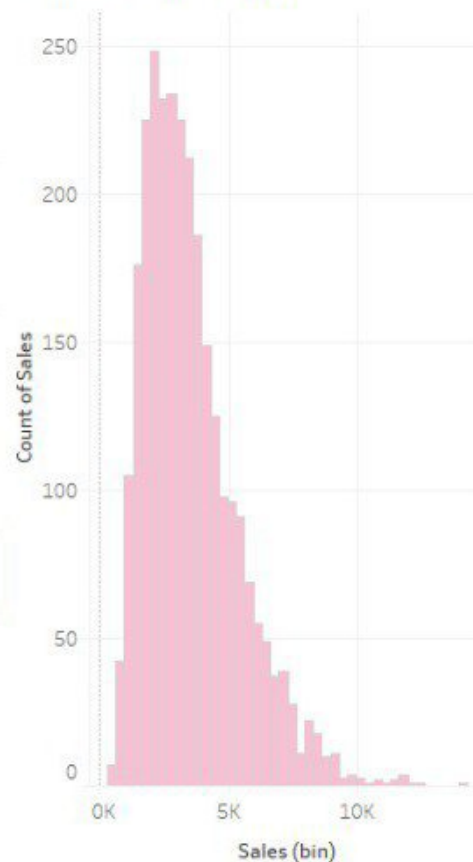
## Objects

- Horizontal Container
- Vertical Container
- Text
- Extension
- Ask Data
- Data Story
- Image
- Blank
- Workflow
- Web Page

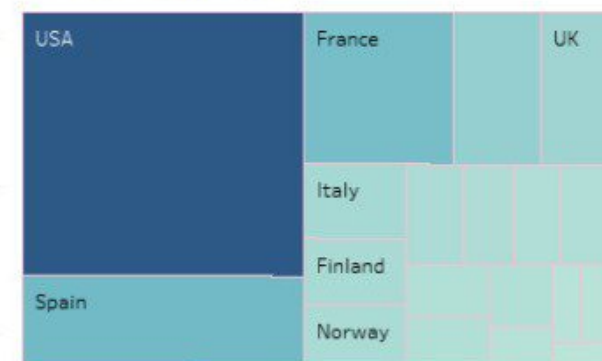
Customers distribution by country



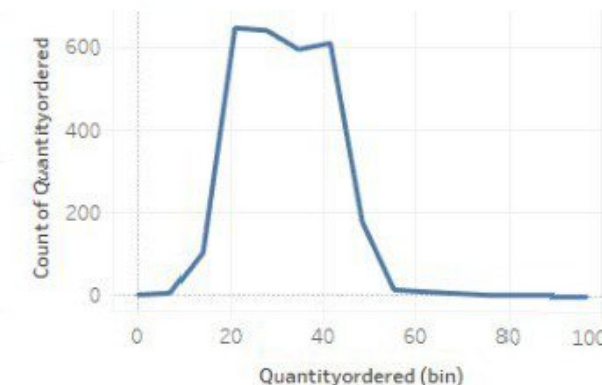
Sales Distribution



Revenue by country



Quantity Distribution



Data Source

Revenue by country

Quantity Distribution

Customers distribution by count...

Sales Distribution

Dashboard 1

Dashboard 3

Dashboard 2

