

Business Snapshot 360°

Sales Order
Report

Today Sales Qty	Previous Sales Qty	Stock	Sales Order Qty	Pending Qty	Sales against Order
0.00	1,919.00	5,043.00	2,062.00	749.00	1,094.00

Order Insights

Today Sales Amt	Previous Sales Amt	Fund	Receivable	Payable	Shortage(Qty)
0.00	2,60,353.00	3,76,443.00	3,82,021.21	-3,900.00	2,087.00

Map View

Group Balance

Shortage

Group	Dr Amount	Cr Amount	Balance
▲			
Bank Accounts	2,31,315.00	7,872.00	2,23,443.00
Cash-in-hand	1,53,000.00	0.00	1,53,000.00
Duties & Taxes	0.00	79,395.21	-79,395.21
Expenses (Indirect/Admn.)	7,872.00	0.00	7,872.00
Purchase	3,900.00	0.00	3,900.00
Sale	0.00	5,24,941.00	-5,24,941.00
Sundry Creditors	0.00	3,900.00	-3,900.00
Sundry Debtors	6,04,336.21	2,22,315.00	3,82,021.21
Total	10,00,423.21	8,38,423.21	1,62,000.00

Item Name	Min level	Closing Balance	Shortage
Product B	120.00	101.00	19.00
Product C	140.00	131.00	9.00
Product E	180.00	61.00	119.00
Product F	200.00	33.00	167.00
Product G	220.00	48.00	172.00
Product I	260.00	9.00	251.00
Product J	280.00	227.00	53.00
Product L	320.00	240.00	80.00
Product N	360.00	207.00	153.00
Product O	380.00	83.00	297.00
Product U	140.00	13.00	127.00
Product V	267.00	88.00	179.00
Product Y	87.00	6.00	81.00
Total	3,353.00	1,266.00	2,087.00

Sales Report

Sales Trend

Sales Leaders
and Targets

Stock
Overview &
Shortage...

Business
Snapshot 360°

Sales Order
Report

Order Insights

Map View

Sales Report

Sales Trend

Sales Leaders
and Targets

Stock
Overview &
Shortage...

Sales Order Register

Date	Sale Order No	Party Name	Item Name	Order Qty	Sales Qty	Cleared Qty	Pending Qty
07-10-2024 00:00:00	SQ-52	CXL Industries	Product G	25.00	0.00	25.00	0.00
01-01-2025 00:00:00	SQ-58	CXL Industries	Product G	25.00	0.00	25.00	0.00
15-03-2025 00:00:00	SQ-63	CXL Industries	Product G	25.00	0.00	25.00	0.00
18-04-2024 00:00:00	SQ-40	CXL Industries	Product G	25.00	0.00	20.00	5.00
20-09-2024 00:00:00	SQ-50	CXL Industries	Product G	25.00	0.00	20.00	5.00
15-03-2025 00:00:00	SQ-62	CXL Industries	Product G	25.00	0.00	20.00	5.00
10-06-2024 00:00:00	SQ-44	CXL Industries	Product G	25.00	0.00	18.00	7.00
07-08-2024 00:00:00	SQ-49	CXL Industries	Product G	25.00	0.00	16.00	9.00
19-11-2024 00:00:00	SQ-16	AXE ASSOCIATES PVT LTD	Product I	15.00	0.00	15.00	0.00
03-07-2024 00:00:00	SQ-46	CXL Industries	Product G	25.00	0.00	15.00	10.00
15-02-2025 00:00:00	SQ-22	AXE ASSOCIATES PVT LTD	Product I	15.00	0.00	10.00	5.00
14-05-2024 00:00:00	SQ-66	RWX Tranperency	Product I	22.00	2.00	10.00	10.00
10-12-2024 00:00:00	12	AXE ASSOCIATES PVT LTD	Product F	3.00	3.00	0.00	0.00
10-12-2024 00:00:00	12	AXE ASSOCIATES PVT LTD	Product G	21.00	21.00	0.00	0.00
10-12-2024 00:00:00	12	AXE ASSOCIATES PVT LTD	Product H	37.00	37.00	0.00	0.00
10-12-2024 00:00:00	12	AXE ASSOCIATES PVT LTD	Product I	27.00	27.00	0.00	0.00
10-12-2024 00:00:00	12	AXE ASSOCIATES PVT LTD	Product J	40.00	40.00	0.00	0.00
10-12-2024 00:00:00	12	AXE ASSOCIATES PVT LTD	Product K	19.00	19.00	0.00	0.00
10-12-2024 00:00:00	12	AXE ASSOCIATES PVT LTD	Product L	10.00	10.00	0.00	0.00
10-12-2024 00:00:00	12	AXE ASSOCIATES PVT LTD	Product Y	15.00	15.00	0.00	0.00
10-12-2024 00:00:00	12	AXE ASSOCIATES PVT LTD	Product Z	3.00	3.00	0.00	0.00
10-04-2024 00:00:00	S12	AXE ASSOCIATES PVT LTD	Product I	30.00	15.00	0.00	15.00
10-09-2024 00:00:00	S22	AXE ASSOCIATES PVT LTD	Product I	27.00	10.00	0.00	17.00
10-09-2024 00:00:00	S22	AXE ASSOCIATES PVT LTD	Product J	40.00	30.00	0.00	10.00
10-09-2024 00:00:00	S22	AXE ASSOCIATES PVT LTD	Product K	19.00	10.00	0.00	9.00
10-09-2024 00:00:00	S22	AXE ASSOCIATES PVT LTD	Product L	10.00	6.00	0.00	4.00
10-09-2024 00:00:00	S22	AXE ASSOCIATES PVT LTD	Product M	4.00	2.00	0.00	2.00
10-09-2024 00:00:00	S22	AXE ASSOCIATES PVT LTD	Product N	1.00	1.00	0.00	0.00
10-09-2024 00:00:00	S22	AXE ASSOCIATES PVT LTD	Product O	18.00	17.00	0.00	1.00
Total				2,062.00	1,094.00	219.00	749.00

01-04-2024



21-03-2025



Bill No

All



Party Name

All



Item Name

All



Business
Snapshot 360°

Sales Order
Report

Order Insights

Map View

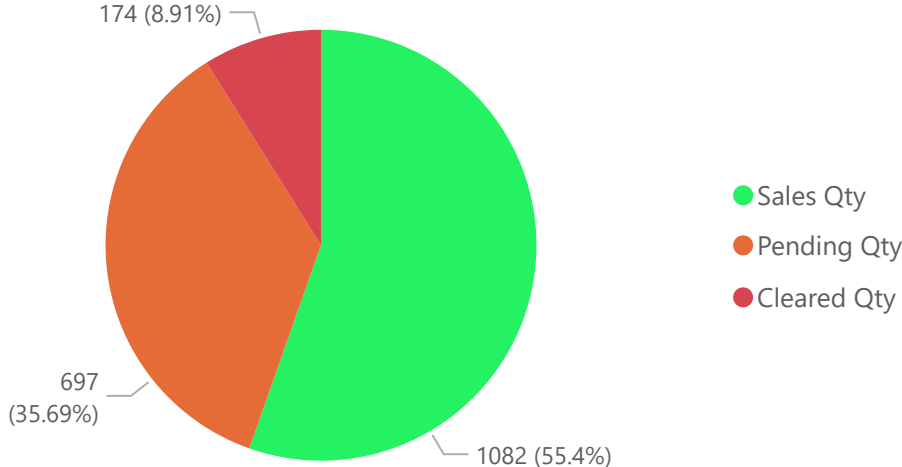
Sales Report

Sales Trend

Sales Leaders
and Targets

Stock Overview
& Shortage
Analysis

Order Processing

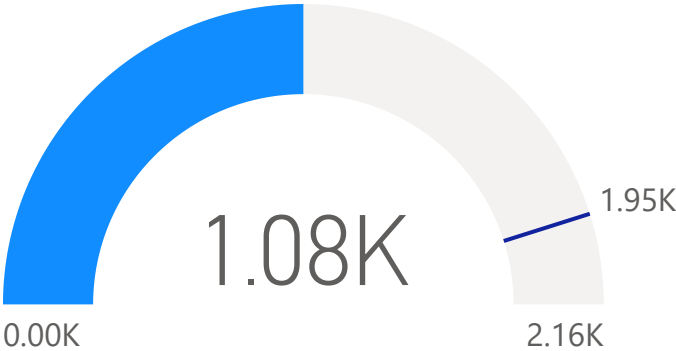


Sales Order Qty
1,953.00

Pending Qty
697.00

Sales against Order
1,082.00

Order Target



01-04-2024

13-03-2025

Party Name

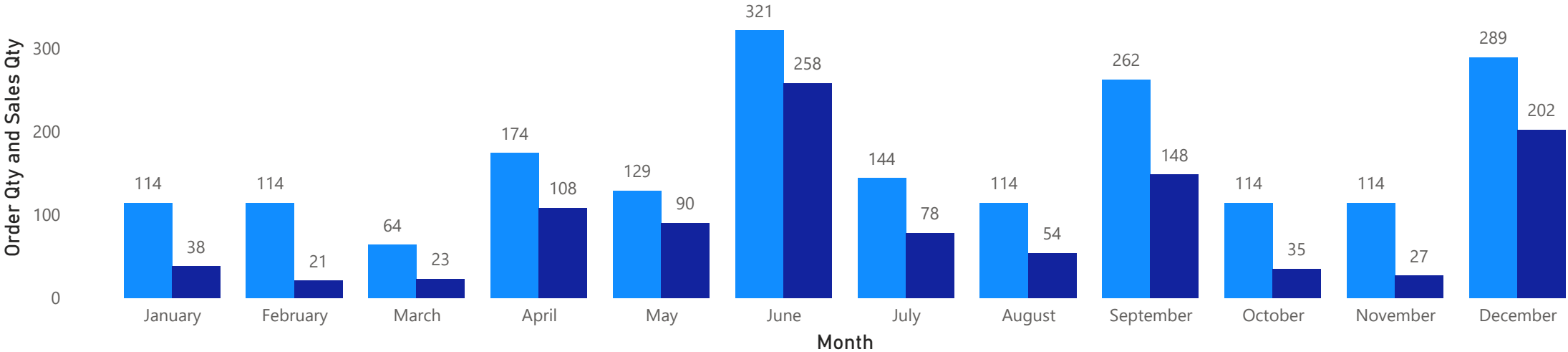
All

Item Name

All

Order & Sales Performance

Order Qty Sales Qty



Sales Qty by State

Business
Snapshot 360°

Sales Order
Report

Order Insights

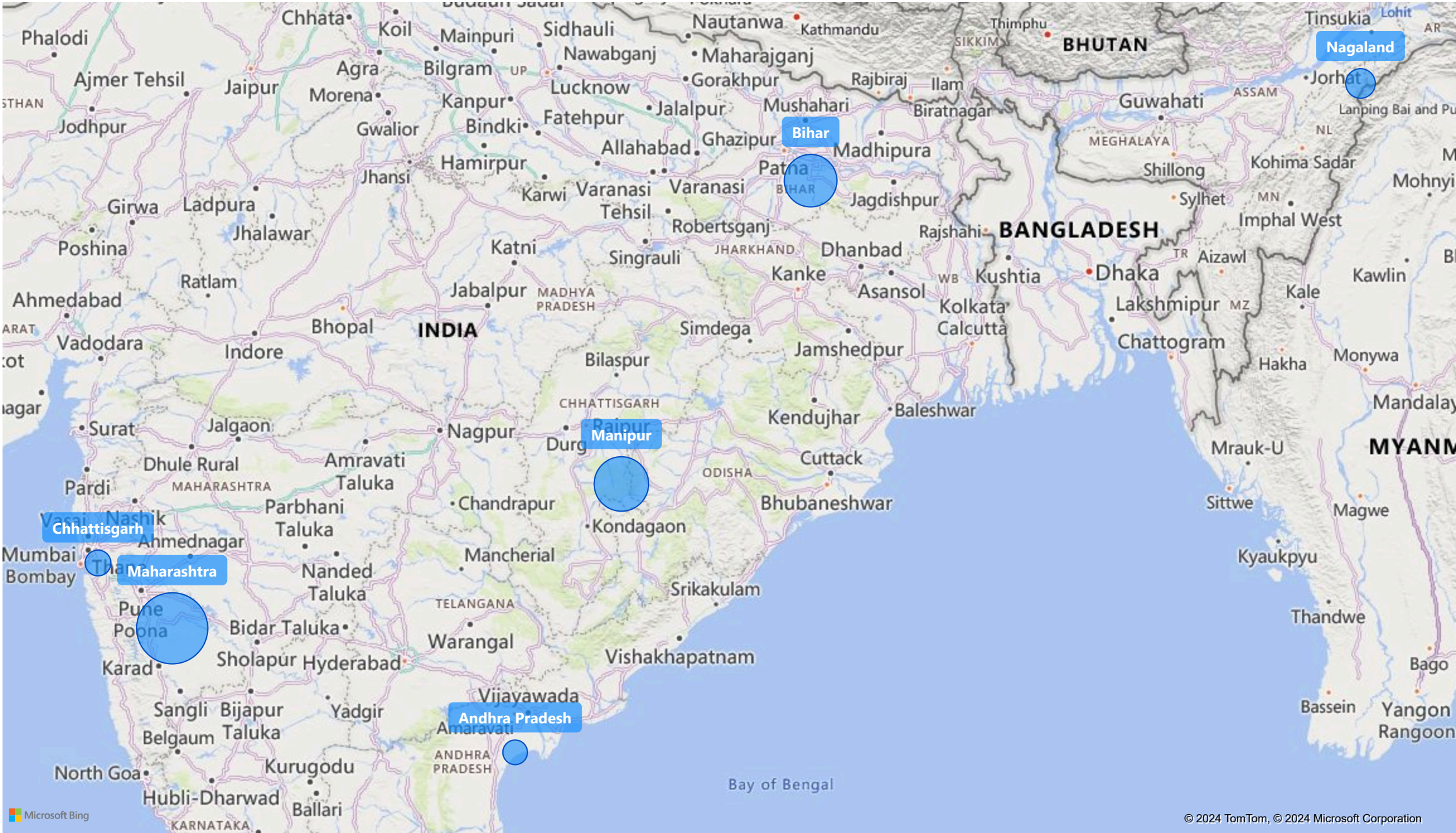
Map View

Sales Report

Sales Trend

Sales Leaders
and Targets

Stock Overview
& Shortage
Analysis



Business
Snapshot 360°

Sales Order
Report

Order Insights

Map View

Sales Report

Sales Trend

Sales Leaders
and Targets

Stock Overview
& Shortage
Analysis

Sales Register

Date	VchNo	Party Name	Item Name	Sales Qty	Taxable Amount	Tax Rate	Tax Amount	Amount
01-04-2024 00:00:00	1/2024-25	Arun Science Ltd	Product B	10.00	1,220.00	18.00	219.60	1,439.60
01-04-2024 00:00:00	31/2024-25	CXL Industries	Product G	18.00	2,214.00	18.00	398.52	2,612.52
01-04-2024 00:00:00	35/2024-25	HS Travel & Tour	Product B	13.00	156.00	18.00	28.08	184.08
01-04-2024 00:00:00	35/2024-25	HS Travel & Tour	Product F	123.00	15,006.00	18.00	2,701.08	17,707.08
01-04-2024 00:00:00	47/2024-25	Sun Solution Ltd	Product C	32.00	3,904.00	18.00	702.72	4,606.72
20-04-2024 00:00:00	12/2024-25	AXE ASSOCIATES PVT LTD	Product I	18.00	2,376.00	24.00	285.12	2,661.12
20-04-2024 00:00:00	48/2024-25	Sun Solution Ltd	Product D	55.00	6,105.00	18.00	1,098.90	7,203.90
02-05-2024 00:00:00	32/2024-25	CXL Industries	Product G	50.00	6,150.00	36.00	1,107.00	7,257.00
04-05-2024 00:00:00	36/2024-25	HS Travel & Tour	Product I	13.00	715.00	12.00	85.80	800.80
04-05-2024 00:00:00	36/2024-25	HS Travel & Tour	Product M	123.00	4,305.00	12.00	516.60	4,821.60
10-05-2024 00:00:00	20/2024-25	RWX Tranperency	Product I	2.00	290.00	12.00	34.80	324.80
12-05-2024 00:00:00	49/2024-25	Sun Solution Ltd	Product C	40.00	4,880.00	18.00	878.40	5,758.40
31-05-2024 00:00:00	13/2024-25	AXE ASSOCIATES PVT LTD	Product I	10.00	1,400.00	12.00	168.00	1,568.00
05-06-2024 00:00:00	2/2024-25	Arun Science Ltd	Product B	8.00	976.00	18.00	175.68	1,151.68
10-06-2024 00:00:00	21/2024-25	RWX Tranperency	Product I	20.00	2,900.00	12.00	348.00	3,248.00
15-06-2024 00:00:00	37/2024-25	HS Travel & Tour	Product X	28.00	8,428.00	28.00	2,359.84	10,787.84
15-06-2024 00:00:00	37/2024-25	HS Travel & Tour	Product Y	15.00	4,875.00	28.00	1,365.00	6,240.00
15-06-2024 00:00:00	37/2024-25	HS Travel & Tour	Product Z	3.00	1,080.00	28.00	302.40	1,382.40
20-06-2024 00:00:00	14/2024-25	AXE ASSOCIATES PVT LTD	Product I	25.00	3,500.00	24.00	420.00	3,920.00
25-06-2024 00:00:00	50/2024-25	Sun Solution Ltd	Product C	32.00	3,904.00	18.00	702.72	4,606.72
30-06-2024 00:00:00	33/2024-25	CXL Industries	Product G	25.00	3,075.00	18.00	553.50	3,628.50
07-07-2024 00:00:00	38/2024-25	HS Travel & Tour	Product Q	21.00	2,856.00	5.00	142.80	2,998.80
07-07-2024 00:00:00	38/2024-25	HS Travel & Tour	Product R	3.00	519.00	5.00	25.95	544.95
07-07-2024 00:00:00	38/2024-25	HS Travel & Tour	Product S	42.00	16,212.00	5.00	810.60	17,022.60
07-07-2024 00:00:00	38/2024-25	HS Travel & Tour	Product T	12.00	1,944.00	5.00	97.20	2,041.20
07-07-2024 00:00:00	38/2024-25	HS Travel & Tour	Product U	41.00	7,913.00	5.00	395.65	8,308.65
10-07-2024 00:00:00	3/2024-25	Arun Science Ltd	Product B	2.00	244.00	18.00	43.92	287.92
15-07-2024 00:00:00	15/2024-25	AXE ASSOCIATES PVT LTD	Product I	15.00	2,100.00	24.00	252.00	2,352.00
20-07-2024 00:00:00	22/2024-25	RWX Tranperency	Product I	21.00	3,045.00	12.00	365.40	3,410.40
Total				3,247.00	5,24,941.00	2,030.00	79,395.21	6,04,336.21

01-04-2024

31-03-2025



Bill No

All

Party Name

All

Item Name

All

Material Center

All

State

All

Business
Snapshot 360°

Sales Order
Report

Order Insights

Map View

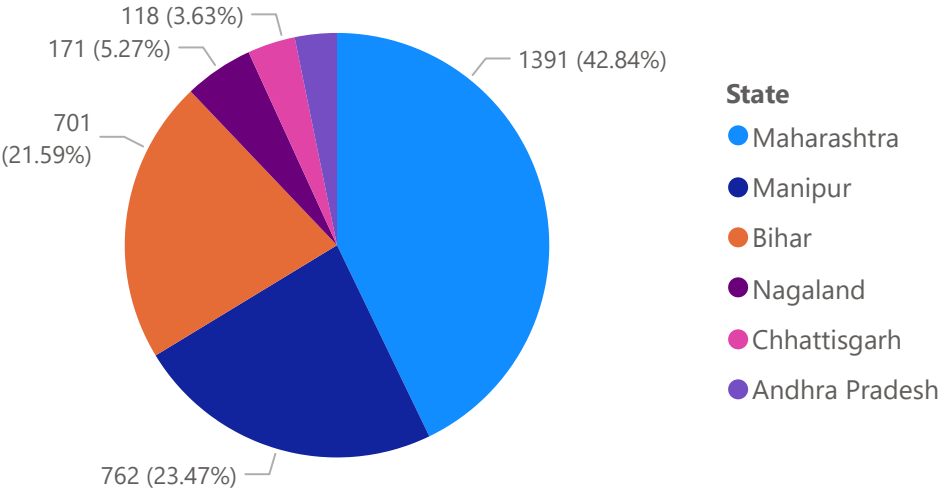
Sales Report

Sales Trend

Sales Leaders
and Targets

Stock Overview
& Shortage
Analysis

State Wise



State Wise Sales

State	Sales Qty	Amount
Maharashtra	↑ 1,391.00	2,42,545.00
Bihar	→ 701.00	1,54,738.00
Manipur	→ 762.00	75,661.00
Nagaland	↓ 171.00	24,795.00
Chhattisgarh	↓ 118.00	14,514.00
Andhra Pradesh	↓ 104.00	12,688.00
Total	3,247.00	5,24,941.00

01-04-2024

31-03-2025

Party Name

All

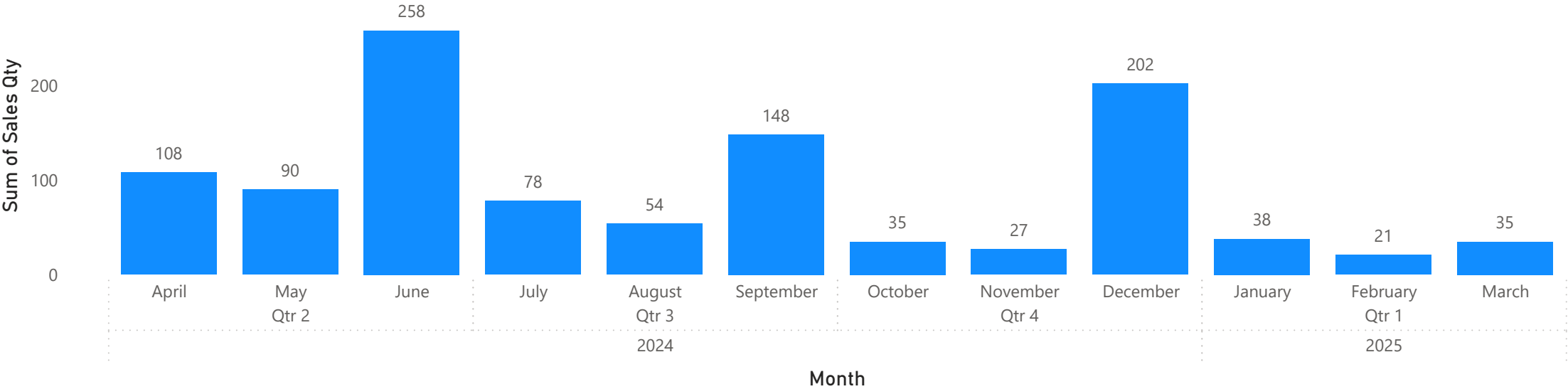
Item Name

All

Material Center

All

Monthly Sales Summary



Business
Snapshot 360°

Sales Order
Report

Order Insights

Map View

Sales Report

Sales Trend

Sales Leaders
and Targets

Stock Overview
& Shortage
Analysis



Party Name	Sales Qty	Income
HS Travel & Tour	1,391.00	2,42,545.00
AXE ASSOCIATES PVT LTD	701.00	1,54,738.00
Sun Solution Ltd	762.00	75,661.00
RWX Tranperency	171.00	24,795.00
CXL Industries	118.00	14,514.00
Arun Science Ltd	104.00	12,688.00
Total	3,247.00	5,24,941.00

Party Name

All

Item Name

All

State

All

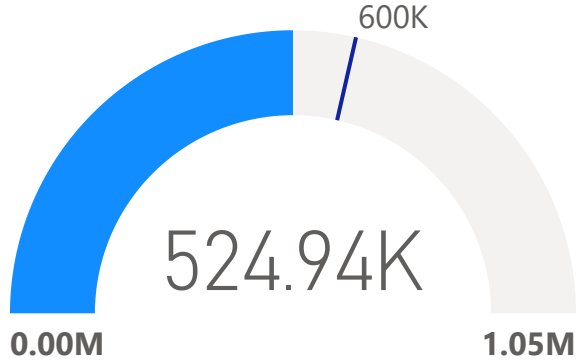
Best Performing Seller

HS Travel & Tour

Top Earning Item

Product F

Sales Income



Business
Snapshot 360°

Sales Order
Report

Order Insights

Map View

Sales Report

Sales Trend

Sales Leaders
and Targets

Stock Overview
& Shortage
Analysis

Closing Stock

Item Name	Material Center	Closing Stock
Product A	Main Store	284.00
Product B	Main Store	101.00
Product C	Main Store	131.00
Product D	Main Store	270.00
Product E	Main Store	61.00
Product F	Main Store	33.00
Product G	Main Store	48.00
Total		5,043.00

04-01-1999



31-03-2025



Item Name

All



Material Center

All



Shortage

Item Name	Min level	Closing Balance	Shortage
Product B	120.00	101.00	19.00
Product C	140.00	131.00	9.00
Product E	180.00	61.00	119.00
Product F	200.00	33.00	167.00
Product G	220.00	48.00	172.00
Product I	260.00	9.00	251.00
Product J	280.00	227.00	53.00
Product L	320.00	240.00	80.00
Product N	360.00	207.00	153.00
Product O	380.00	83.00	297.00
Product U	140.00	13.00	127.00
Total	3,353.00	1,266.00	2,087.00

Shortage

