

E-Commerce Performance Validation Test

Comprehensive SRE Performance Report

Generated on: 2025-09-20 22:39:09

Executive Summary

Metric	Value
Total Services Monitored	6
Total SLO Metrics	18
Compliant Metrics	9 (50.0%)
At Risk Metrics	3
Breached SLOs	6
Overall System Health	Needs Attention

SLO Metrics Status Details

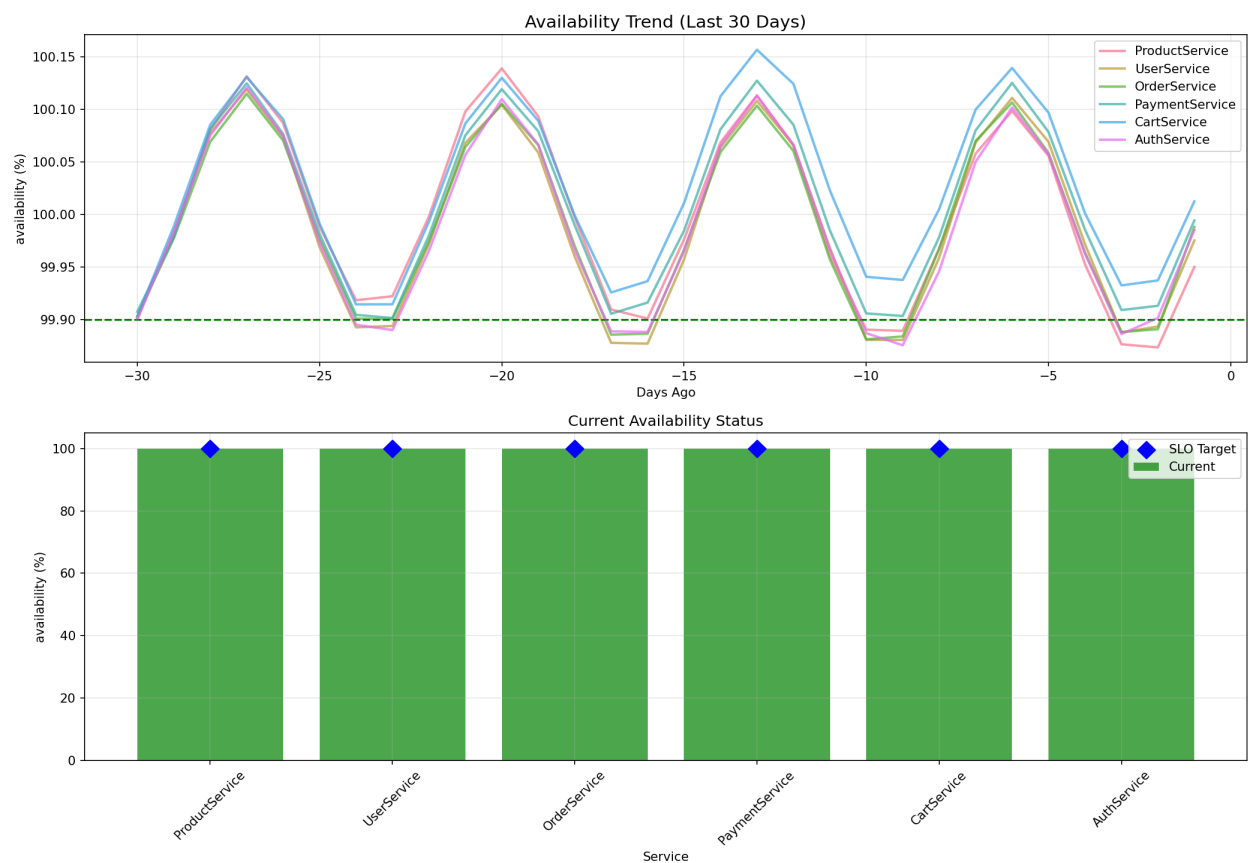
Service	Metric	Current	Target	Status	Error Budget
ProductService	Availability	99.95 %	99.90 %	Compliant	0.0%
ProductService	Latency P95	189.17 ms	200.00 ms	Compliant	0.0%
ProductService	Error Rate	0.18 %	0.10 %	Breached	79.3%
UserService	Availability	99.98 %	99.90 %	Compliant	0.0%
UserService	Latency P95	191.53 ms	200.00 ms	Compliant	0.0%
UserService	Error Rate	0.20 %	0.10 %	Breached	103.3%
OrderService	Availability	99.99 %	99.90 %	Compliant	0.0%
OrderService	Latency P95	204.40 ms	200.00 ms	At_Risk	2.2%
OrderService	Error Rate	0.17 %	0.10 %	Breached	65.3%
PaymentService	Availability	99.99 %	99.90 %	Compliant	0.0%
PaymentService	Latency P95	225.45 ms	200.00 ms	At_Risk	12.7%
PaymentService	Error Rate	0.16 %	0.10 %	Breached	59.6%
CartService	Availability	100.01 %	99.90 %	Compliant	0.0%
CartService	Latency P95	202.67 ms	200.00 ms	At_Risk	1.3%
CartService	Error Rate	0.17 %	0.10 %	Breached	73.0%
AuthService	Availability	99.99 %	99.90 %	Compliant	0.0%

AuthService	Latency P95	182.27 ms	200.00 ms	Compliant	0.0%
AuthService	Error Rate	0.15 %	0.10 %	Breached	47.9%

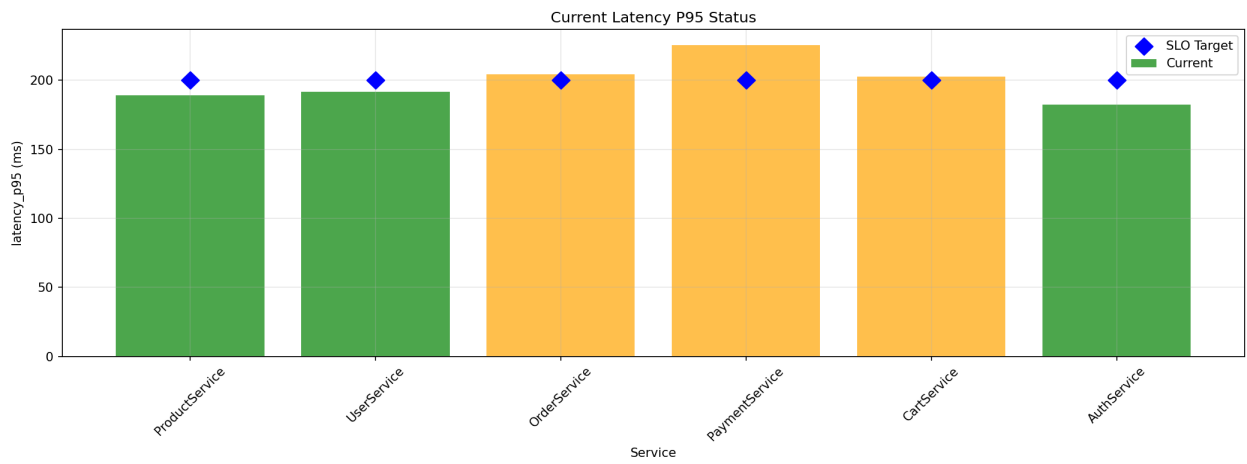
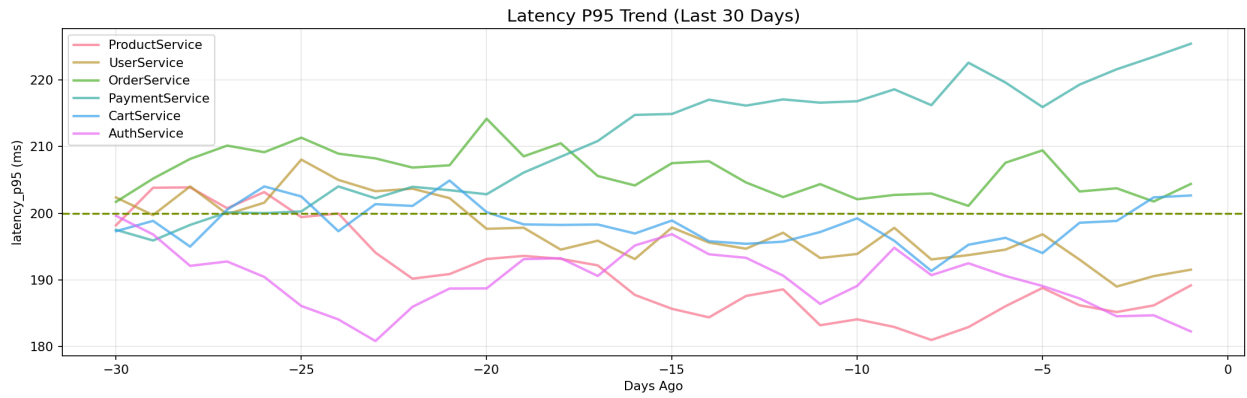
■ Performance Trend Analysis

The following charts show performance trends over the last 30 days with current status indicators.

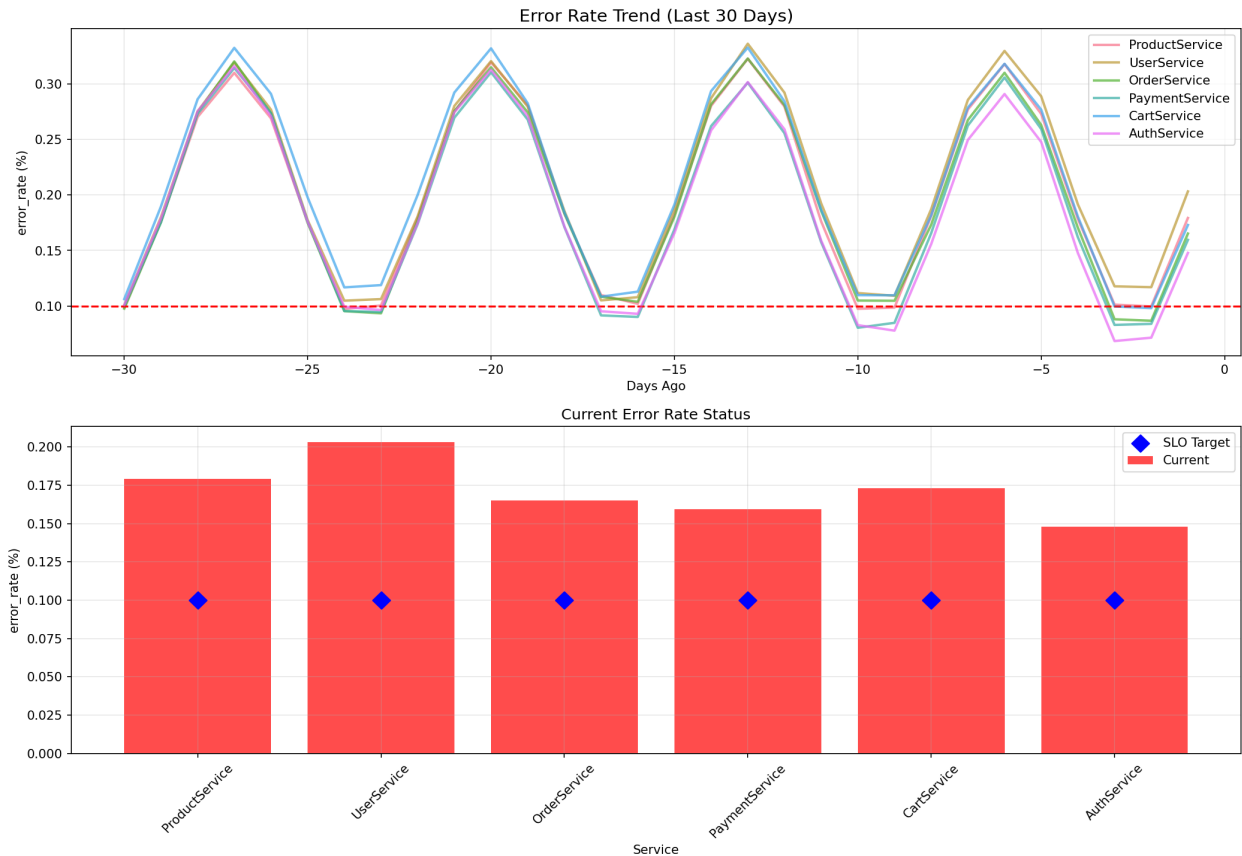
Availability Performance Trends



Latency P95 Performance Trends



Error Rate Performance Trends



■ AI-Powered Performance Analysis

SYSTEM HEALTH ASSESSMENT:

Overall Status: Needs Attention - 9/18 metrics are compliant (50.0%) - 6 critical SLO breaches requiring immediate attention - 3 metrics at risk of breaching SLO targets

KEY INSIGHTS: • System shows concerning reliability patterns • Performance trends indicate degrading system behavior • Error budget consumption approaching critical levels

IMMEDIATE ACTIONS NEEDED: • Address critical SLO breaches to prevent service degradation • Review and optimize services with high error budget consumption • Implement proactive alerting for at-risk metrics • Consider capacity scaling for services showing performance degradation

STRATEGIC RECOMMENDATIONS: • Establish automated remediation for common performance issues • Implement predictive alerting based on trend analysis • Review SLO targets to ensure they align with business requirements • Enhance monitoring coverage for early issue detection

Key Recommendations

- URGENT: Address 6 SLO breach(es) immediately
- Monitor 3 service(s) at risk of SLO breach
- Review error budget consumption and implement proactive alerting
- Analyze performance trends for capacity planning

- Implement automated scaling based on performance metrics
- Update incident response procedures based on latest analysis
- Schedule regular SLO review meetings with stakeholders

Report Generation Details

Generated by: Enhanced SRE Report System | Report Date: 2025-09-20 22:39:09 UTC
Data Period: Last 30 days | Features: AI-powered analysis, trend visualizations, SLO compliance tracking