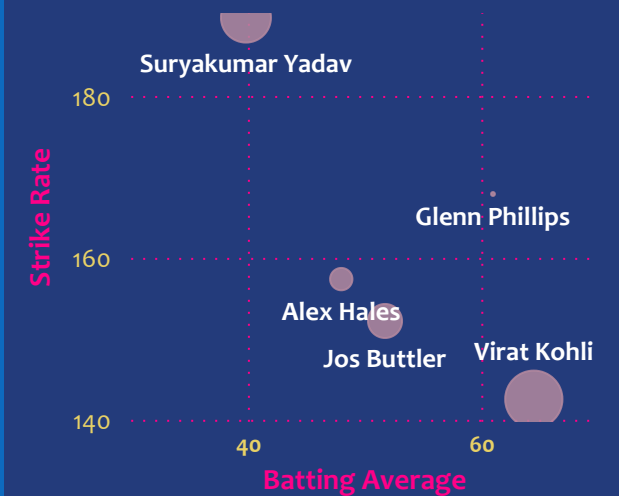
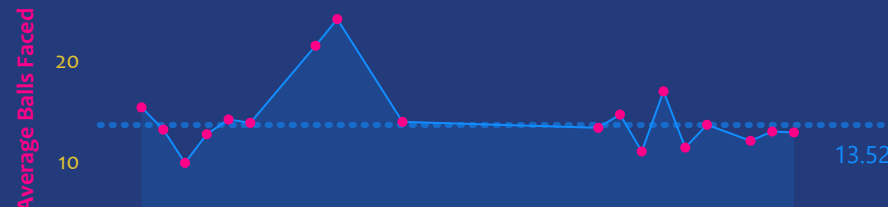


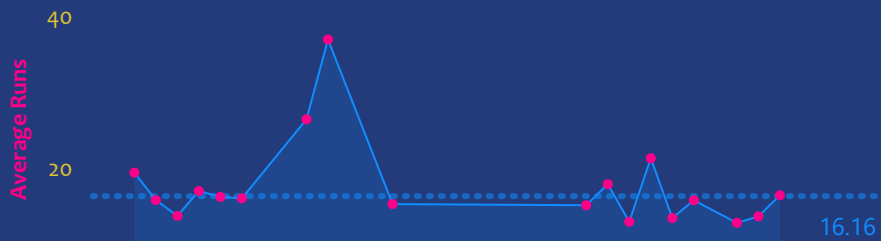


Openers / Power Hitters



Select Player(s) by clicking the player's name to see thier indivudial or combined strength.

Player Name	Team	Batting Style	Total Innings	Batting Positon	Runs Scored	Balls Faced	Batting Average	Boundary %	Batting S/R
Jos Buttler	England	Right hand Bat	4	1	207	136	51.75	60.87	152.21
Alex Hales	England	Right hand Bat	3	2	185	117	61.67	68.11	158.12
Virat Kohli	India	Right hand Bat	4	3	258	181	64.50	51.16	142.54
Glenn Phillips	New Zealand	Right hand Bat	3	4	183	109	61.00	61.20	167.89
Suryakumar Yadav	India	Right hand Bat	6	4	239	126	39.83	66.11	189.68



Openers

Anchors

Finishers

All Rounders

Spin Bowlers

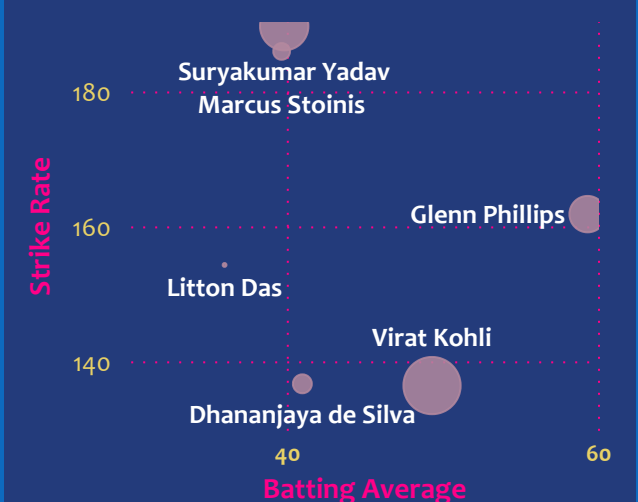




Fast Bowlers

Anchors /Mid Order



Select Players(s) by clicking the player's name to see thier indivudial or combined strength.

Player Name	Team	Batting Style	Total Innings	Batting Positon	Runs Scored	Balls Faced	Batting Average	Boundary %	Batting S/R
Virat Kohli	India	Right hand Bat	6	3	296	217	49.33	50.00	136.41
Suryakumar Yadav	India	Right hand Bat	6	4	239	126	39.83	66.11	189.68
Glenn Phillips	New Zealand	Right hand Bat	3	4	178	110	59.33	59.55	161.82
Dhananjaya de Silva	Sri Lanka	Right hand Bat	3	3	123	90	41.00	50.41	136.67
Marcus Stoinis	Australia	Right hand Bat	3	5	119	64	39.67	68.91	185.94
Litton Das	Bangladesh	Right hand Bat	3	3	108	70	36.00	62.96	154.29



Openers

Anchors

Finishers

All Rounders

Spin Bowlers

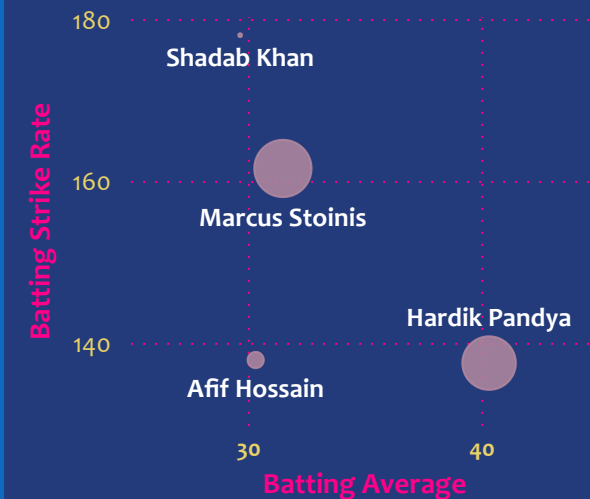
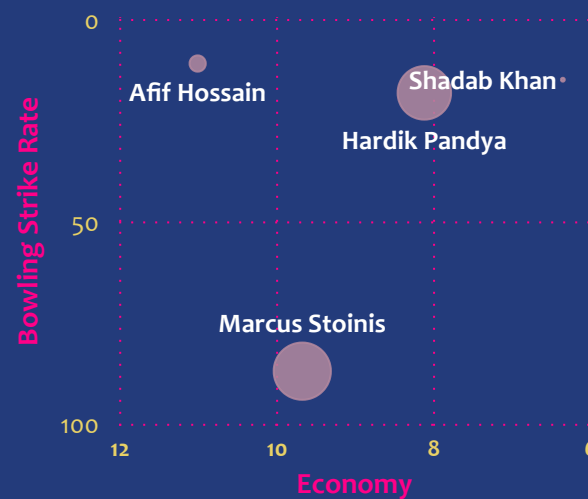

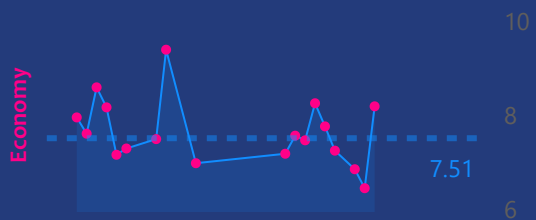
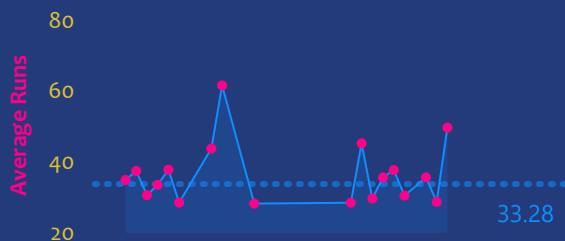
Fast Bowlers

Finishers



Select Players(s) by clicking the player's name to see thier indivudial or combined strength.

Player Name	Team	Batting Style	No. Inn Batted	Batting Positon	Runs Scored	Balls Faced	Batting Average	Batting S/R	Bowling Style	No. Inn Bowled	Overs Bowled	No. of Wickets	Economy	Bowling Average	B
Marcus Stoinis	Australia	Right hand Bat	4	5	126	78	31.50	161.54	Right arm Medium	4	9.00	1.00	9.67	87.00	
Aff Hossain	Bangladesh	Left hand Bat	3	5	91	66	30.33	137.88	Right arm Spin	1	1.00	1.00	11.00	11.00	
Hardik Pandya	India	Right hand Bat	3	6	121	88	40.33	137.50	Right arm Medium	6	18.00	8.00	8.11	18.25	
Shadab Khan	Pakistan	Right hand Bat	3	6	89	50	29.67	178.00	Right arm Spin	7	26.00	11.00	6.35	15.00	



Openers

Anchors

Finishers

All Rounders

Spin Bowlers

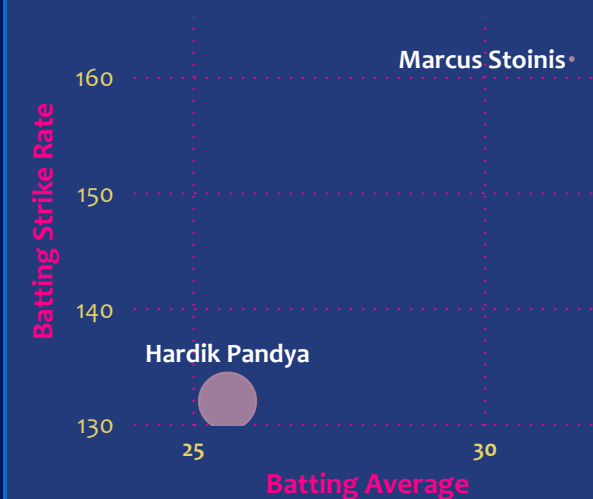
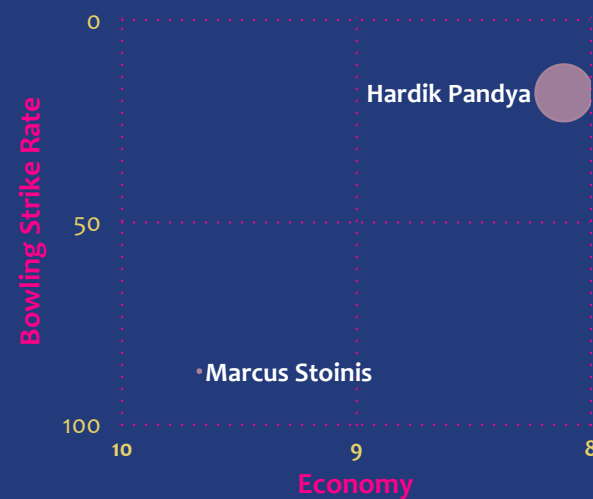
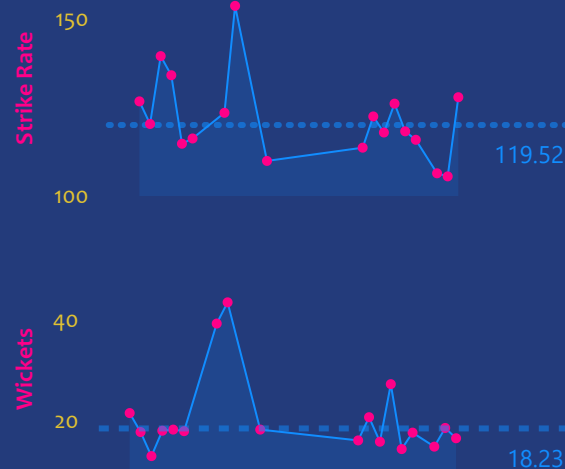
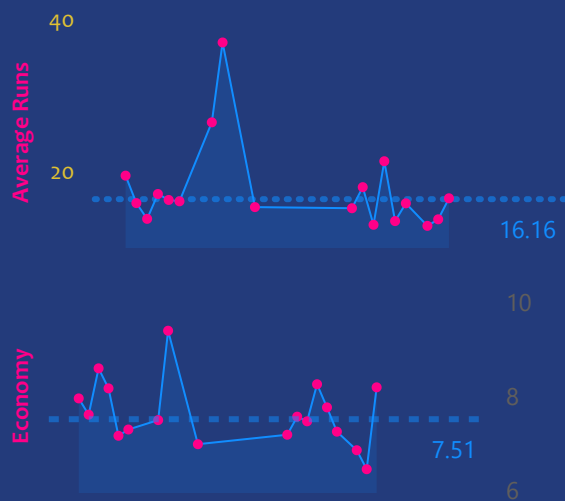
Fast Bowlers

Allrounders



Select Players(s) by clicking the player's name to see thier indivudial or combined strength.

Player Name	Team	Bowling Style	No. Inn Bowled	Overs Bowled	No. of Wickets	Dot Ball %	Economy	Bowling Average	Bowling S/R	Batting Style	No. Inn Batted	Batting Positon	Runs Scored	Batting Average	Batting S/R
Rashid Khan	Afghanistan	Right arm Spin	3	12.00	4	40.28	6.42	19.25	18.00	Right hand Bat	3	8	57	19.00	178.13
Shadab Khan	Pakistan	Right arm Spin	7	26.00	11	37.82	6.35	15.00	14.18	Right hand Bat	6	6	98	16.33	168.97



Openers

Anchors

Finishers

All Rounders

Spin Bowlers

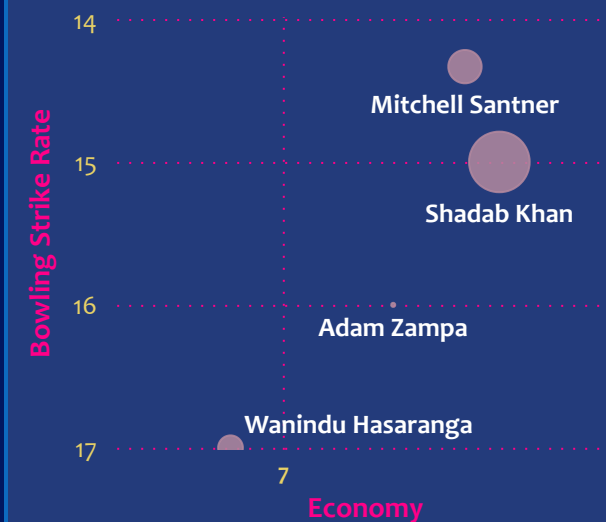


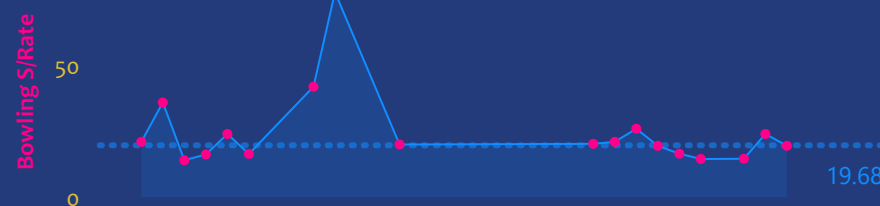

Fast Bowlers

Select Players(s) by clicking the player's name to see their individual or combined strength.

Spin Attack



Player Name	Team	Bowling Style	No. Inn Bowled	Overs Bowled	No. of Wickets	Dot Ball %	Economy	Bowling Average	Bowling S/R
Shadab Khan	Pakistan	Right arm Spin	7	26.00	11.00	37.82	6.35	15.00	14.18
Mitchell Santner	New Zealand	Left arm Spin	5	20.00	9.00	40.83	6.45	14.33	13.33
Wanindu Hasaranga	Sri Lanka	Right arm Spin	5	19.00	8.00	33.33	7.16	17.00	14.25
Adam Zampa	Australia	Right arm Spin	3	12.00	5.00	33.33	6.67	16.00	14.40



Openers

Anchors

Finishers

All Rounders

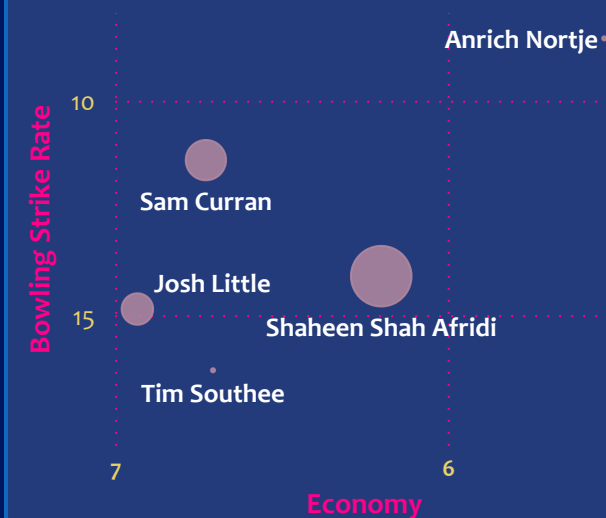




Spin Bowlers

Fast Bowlers

Fast / Medium Bowlers

Select Player(s) by clicking the player's name to see thier indiviual or combined strength.

Player Name	Team	Bowling Style	No. Inn Bowled	Overs Bowled	No. of Wickets	Dot Ball %	Economy	Bowling Average	Bowling S/R
Tim Southee	New Zealand	Right arm Medium	5	17.00	7.00	50.98	6.71	16.29	14.57
Shaheen Shah Afridi	Pakistan	Left arm Fast	7	25.00	11.00	46.67	6.20	14.09	13.64
Sam Curran	England	Left arm Medium	6	22.00	13.00	50.00	6.73	11.38	10.15
Josh Little	Ireland	Left arm Medium	4	15.00	7.00	43.33	6.93	14.86	12.86
Anrich Nortje	South Africa	Right arm Fast	5	17.00	11.00	56.86	5.53	8.55	9.27



Select Your Final 11

- ☐ Aaron Finch
- ☐ Aayan Afzal Khan
- ☐ Adam Zampa
- ☐ Adil Rashid
- ☐ Afif Hossain
- ☐ Ahmed Raza
- ☐ Aiden Markram
- ☐ Akeal Hosein
- ☒ Alex Hales
- ☐ Alishan Sharafu
- ☐ Alzarri Joseph
- ☐ Andy Balbirnie
- ☒ Anrich Nortje
- ☐ Arshdeep Singh
- ☐ Aryan Lakra
- ☐ Ashton Agar
- ☐ Asif Ali
- ☐ Axar Patel
- ☐ Azmatullah Omarzai
- ☐ Babar Azam
- ☐ Barry McCarthy
- ☐ Bas de Leede
- ☐ ...

Team's Performance

29	151	59	19	13	12	45	7
Batting Average	Batting S/R	Boundary%	Average Balls Faced	Bowling Average	Bowling S/R	Dot Ball %	Bowling Economy

Player Name	Country	Role	Batting Style	Batting Order	Batting Average	Batting S/R	Bowling Style	Bowling Economy	Bowling S/R	Bowling Average
Jos Buttler	ENG	Wicketkeeper	Right hand Bat	1	37.50	144.23				
Alex Hales	ENG	Batter	Right hand Bat	2	35.33	147.22	Right arm Medium			
Virat Kohli	IND	Batter	Right hand Bat	3	49.33	136.41	Right arm Medium			
Glenn Phillips	NZ	Allrounder	Right hand Bat	4	40.20	158.27	Right arm Spin			
Suryakumar Yadav	IND	Batter	Right hand Bat	4	39.83	189.68	Right arm Medium			
Hardik Pandya	IND	Allrounder	Right hand Bat	6	25.60	131.96	Right arm Medium	8.11	13.50	18.25
Shadab Khan	PAK	Allrounder	Right hand Bat	6	16.33	168.97	Right arm Spin	6.35	14.18	15.00
Mitchell Santner	NZ	Bowling Allrounder	Left hand Bat	7	9.00	168.75	Left arm Spin	6.45	13.33	14.33
Sam Curran	ENG	Allrounder	Left hand Bat	7	6.00	85.71	Left arm Medium	6.73	10.15	11.38
Shaheen Shah Afridi	PAK	Bowler	Left hand Bat	9	7.33	183.33	Left arm Fast	6.20	13.64	14.09
Anrich Nortje	SA	Bowler	Right hand Bat	10	2.50	83.33	Right arm Fast	5.53	9.27	8.55