

Set up GitHub Copilot

Use GitHub's AI pair programmer to autocomplete suggestions as you code.

Get started with GitHub Copilot



Add collaborators to this repository

Search for people using their GitHub username or email address.

Invite collaborators

Quick setup — if you've done this kind of thing before

Set up in Desktop or HTTPS SSH `https://github.com/srushtihanwate/EmergingBot.git`

Get started by [creating a new file](#) or [uploading an existing file](#). We recommend every repository include a [README](#), [LICENSE](#), and [.gitignore](#).

...or create a new repository on the command line

```
echo "# EmergingBot" >> README.md
git init
git add README.md
git commit -m "first commit"
git branch -M main
```

Activate Windows
Go to Settings to activate Windows.

Welcome to the all-new projects

Built like a spreadsheet, project tables give you a live canvas to filter, sort, and group issues and pull requests. Tailor them to your needs with custom fields and saved views.

Learn more

is:open

Link a project


📅 1 Open📅 0 ClosedSort ▾


📅 @EmergingbotPrivate	⋮
#4 updated 48 minutes ago	


Label issues and pull requests for new contributors

Dismiss





Now, GitHub will help potential first-time contributors [discover issues](#) labeled with **good first issue**


Filters 

 Labels 9

 Milestones 0

New issue

<input type="checkbox"/>	 3 Open ✓ 1 Closed	Author ▾	Label ▾	Projects ▾	Milestones ▾	Assignee ▾	Sort ▾
<input type="checkbox"/>	 Test #4 opened 48 minutes ago by srushtihanwate						
<input type="checkbox"/>	 Code #3 opened 48 minutes ago by srushtihanwate						
<input type="checkbox"/>	 Design #2 opened 48 minutes ago by srushtihanwate						

 **ProTip!** Type **g** **p** on any issue or pull request to go back to the pull request listing page.

Activate Windows
Go to Settings to activate Windows.

Label issues and pull requests for new contributors

Dismiss

Now, GitHub will help potential first-time contributors [discover issues](#) labeled with [good first issue](#)

Filters is:issue is:closed

🛡 Labels 9

🎯 Milestones 0

New issue

✕ Clear current search query, filters, and sorts

3 Open

✓

1 Closed

Author

Label

Projects

Milestones

Assignee

Sort

✓

Analysis

2

#1 by srushtihanwate was closed 52 minutes ago

💡 ProTip! Type `g` `i` on any issue or pull request to go back to the issue listing page.

Analysis · Issue #1 · srushtihanw

github.com/srushtihanwate/EmergingBot/issues/1

srushtihanwate / EmergingBot

Type / to search

<> Code

Issues 3

Pull requests

Actions

Projects 1

Wiki

Security

Insights

Settings

Analysis #1

EditNew issue

Closed

srushtihanwate opened this issue 1 hour ago · 2 comments

srushtihanwate commented 1 hour ago · edited

Owner

Analysis of the Problem Statement

Input --> Process --> Output

srushtihanwate added this to @Emergingbot 1 hour ago

srushtihanwate converted this from a draft issue 1 hour ago

srushtihanwate commented 54 minutes ago · edited

OwnerAuthor

Mini Project

Assignees

No one—[assign yourself](#)

Labels

None yet

Projects

@Emergingbot

Status: Done

Milestone

No milestone

Development

No branches or pull requests

Activate Windows

Go to Settings to activate Windows.

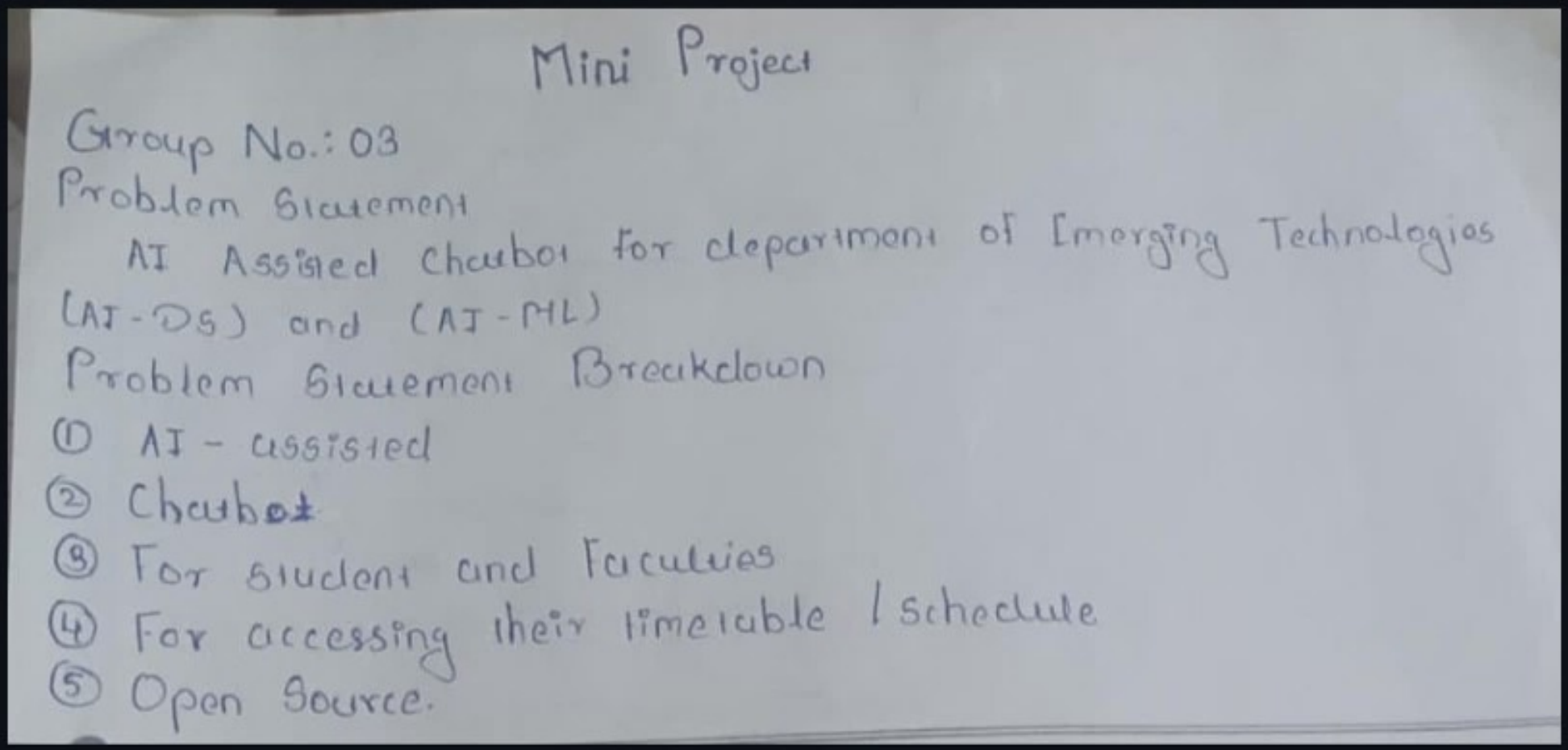
✓ Closed

Analysis #1
srushtihanwate opened this issue 1 hour ago · 2 comments



srushtihanwate commented 54 minutes ago · edited

Owner Author ...



Breakdown of our Problem Statement



srushtihanwate closed this as completed 53 minutes ago

Development

No branches or pull requests

Notifications Customize

Unsubscribe

You're receiving notifications because you're watching this repository.

1 participant



- Lock conversation
- Pin issue
- Transfer issue
- Delete issue

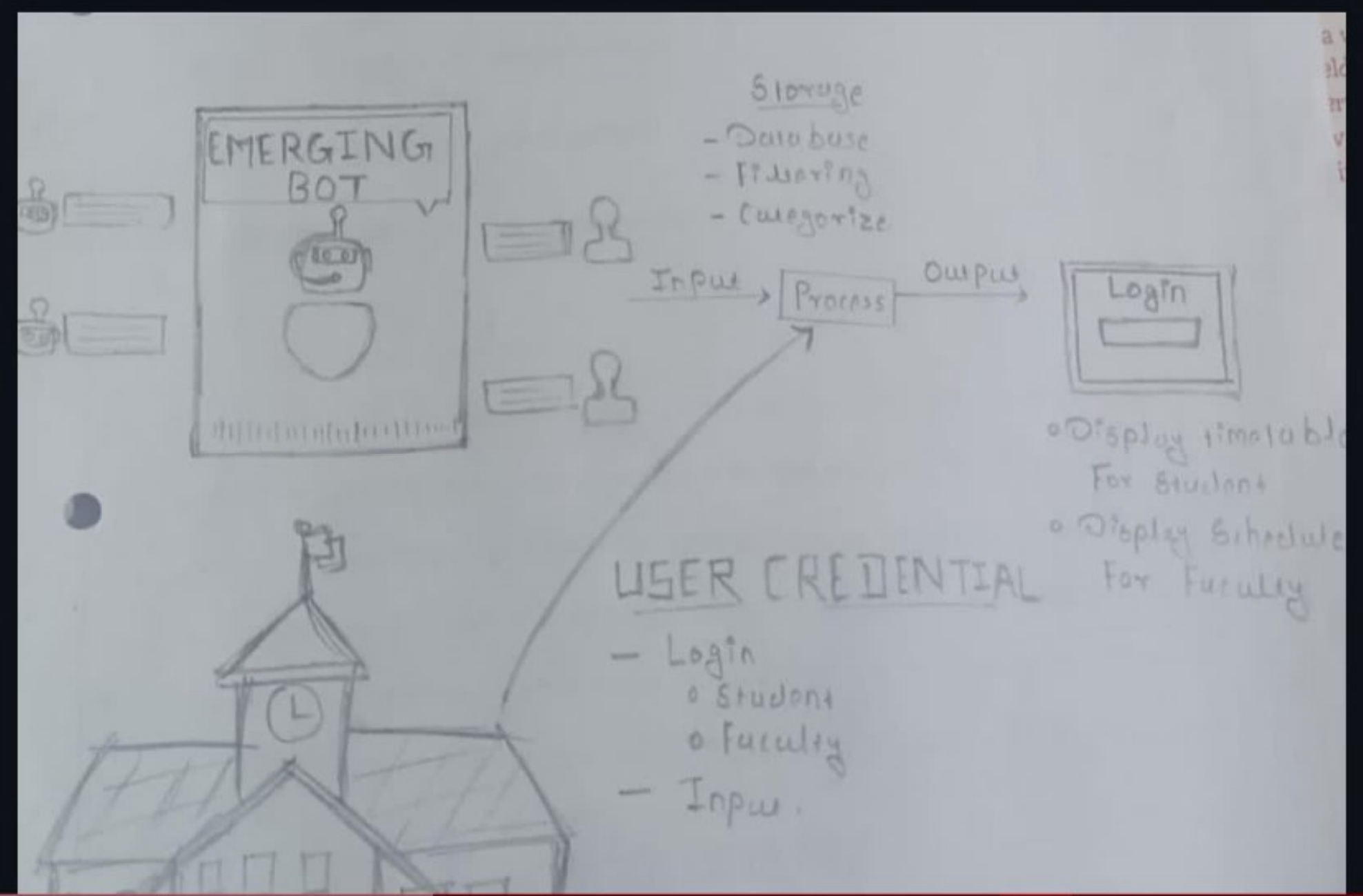
Activate Windows
Go to Settings to activate Windows.

Closed Analysis #1
srushtihanw opened this issue 1 hour ago · 2 comments



srushtihanw commented 52 minutes ago · edited

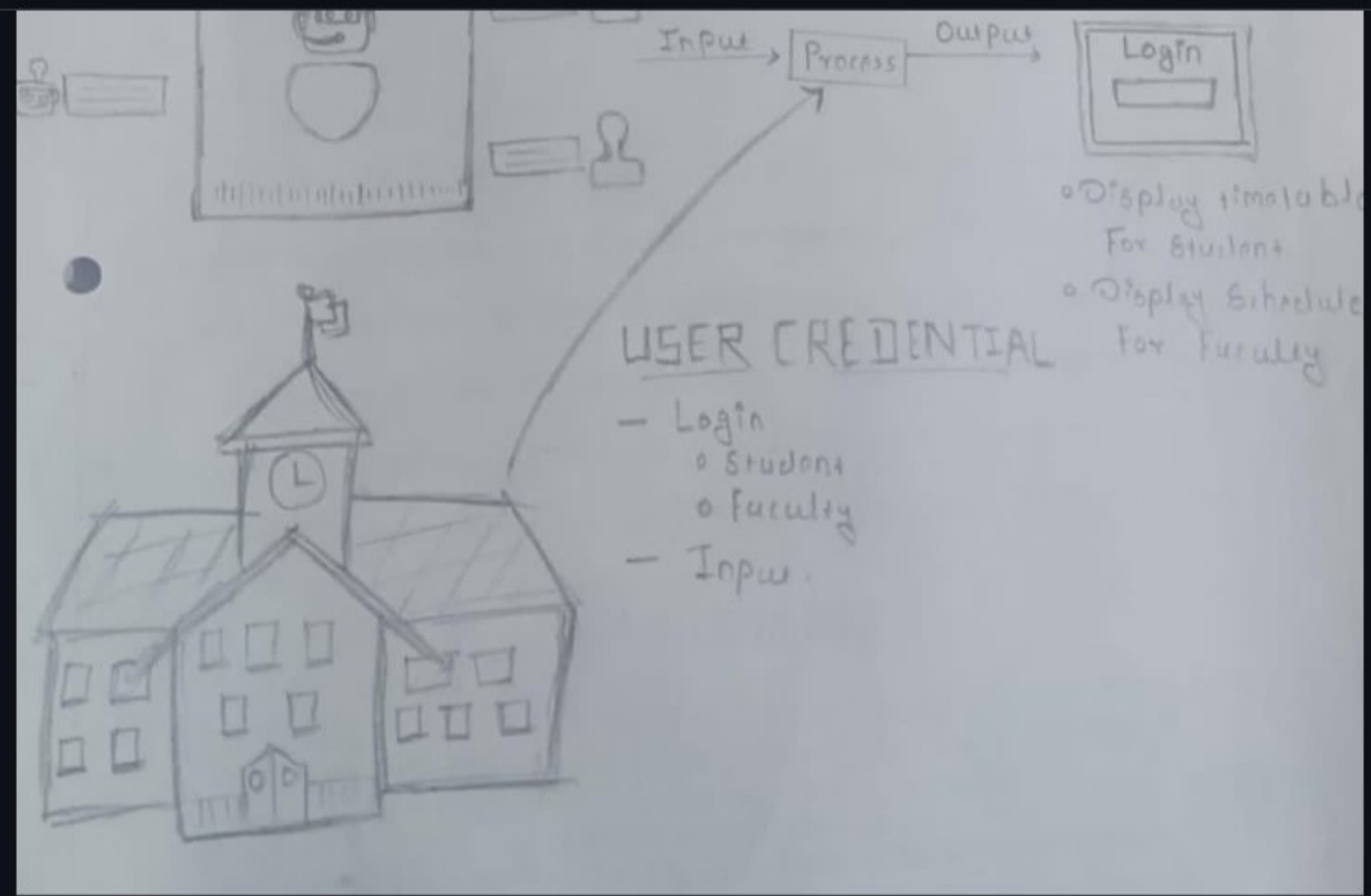
Owner Author



Activate Windows
Go to Settings to activate Windows.

Closed

Analysis #1
srushtihanw opened this issue 1 hour ago · 2 comments



Input --> Process --> Output



Activate Windows
Go to Settings to activate Windows.