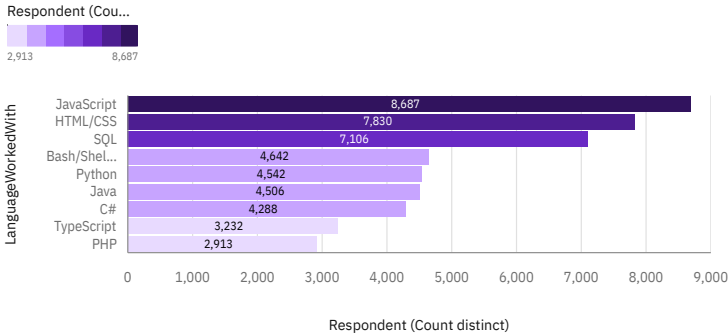
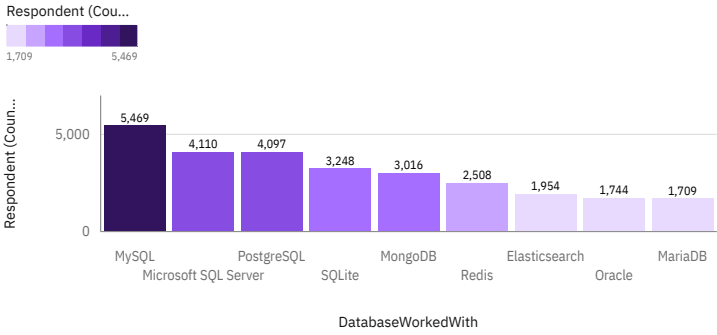


Current Technology Usage

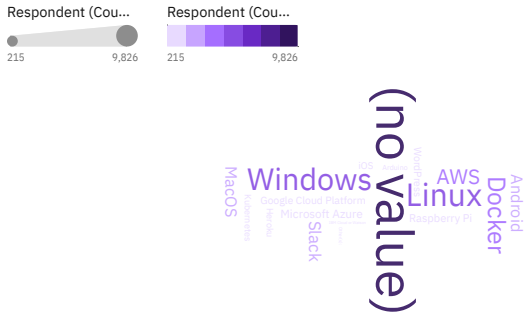
Respondent by LanguageWorkedWith colored by Respondent



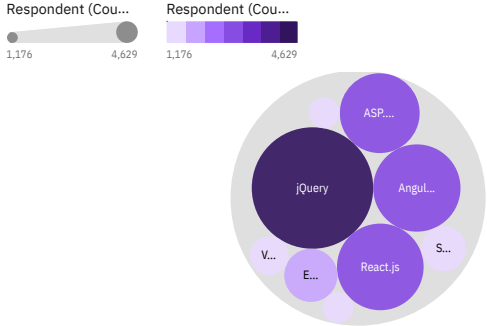
1 Respondent by DatabaseWorkedWith



PlatformWorkedWith colored by Respondent sized by Respondent



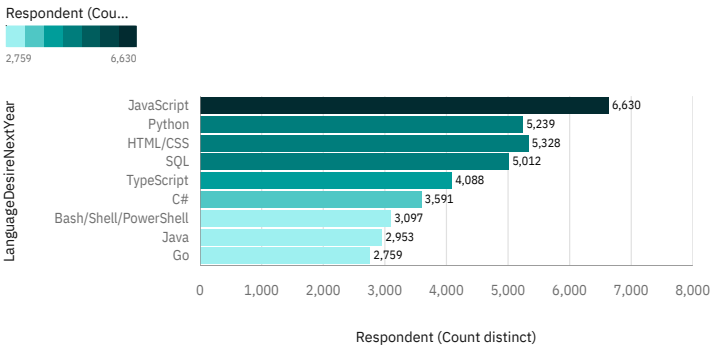
WebFrameWorkedWith hierarchy colored by Respondent and sized by Respondent



Future Technology Trend

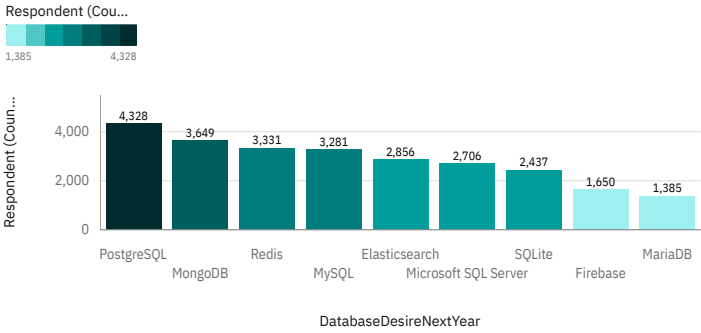
Respondent by LanguageDesireNextYear colored by Respondent

4

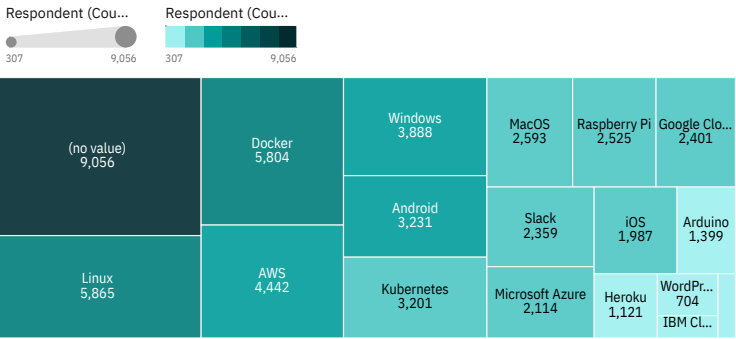


Respondent by DatabaseDesireNextYear colored by Respondent

5

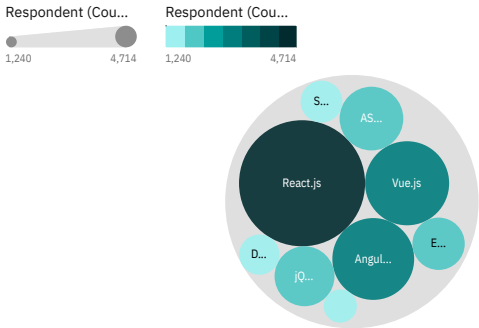


PlatformDesireNextYear hierarchy colored by Respondent and sized by Respondent



WebFrameDesireNextYear hierarchy colored by Respondent and sized by Respondent

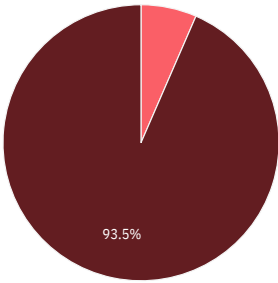
6



Demographics

Respondent by Gender

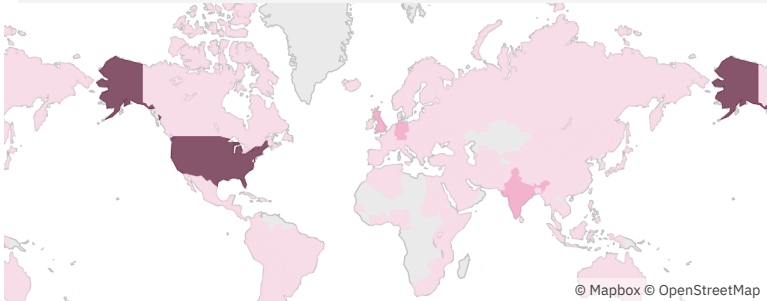
Gender  
Wom... 6.5% Man 93.5%



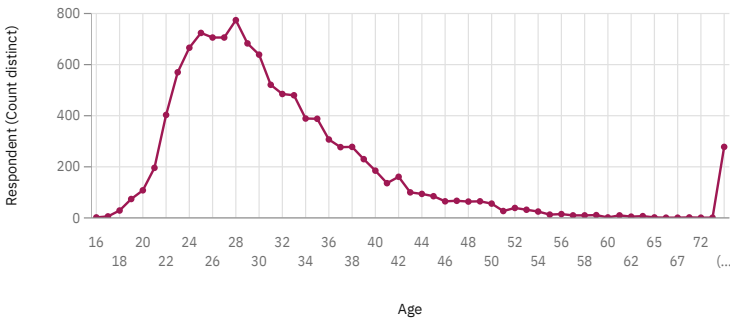
7 Respondent for Country regions

8

Respondent (Cou...  
1 3,058



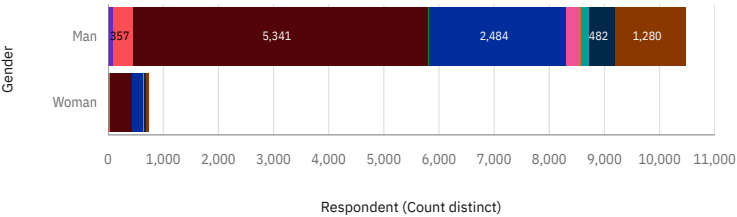
Respondent by Age



9 Respondent by Gender colored by EdLevel

10

EdLevel  
(no value) Associate degree Bachelor's degree (BA, BS, B.Eng....  
I never completed any formal edu... Master's degree (MA, MS, M.Eng.,.... Other doctoral degree (Ph.D, Ed.D....  
Primary/elementary school Professional degree (JD, MD, etc.) Secondary school (e.g. American ...  
Some college/university study wit



**Filter(s) applied to the visualization(s):**

**Widget 1**

LanguageWorkedWith Top 10 by Respondent

**Widget 2**

DatabaseWorkedWith Top 10 by Respondent

**Widget 3**

WebFrameWorkedWith Top 10 by Respondent

**Widget 4**

LanguageDesireNextYear Top 10 by Respondent

**Widget 5**

DatabaseDesireNextYear Top 10 by Respondent

**Widget 6**

WebFrameDesireNextYear Top 10 by Respondent

**Widget 7**

Gender Includes: Woman, Man

**Widget 8**

Gender Includes: Woman, Man

**Widget 9**

Gender Includes: Woman, Man

**Widget 10**

Gender Includes: Woman, Man