

Revenue Opportunities Report

Opportunity overview

Product Code

All



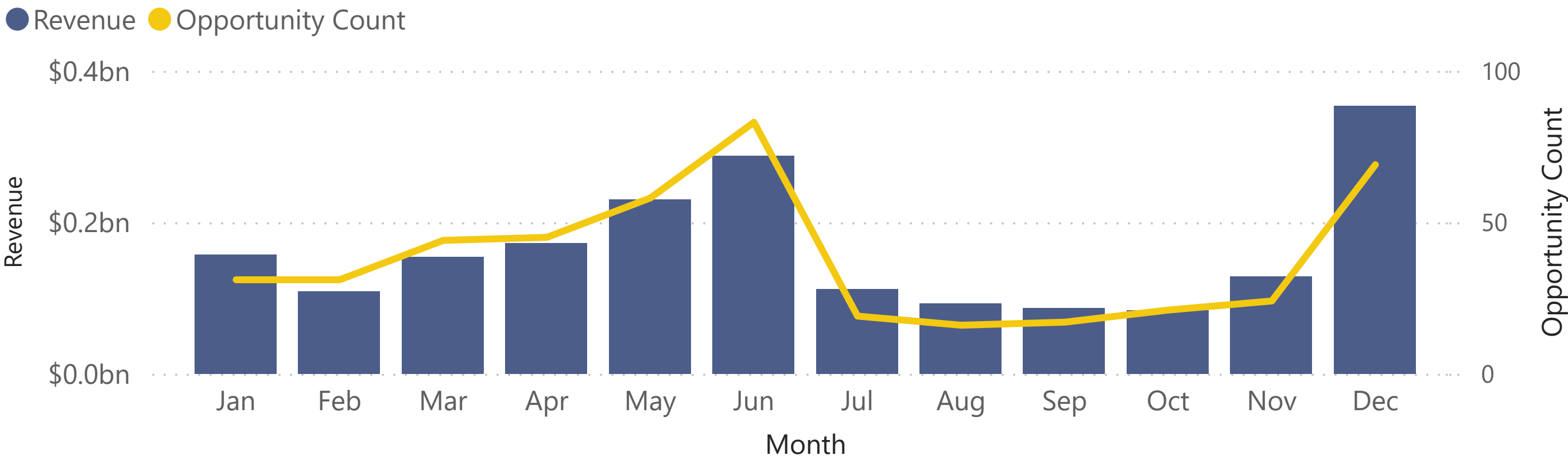
\$1.97bn

Opportunity Revenue


444

Opportunity Count

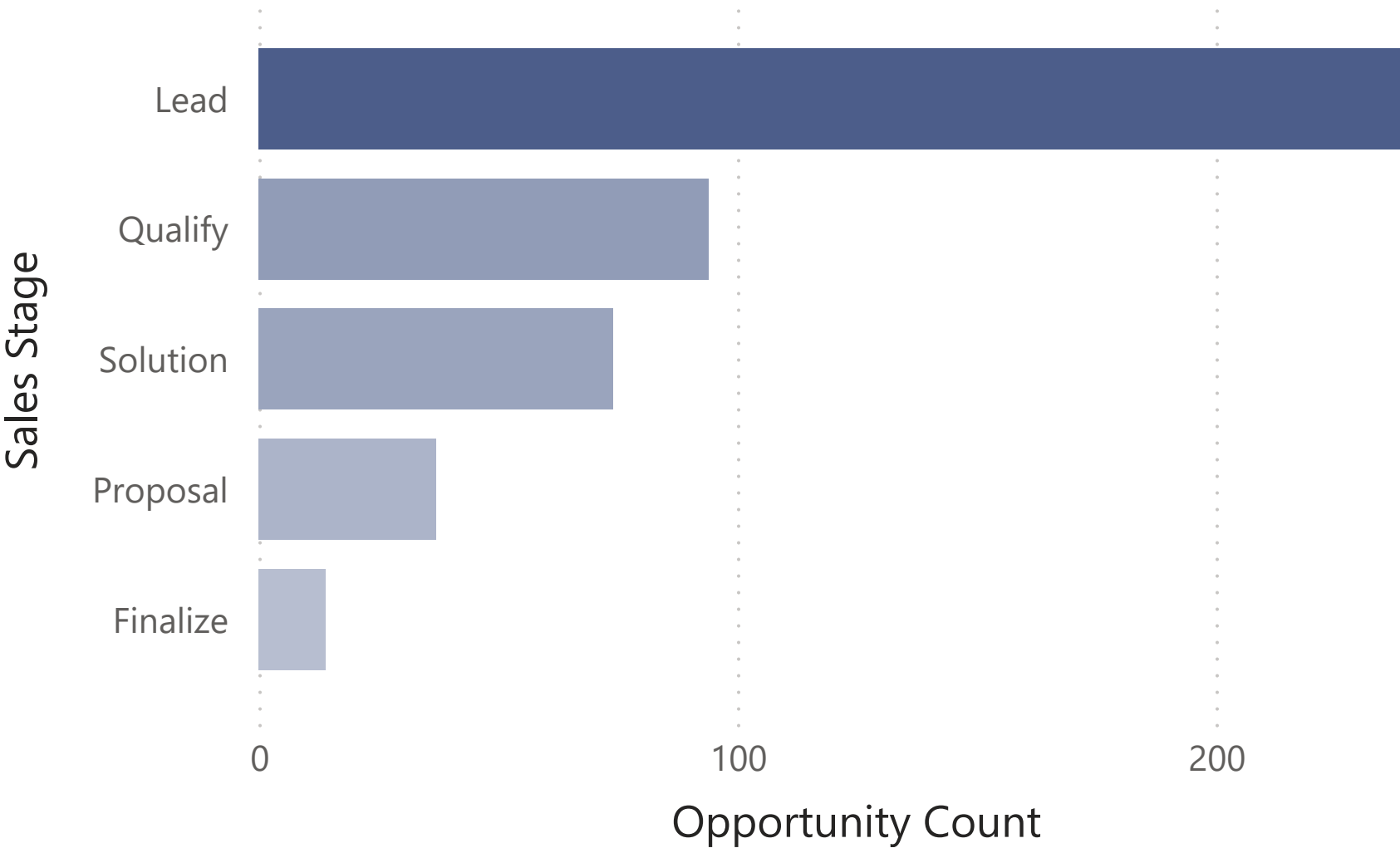
Revenue and Opportunity Count by Month



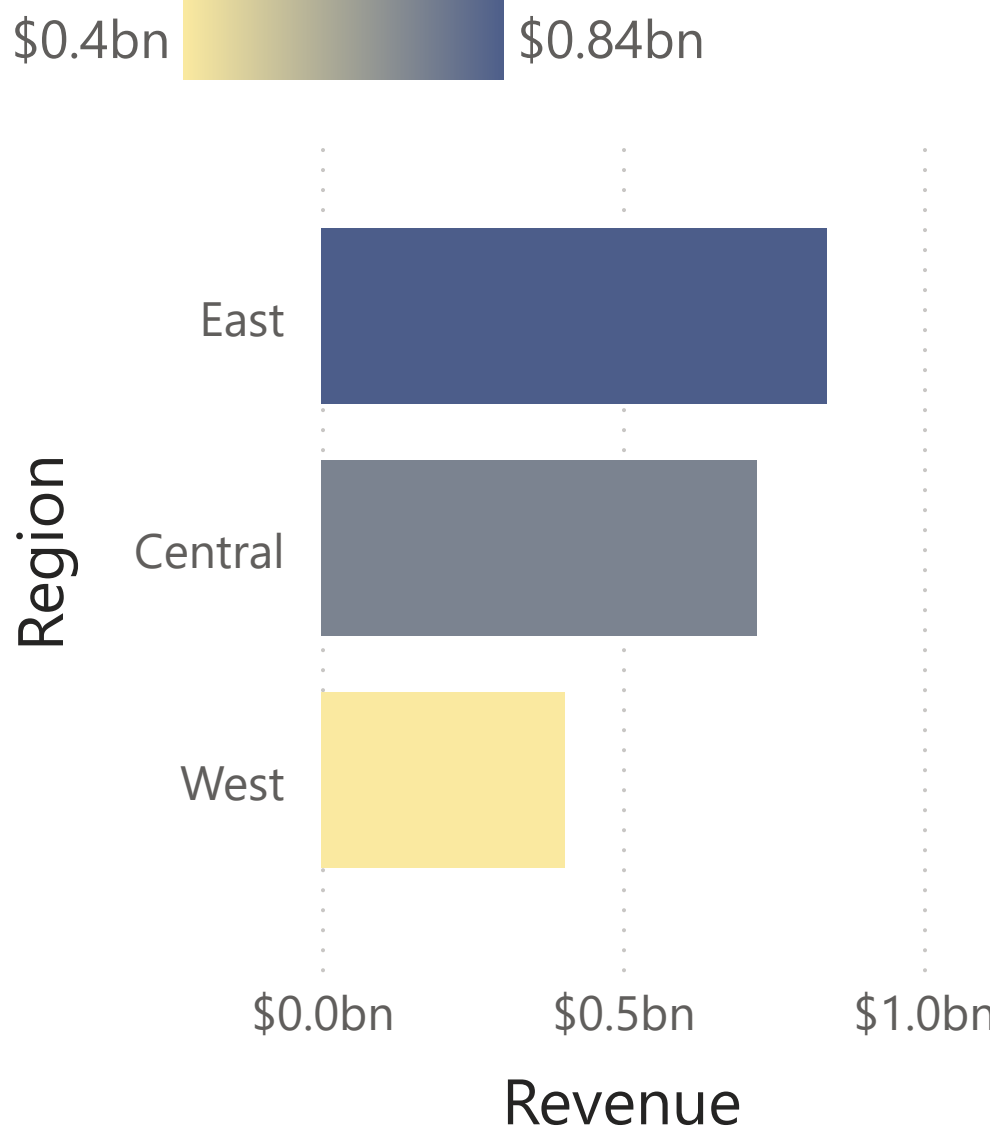
Opportunity Count by Region



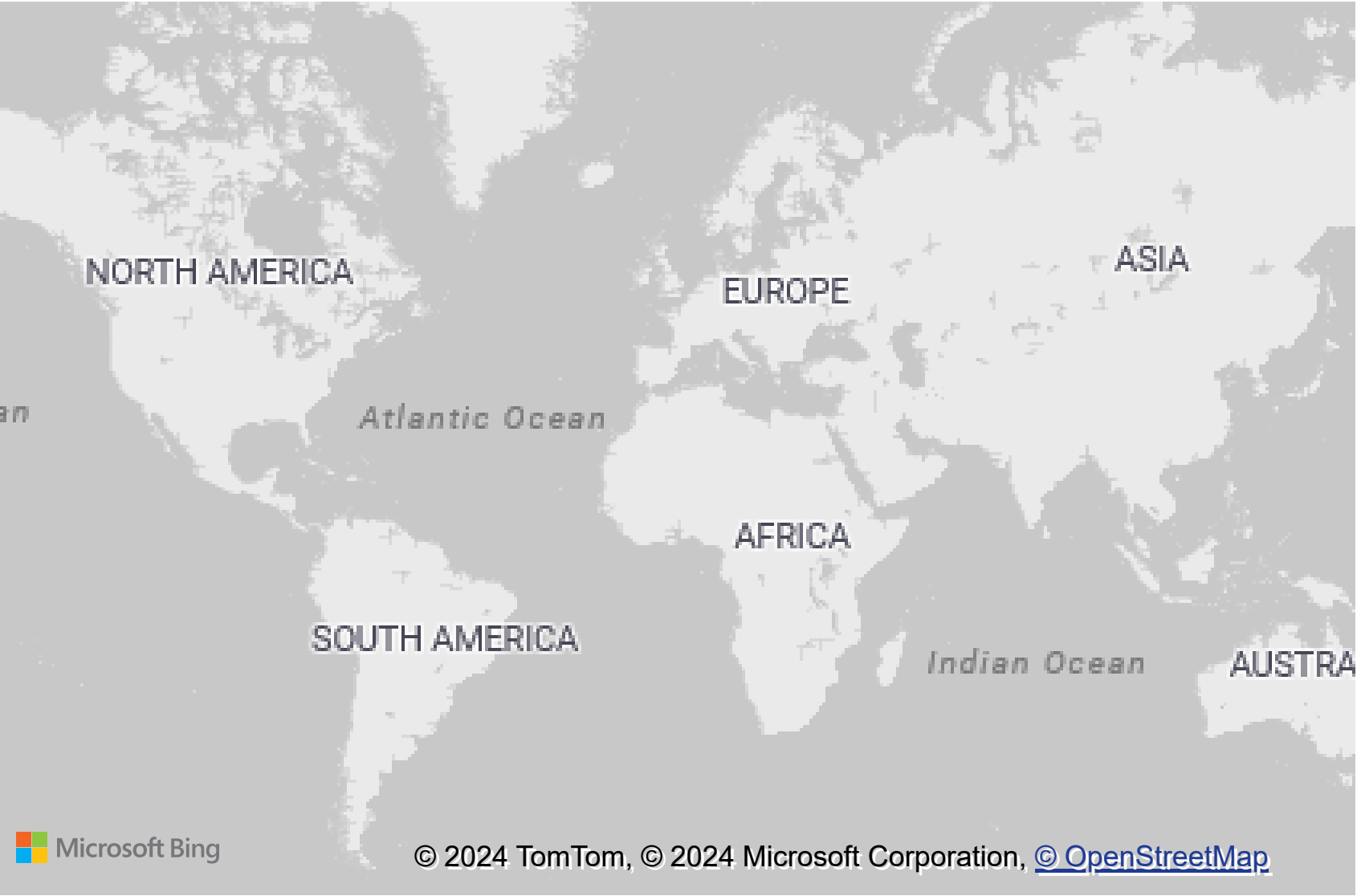
Pipeline by Stage



Revenue by Region and State



Select a State below to enable Drill through



Microsoft Bing

© 2024 TomTom, © 2024 Microsoft Corporation, © OpenStreetMap



Opportunity Size ▲	Region	Partner	Opportunities	Revenue	Factored Revenue	Avg Revenue		
☐ Large	☐ East	biglax	1	\$9,927,599	\$1,985,520	\$9,927,599		
		Damlane	1	\$7,205,496	\$720,550	\$7,205,496		
		Dantech	1	\$10,021,946	\$1,002,195	\$10,021,946		
		Direct	13	\$85,537,471	\$27,444,705	\$6,579,805.4615		
		Free-electronics	1	\$7,236,205	\$2,894,482	\$7,236,205		
		Funcane	1	\$5,904,717	\$590,472	\$5,904,717		
		Hotlane	1	\$7,144,439	\$1,428,888	\$7,144,439		
		Ice-find	1	\$6,171,111	\$617,111	\$6,171,111		
		Jaytam	1	\$6,022,755	\$602,276	\$6,022,755		
		Joblamcon	6	\$51,677,036	\$17,952,715	\$8,612,839.3333		
		Konkdom	2	\$18,211,112	\$2,725,163	\$9,105,556		
		Medfax	1	\$7,012,618	\$701,262	\$7,012,618		
		Quadtex	1	\$9,192,164	\$919,216	\$9,192,164		
		Quofase	1	\$6,312,394	\$2,524,958	\$6,312,394		
		Quotein	1	\$7,027,182	\$702,718	\$7,027,182		
		Songreen	1	\$8,281,658	\$4,968,995	\$8,281,658		
		Sontaxon	23	\$189,496,050	\$36,536,154	\$8,238,958.6957		
		Trioice	1	\$8,640,981	\$1,728,196	\$8,640,981		
		Vaiadocon	1	\$7,499,745	\$2,999,898	\$7,499,745		
		Vivastreet	2	\$16,057,439	\$1,605,744	\$8,028,719.5		
		Zaamphase	1	\$9,067,368	\$3,626,947	\$9,067,368		
				Total	62	\$483,647,486	\$114,278,165	\$7,800,765.9032