



Create ▾

Resources



New to Tableau Public? **Read our step-by-step guide** to getting started on your own data visualisation journey.

Email Campaign\_Analysis by [Shikha Sharma](#)      

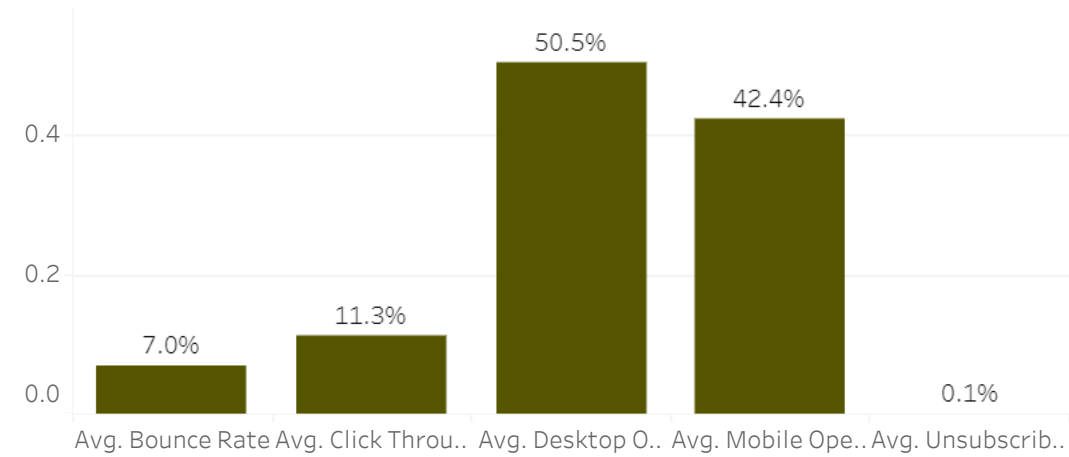
# Email Campaign Overview

## EMAIL CAMPAIGN PARAMETERS

Total S..	Avg. Di..	Avg. Mo..	Avg. Op..	Total U..	Avg. De..	Avg. Cli..	Avg. Bo..
908,557	43.5%	42.4%	48.0%	225,005	50.5%	11.3%	7.0%

## Email Campaign Performance

Campaign : All



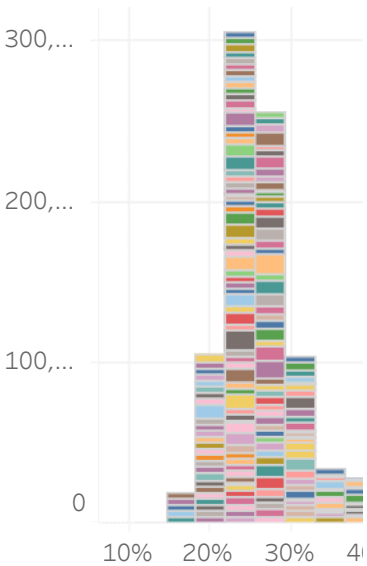
## New Users per email campaign

Campaign Name:All



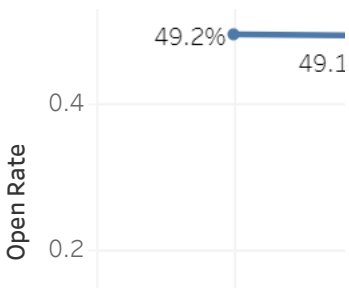
## Email open rate on Co

Campaign Name: All



## Campaign Trend on C

Campaign Name: All



## Details

☆ 0    👁 6

Email Campaign\_Analysis

**Published:** 3  
Jul 2023

**Updated:** 6 Jul  
2023

English (UK)

[System Status](#) [Blog](#) [FAQs](#) [About](#) [Tableau Products](#) [Careers](#) [Contact Us](#)

[LEGAL](#) [PRIVACY](#) [DATA POLICY](#) [UNINSTALL](#) [COOKIE PREFERENCES](#) [YOUR PRIVACY CHOICES](#)



© 2023 TABLEAU SOFTWARE, LLC, A SALESFORCE COMPANY. ALL RIGHTS RESERVED.