

# Cucumber Report

Mar 17, 2025, 7:15:06 PM

Start : Mar 17, 7:14:36.928 PM

End : Mar 17, 7:15:04.960 PM

Duration : 28.032 s

Features

Scenarios

Steps

PASSED - 0  
FAILED - 1  
SKIPPED - 0

PASSED - 0  
FAILED - 2  
SKIPPED - 0

PASSED - 4  
FAILED - 2  
SKIPPED - 4




Feature		Scenario				Step			
Name	Duration	T	P	F	S	T	P	F	S
<u>Register New OAuth2 Application Feature</u>	28.032 s	2	0	2	0	10	4	2	4

#	Feature Name	Scenario Name
1	<u>Register New OAuth2 Application Feature</u>	<u>Register New OAuth2 scenario with different set of data</u>
2		<u>Register New OAuth2 scenario with different set of data</u>





#	Feature Name	T	P	F	S	Duration
1	<u>Register New OAuth2 Application Feature</u>	2	0	2	0	28.032 s

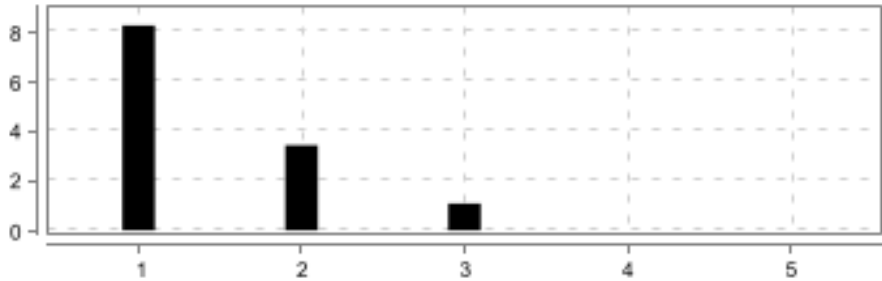



#	Feature Name	Scenario Name	T	P	F	S	Duration
1	<u>Register New OAuth2 Application Feature</u>	<u>Register New OAuth2 scenario with different set of data</u>	5	2	1	2	15.342 s
2		<u>Register New OAuth2 scenario with different set of data</u>	5	2	1	2	12.645 s

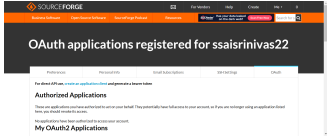
## Register New OAuth2 Application Feature

<b>FAILED</b>	<b>DURATION - 28.032 s</b>	Scenarios Total - 2 Pass - 0 Fail - 2 Skip - 0		Steps Total - 10 Pass - 4 Fail - 2 Skip - 4	
/ 7:14:36.928 PM // 7:15:04.960 PM /					

## Register New OAuth2 scenario with different set of data

<b>FAILED</b>	<b>DURATION - 15.342 s</b>		Steps Total - 5 Pass - 2 Fail - 1 Skip - 2	
/ 7:14:36.939 PM // 7:14:52.281 PM /				
Register New OAuth2 Application Feature				

#	Step / Hook Details	Status	Duration	
1	Given user has already logged in to application	PASSED	8.261 s	
	username			password
	ssaisrinivas22			\$Ss9704312287
2	Given user navigates to OAuth2 page	PASSED	3.437 s	
3	When user fills the form from given sheetname "OauthRegistration" and rownumber 0	FAILED	1.089 s	
	<div>org.openqa.selenium.NoSuchElementException: no such element: Unable to locate element: {"method":"xpath","selector":"//input[@name='application_name'][@tabindex='6']"} (Session info: chrome=134.0.6998.89) For documentation on this error, please visit: https://www.selenium.dev/documentation/webdriver/troubleshooting/errors#no-such-element-exception Build info: version: '4.29.0', revision: '5fc1ec94cb' System info: os.name: 'Windows 11', os.arch: 'amd64', os.version: '10.0', java.version: '17.0.7' Driver info: org.openqa.selenium.chrome.ChromeDriver Command: [b6f82cc5f0bcf0dc55d8918857c2fb3b, findElement {using=xpath, value=//input[@name='application_name'][@tabindex='6']}] Capabilities {acceptInsecureCerts: false, browserName: chrome, browserVersion: 134.0.6998.89, chrome: {chromedriverVersion: 134.0.6998.88 (7e3d5c978c6d..., userDataDir: C:\Users\ssais\AppData\Loca...}, fedcm:accounts: true, goog:chromeOptions: {debuggerAddress: localhost:49364}, networkConnectionEnabled: false, pageLoadStrategy: normal, platformName: windows, proxy: Proxy(), se:cdp: ws://localhost:49364/devtoo..., se:cdpVersion: 134.0.6998.89, setWindowRect: true, strictFileInteractability: false, timeouts: {implicit: 0, pageLoad: 300000, script: 30000}, unhandledPromptBehavior: dismiss and notify, webauthn:extension:credBlob: true, webauthn:extension:largeBlob: true, webauthn:extension:minPinLength: true, webauthn:extension:prf: true, webauthn:virtualAuthenticators: true} Session ID: b6f82cc5f0bcf0dc55d8918857c2fb3b</div> <div>at java.base/jdk.internal.reflect.NativeConstructorAccessorImpl.newInstance0(Native Method)</div>			

#	Step / Hook Details	Status	Duration
	<pre> at java.base/jdk.internal.reflect.NativeConstructorAccessorImpl.newInstance(NativeConstructorAccessorImpl.java:77) at java.base/jdk.internal.reflect.DelegatingConstructorAccessorImpl.newInstance(DelegatingConstructorAccessorImpl.java:45) at java.base/java.lang.reflect.Constructor.newInstanceWithCaller(Constructor.java:499) at java.base/java.lang.reflect.Constructor.newInstance(Constructor.java:480) at org.openqa.selenium.remote.ErrorCodec.decode(ErrorCodec.java:167) at org.openqa.selenium.remote.codec.w3c.W3CHttpResponseCodec.decode(W3CHttpResponseCodec.java:138) at org.openqa.selenium.remote.codec.w3c.W3CHttpResponseCodec.decode(W3CHttpResponseCodec.java:50) at org.openqa.selenium.remote.HttpCommandExecutor.execute(HttpCommandExecutor.java:215) at org.openqa.selenium.remote.service.DriverCommandExecutor.invokeExecute(DriverCommandExecutor.java:216) at org.openqa.selenium.remote.service.DriverCommandExecutor.execute(DriverCommandExecutor.java:174) at org.openqa.selenium.remote.RemoteWebDriver.execute(RemoteWebDriver.java:545) at org.openqa.selenium.remote.ElementLocation\$ElementFinder\$2.findElement(ElementLocation.java:165) at org.openqa.selenium.remote.ElementLocation.findElement(ElementLocation.java:59) at org.openqa.selenium.remote.RemoteWebDriver.findElement(RemoteWebDriver.java:368) at org.openqa.selenium.remote.RemoteWebDriver.findElement(RemoteWebDriver.java:362) at com.pageObjects.OauthRegistrationPage.fillOauthRegistrationForm(OauthRegistrationPage.java:35) at steps.OauthRegistrationStepDefinition.user_fills_the_form_from_given_sheetname_and_rownumber(OauthRegistrationStepDefinition.java:44) at ?.user fills the form from given sheetname "OauthRegistration" and rownumber 0(file:///C:/Users/ssais/git/CucumberSeleniumPOMDemo/CucumberSeleniumPOMDemo/src/test/resources/features/OauthRegistration.feature:10) * Not displayable characters are replaced by '?'. </pre>		
4	And user clicks on send button	SKIPPED	0.000 s
5	Then it shows a successful message "OAuth2 Client registered"	SKIPPED	0.000 s
	AFTER - ApplicationHooks.ApplicationHooks.tearDown(io.cucumber.java.Scenario)	PASSED	0.188 s
	Register_New_OAuth2_scenario_with_different_set_of_data		
			

**Register New OAuth2 scenario with different set of data**

<div>FAILED</div> <div>DURATION - 12.645 s</div>		<div><table><thead><tr><th>Step</th><th>Duration (s)</th></tr></thead><tbody><tr><td>1</td><td>7.407</td></tr><tr><td>2</td><td>3.405</td></tr><tr><td>3</td><td>0.079</td></tr><tr><td>4</td><td>0</td></tr><tr><td>5</td><td>0</td></tr></tbody></table></div>	Step	Duration (s)	1	7.407	2	3.405	3	0.079	4	0	5	0	<div>Steps</div> <div>Total - 5</div> <div>Pass - 2</div> <div>Fail - 1</div> <div>Skip - 2</div>	<div><div>5</div></div>
Step	Duration (s)															
1	7.407															
2	3.405															
3	0.079															
4	0															
5	0															
<div>/ 7:14:52.315 PM // 7:15:04.960 PM /</div>																
<div>Register New OAuth2 Application Feature</div>																

#	Step / Hook Details	Status	Duration	
1	Given user has already logged in to application	PASSED	7.407 s	
	username			password
	ssaisrinivas22			\$Ss9704312287
2	Given user navigates to OAuth2 page	PASSED	3.405 s	
3	When user fills the form from given sheetname "OauthRegistration" and rownumber 1	FAILED	0.079 s	
	<div>org.openqa.selenium.NoSuchElementException: no such element: Unable to locate element: {"method":"xpath","selector":"/input[@name='application_name'][@tabindex='6']"} (Session info: chrome=134.0.6998.89) For documentation on this error, please visit: https://www.selenium.dev/documentation/webdriver/troubleshooting/errors#no-such-element-exception Build info: version: '4.29.0', revision: '5fc1ec94cb' System info: os.name: 'Windows 11', os.arch: 'amd64', os.version: '10.0', java.version: '17.0.7' Driver info: org.openqa.selenium.chrome.ChromeDriver Command: [0330d5210eadaed0e4f4ed012aefae0c, findElement {using=xpath, value=/input[@name='application_name'][@tabindex='6']}] Capabilities {acceptInsecureCerts: false, browserName: chrome, browserVersion: 134.0.6998.89, chrome: {chromedriverVersion: 134.0.6998.88 (7e3d5c978c6d..., userDataDir: C:\Users\ssais\AppData\Loca...}, fedcm:accounts: true, goog:chromeOptions: {debuggerAddress: localhost:49680}, networkConnectionEnabled: false, pageLoadStrategy: normal, platformName: windows, proxy: Proxy(), se:cdp: ws://localhost:49680/devtoo..., se:cdpVersion: 134.0.6998.89, setWindowRect: true, strictFileInteractability: false, timeouts: {implicit: 0, pageLoad: 300000, script: 30000}, unhandledPromptBehavior: dismiss and notify, webauthn:extension:credBlob: true, webauthn:extension:largeBlob: true, webauthn:extension:minPinLength: true, webauthn:extension:prf: true, webauthn:virtualAuthenticators: true} Session ID: 0330d5210eadaed0e4f4ed012aefae0c</div> <div>at java.base/jdk.internal.reflect.NativeConstructorAccessorImpl.newInstance0(Native Method)</div> <div>at java.base/jdk.internal.reflect.NativeConstructorAccessorImpl.newInstance(NativeConstructorAccessorImpl.java:77)</div> <div>at java.base/jdk.internal.reflect.DelegatingConstructorAccessorImpl.newInstance(DelegatingConstructorAccessorImpl.java:45)</div> <div>at java.base/java.lang.reflect.Constructor.newInstanceWithCaller(Constructor.java:499)</div> <div>at java.base/java.lang.reflect.Constructor.newInstance(Constructor.java:480)</div> <div>at org.openqa.selenium.remote.ErrorCodec.decode(ErrorCodec.java:167)</div> <div>at org.openqa.selenium.remote.codec.w3c.W3CHttpResponseCodec.decode(W3CHttpResponseCodec.java:138)</div> <div>at org.openqa.selenium.remote.codec.w3c.W3CHttpResponseCodec.decode(W3CHttpResponseCodec.java:50)</div> <div>at org.openqa.selenium.remote.HttpCommandExecutor.execute(HttpCommandExecutor.java:215)</div> <div>at org.openqa.selenium.remote.service.DriverCommandExecutor.invokeExecute(DriverCommandExecutor.java:216)</div> <div>at org.openqa.selenium.remote.service.DriverCommandExecutor.execute(DriverCommandExecutor.java:174)</div> <div>at org.openqa.selenium.remote.RemoteWebDriver.execute(RemoteWebDriver.java:545)</div> <div>at org.openqa.selenium.remote.ElementLocation\$ElementFinder\$2.findElement(ElementLocation.java:165)</div>			



#	Step / Hook Details	Status	Duration
	<p>at org.openqa.selenium.remote.ElementLocation.findElement(ElementLocation.java:59)</p> <p>at org.openqa.selenium.remote.RemoteWebDriver.findElement(RemoteWebDriver.java:368)</p> <p>at org.openqa.selenium.remote.RemoteWebDriver.findElement(RemoteWebDriver.java:362)</p> <p>at com.pageObjects.OauthRegistrationPage.fillOauthRegistrationForm(OauthRegistrationPage.java:35)</p> <p>at steps.OauthRegistrationStepDefinition.user_fills_the_form_from_given_sheetname_and_rownumber(OauthRegistrationStepDefinition.java:44)</p> <p>at ?.user fills the form from given sheetname "OauthRegistration" and rownumber 1(file:///C:/Users/ssais/git/CucumberSeleniumPOMDemo/CucumberSeleniumPOMDemo/src/test/resources/features/OauthRegistration.feature:10)</p> <p>* Not displayable characters are replaced by '?'.</p>		
4	And user clicks on send button	SKIPPED	0.000 s
5	Then it shows a successful message "OAuth2 Client registered"	SKIPPED	0.000 s
	AFTER - ApplicationHooks.ApplicationHooks.tearDown(io.cucumber.java.Scenario)	PASSED	0.165 s
	Register_New_OAuth2_scenario_with_different_set_of_data		
	