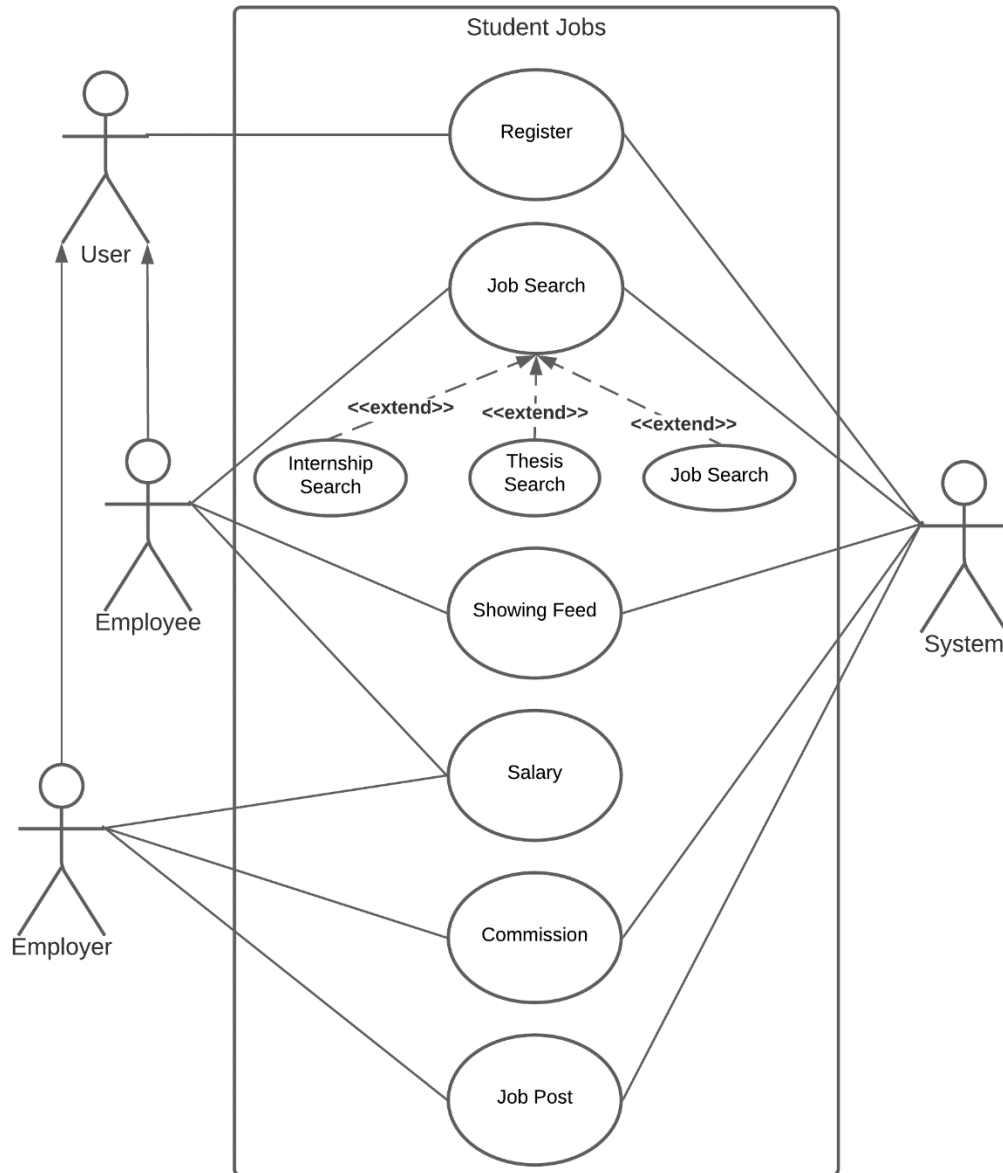



Student Jobs
Group 6

Used Case Diagram



Student Jobs
Group 6


Mock Design



Student Jobs

Group 6


Log In

 **STUDENT JOBS**

Are you searching job or hiring?

Log in

Sign Up

 **STUDENT JOBS**

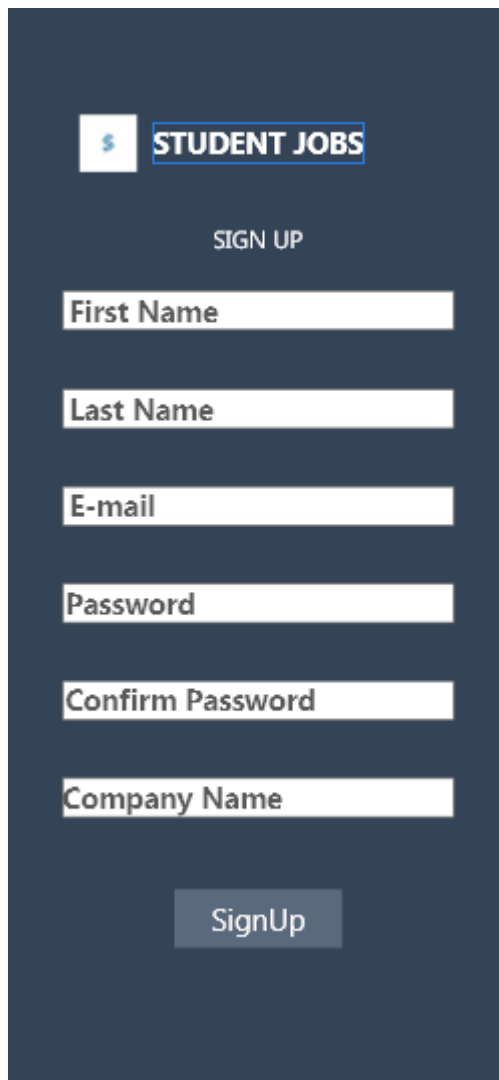
Are you searching job or hiring?

Employer


Employee

Student Jobs
Group 6

Employer



The Employer Sign Up form is a dark blue vertical rectangle. At the top left is a white square icon with a blue dollar sign, followed by the text 'STUDENT JOBS' in white. Below this is the text 'SIGN UP' in white. The form contains six white input fields with labels: 'First Name', 'Last Name', 'E-mail', 'Password', 'Confirm Password', and 'Company Name'. At the bottom is a grey button with the text 'SignUp' in white.

 **STUDENT JOBS**

SIGN UP

First Name

Last Name

E-mail

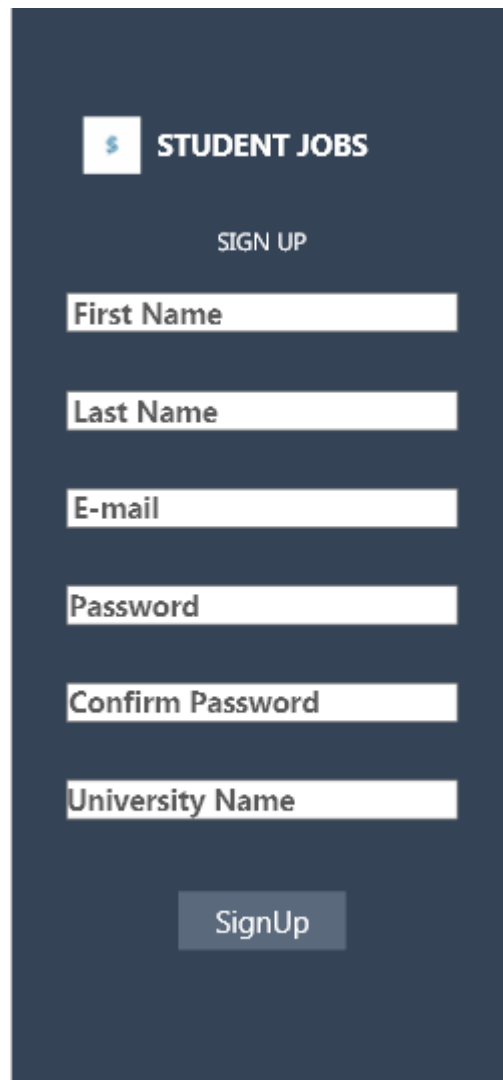
Password

Confirm Password


Company Name

SignUp

Employee



The Employee Sign Up form is a dark blue vertical rectangle. At the top left is a white square icon with a blue dollar sign, followed by the text 'STUDENT JOBS' in white. Below this is the text 'SIGN UP' in white. The form contains five white input fields with labels: 'First Name', 'Last Name', 'E-mail', 'Password', 'Confirm Password', and 'University Name'. At the bottom is a grey button with the text 'SignUp' in white.

 **STUDENT JOBS**

SIGN UP

First Name

Last Name

E-mail

Password


Confirm Password

University Name

SignUp

Student Jobs
Group 6

Employee



Empolyee

