

USER

MANUAL

DOCUMENT

SURAJ MAHESH SHETTY – 12/04/2017

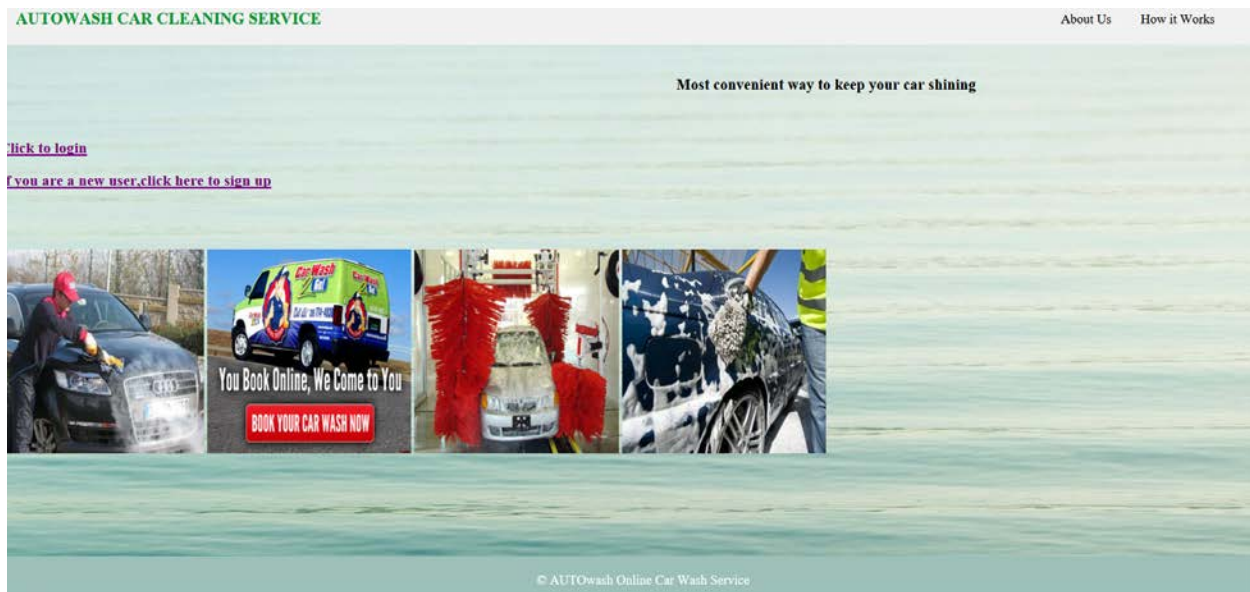
Table of Contents

IF YOU ARE A USER.....	2
Step 1: Select 'Click to login'	2
Step 2: Provide username and password and click on 'Login'	2
Step 3: Select among different options.....	3
Step 4: If selected 'According to type of car' – SUV/MUV.....	3
Step 5: Provide the phone number and click order.	4
Step 6: An email will be sent to your email id and thank you page will be displayed. For further details on payment	4
Step 7: If selected, 'According to max amount' in step 4, provide the range(max) in the next page and hit 'submit'.	5
Step 8: Based on the max value, details will be displayed and follow same steps as 5-6	5
Step 9: If selected, 'According to max time' in step 4, provide the range(max) in the next page and hit 'submit'.	6
Step 10: Based on the max value, details will be displayed and follow same steps as 5-6	6
Step 11: If selected, 'List all options' in step 4, follow steps 5-6.	7
IF YOU ARE NOT A USER	8
Step 1: Select 'If you are a new user, click here to sign up'	8
Step 2: Provide name, email id, password and click on 'Sign up'	8
IF YOU ARE AN ADMIN	09
Step 1: View all Entries made by users.	09

USER

Step 1 : Select 'Click to login

,



Step 2: Provide username and password and click on 'Login' (all user passwords are encrypted).

,



Step 3: Select among different options.



Step 4: If selected 'According to type of car'. Select SUV/MUV in next



Step 5: all SUV/MUV entries are show with price and time required, now enter phone number and order, phone number and one complete entry will be entered into the database.

AUTOWASH ONLINE CAR CLEANING SERVICE

[«Back to the Main Page](#)

Center Name	Car type	Time required (IN MINUTES)	Amount Required (IN \$)	Phone Number
HUNTERSVILLE - AWASH	SUV	20	25	<input type="text" value="7044304754"/> <input type="button" value="Order"/>
HARRIS TEETER - AWASH	SUV	10	35	<input type="text"/> <input type="button" value="Order"/>
UPTOWN - AWASH	SUV	15	15	<input type="text"/> <input type="button" value="Order"/>



© AUTOWash Online Car Wash Service

Hello, suraj
[Logout](#)

Step 6: After clicking on order, an email will be sent to your email id and thank you page will be displayed. For further details on payment and address auto wash personal will phone/email you.

AUTOWASH ONLINE CAR CLEANING SERVICE

[«Back to the Main Page](#)

Hello, suraj
[Logout](#)

Thanks for showing your interest in Autowash. We have your information. Our team will approach you by phone & email regarding your pickup address :)



© AUTOWash Online Car Wash Service

Step 7: If selected, 'According to total amount required' in step 4, provide the (max) value in the next page and hit 'submit'.

AUTOWASH ONLINE CAR CLEANING SERVICE

[Back to the Main Page](#)

ENTER YOUR MAX BUDGET FOR WASH	MAX VALUE
The Center should have amount required less than (in \$):	<input type="text" value="20"/>
	<input type="button" value="Submit"/>

Hello, suraj

[Logout](#)



© AUTOWash Online Car Wash Service

Step 8: Based on the max value, all washes lesser or =, then that amount are displayed and follow same steps as 5-6

AUTOWASH ONLINE CAR CLEANING SERVICE

[Back to the Main Page](#)

Center Name	Car type	Time required (IN MINUTES)	Amount Required (IN \$)	Phone Number
HUNTERSVILLE - AWASH	SEDAN	15	15	<input type="text"/> <input type="button" value="Order"/>
HARRIS TEETER - AWASH	SEDAN	25	13	<input type="text"/> <input type="button" value="Order"/>
HARRIS TEETER - AWASH	HATCHBACK	40	10	<input type="text"/> <input type="button" value="Order"/>
UPTOWN - AWASH	SUV	15	15	<input type="text"/> <input type="button" value="Order"/>

Hello, suraj

[Logout](#)







© AUTOWash Online Car Wash Service

Step 9: If selected, 'According to max total time' in step 4, provide the (max) time value in the next page and hit 'submit'.

AUTOWASH ONLINE CAR CLEANING SERVICE

[Back to the Main Page](#)

ENTER YOUR MAX ALLOWED TIME FOR WASH	MAX VALUE
The Center should have wash time less than (in mins):	<input type="text" value="25"/>
	<input type="button" value="Submit"/>



© AUTOWash Online Car Wash Service

Hello, suraj

[Logout](#)

Step 10: Based on the max value, all washes lesser or =, than that time are displayed and follow same steps as 5-6

AUTOWASH ONLINE CAR CLEANING SERVICE

[Back to the Main Page](#)

Center Name	Car type	Time required (IN MINUTES)	Amount Required (IN \$)	Phone Number
HUNTERSVILLE - AWASH	SUV	20	25	<input type="text"/> <input type="button" value="Order"/>
HUNTERSVILLE - AWASH	SEDAN	15	15	<input type="text"/> <input type="button" value="Order"/>
HARRIS TEETER - AWASH	SUV	10	35	<input type="text"/> <input type="button" value="Order"/>
UPTOWN - AWASH	SUV	15	15	<input type="text"/> <input type="button" value="Order"/>



© AUTOWash Online Car Wash Service

Hello, suraj

[Logout](#)

Step 11: If selected, 'List all available slots' in step 4, follow steps 5-6.

AUTOWASH ONLINE CAR CLEANING SERVICE

[Back to the Main Page](#)

Center Name	Car type	Time required (IN MINUTES)	Amount Required (IN \$)	Phone Number
HUNTERSVILLE - AWASH	SUV	20	25	<input type="text" value="7044304754"/> <input type="button" value="Order"/>
HUNTERSVILLE - AWASH	SEDAN	15	15	<input type="text"/> <input type="button" value="Order"/>
HARRIS TEETER - AWASH	SUV	10	35	<input type="text"/> <input type="button" value="Order"/>
HARRIS TEETER - AWASH	SEDAN	25	13	<input type="text"/> <input type="button" value="Order"/>
HARRIS TEETER - AWASH	HATCHBACK	40	10	<input type="text"/> <input type="button" value="Order"/>
DOWNTOWN - AWASH	RV	90	80	<input type="text"/> <input type="button" value="Order"/>
UPTOWN - AWASH	SUV	15	15	<input type="text"/> <input type="button" value="Order"/>

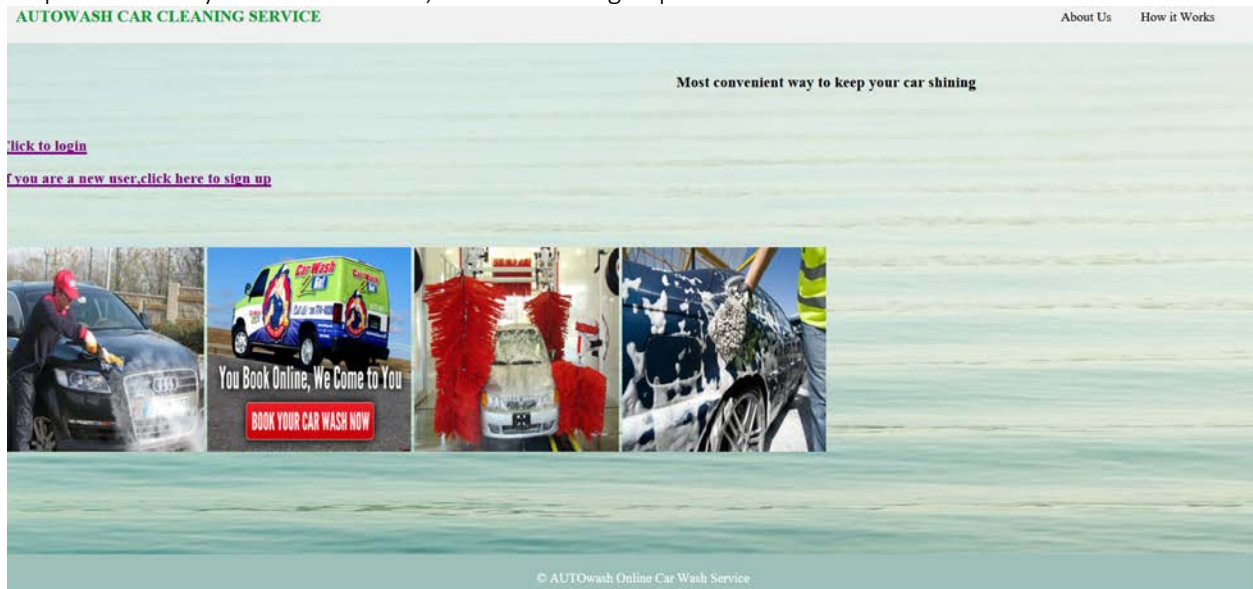
Hello, suraj

[Logout](#)



IF YOU ARE NOT A USER

Step 1: Select 'If you are a new user, click here to sign up'



Step 2: Provide name, email id, password and click on 'sign up', will be logged in and same steps as 3-11.
(all user passwords are encrypted)

The screenshot shows the sign-up page of the AUTOWASH ONLINE CAR CLEANING SERVICE. At the top, the text "AUTOWASH ONLINE CAR CLEANING SERVICE" is displayed in green. Below this, there is a link for "Back to the Home Page". The sign-up form consists of four input fields: "Name:", "Email:", "Password:", and "Re-Enter:". Below the form is a "Sign Up" button. At the bottom, there is a banner with four images: a car being washed by a person, a car wash van, a car being washed by a red brush, and a car being washed by a blue brush. The text "You Book Online, We Come to You" and "BOOK YOUR CAR WASH NOW" is overlaid on the banner.

IF YOU ARE AN ADMIN

Step 1: View all Purchase entries. After logging in all purchase entries made by users are displayed, and once wash has been successfully done, admin can click on amount received and will update in database as amount received.

AUTOWASH ONLINE CAR CLEANING SERVICE

Organization Name	Name of the customer	Email	Action
HUNTERSVILLE - AWASH	suraj	ashett11@uncc.edu	Amount received

Hello, admin
[Logout](#)



© AUTOWash Online Car Wash Service