

# Data Visualization

Category

Office Supplies

City

All

Shipment Mode

Standard Class

Customer Name

All

Product Name

All

Profit by Quant and Region

30.50K

Goal: 4398 (+593.52%)

Segment

All

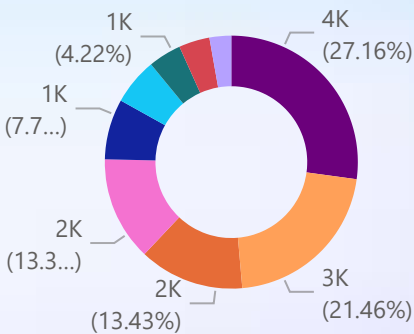
Total Quantity

14K

Sub Category

All

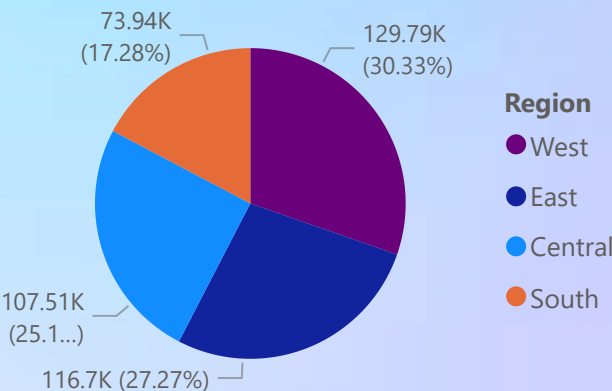
Quantity and Category




Sub-Category

- Binders
- Paper
- Art
- Storage
- Appliances
- Labels
- Fasteners
- Envelopes
- Supplies

Sum of Sales by Region and Person



Sales Per Region



Total Sales

3638

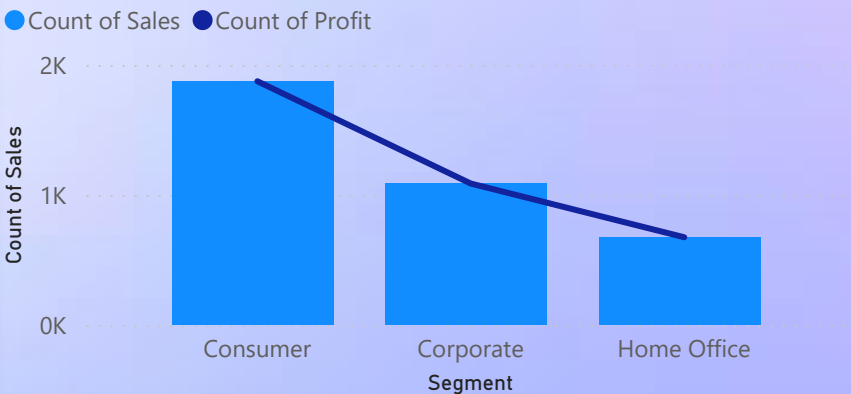
Profit

70.60K

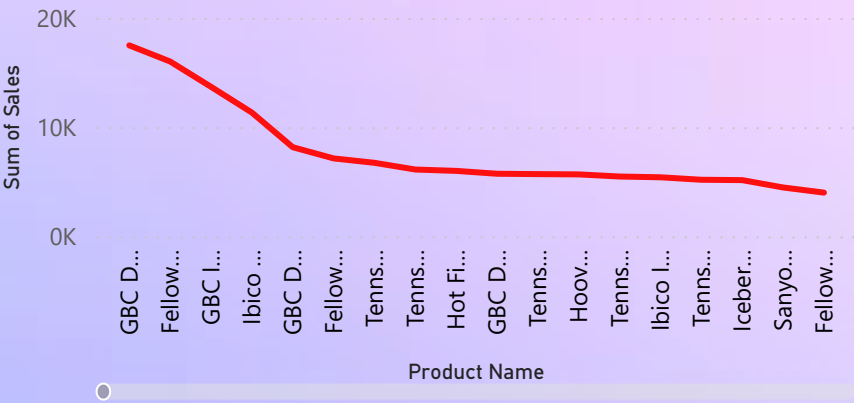
Region

4

Profit By Segment



Sales by Product



Sum of Profit and Sum of Quantity by Region

