

Credit Card Customer Report

Revenue

57M

Income

588M

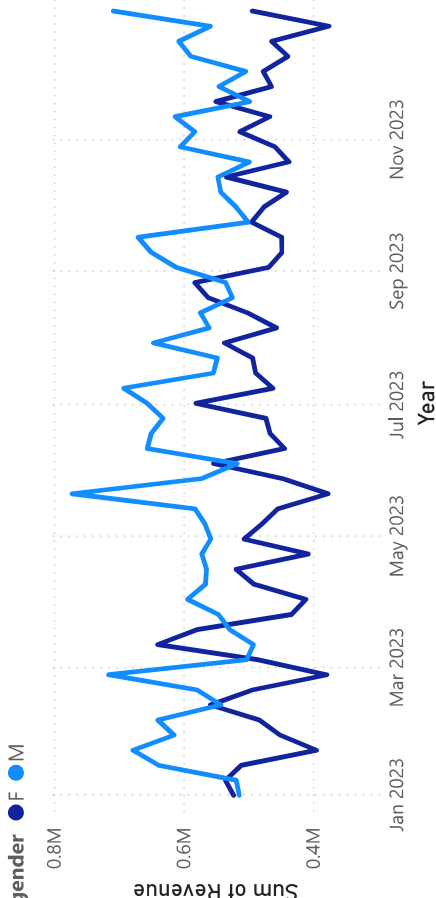
Total Interest

7.98M

CSS


3.19

Sum of Revenue by Year, Month, Day and gender



week_start_date

All

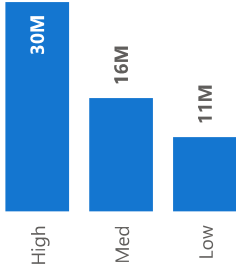


Gold Silver Blue Platinum

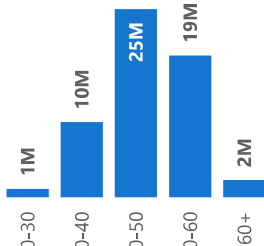
Low Med High

customer_job	Revenue	Total_trans_amt	Interest_earned
Blue-collar	7040606	5602930	9,67,751.42
Businessman	17697472	14538883	25,84,604.01
Govt	8335534	6701573	11,82,230.84
Retirees	4617448	3689646	6,41,692.22
Selfemployed	8542826	6640301	11,41,510.40
White-collar	10283124	8359688	14,64,690.92
Total	56517011	45533021	79,82,479.81

Revenue by Income Group



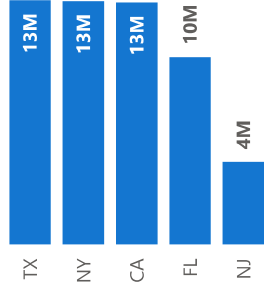
Revenue by Age Group



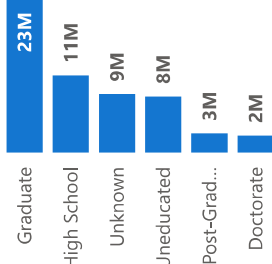
Count of client_num by car_owner



Top 5 states



Revenue by Education Level



Revenue by Job type

