

## LOK SABHA ELECTION ANALYSIS 2019

Gender  
☐ Null  
☒ FEMALE

MALE

Education

- Null
- 5th Pass

8th Pass  
10th Pass

- 12th Pass
- Doctorate

Winner 25 78 Top n 10

**Measure Names**

- Total Electors
- Winner

Party

AAM

AAP

■ ABGP  
■ ABSKP

■ ADAL  
■ AGP

■ AH

■ AH

Sheet 1

Sheet 2

Sheet 3


Total Winners  
539

Total Criminal Cases  
2,018

Total Votes  
594,240,703

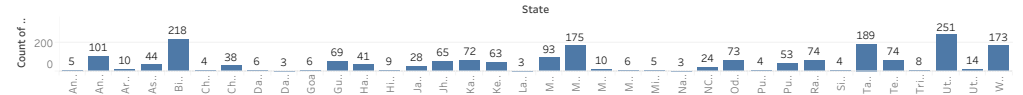
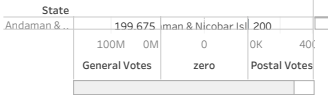
Sheet 4

Sheet 5



Sheet 6

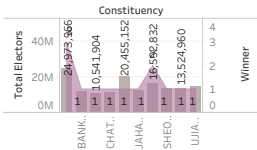
Sheet 7



Sheet 8

Sheet 9

Sheet 10



Category	Education												Post Graduate
	Null	5th Pass	8th Pass	10th Pass	12th Pass	Doctorate	Graduate	Professional	Illiterate	Literate	Available	Others	
Null	0												
GENERAL		2	8	35	49	17	103	73	1	1	0	14	96
SC		1	3	8	10	6	18	12	0	1	0	1	25
ST		1	1	2	10	0	11	14	0	0		2	14

Sheet 11

