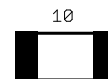

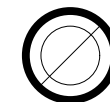


# ATARI 2600 A/V MOD PAL rev 1.0



## TIA INPUT

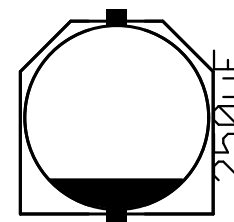
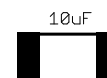
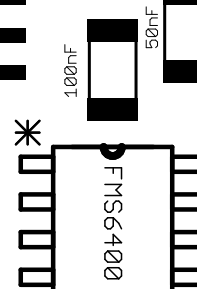
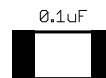


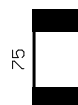
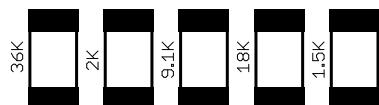
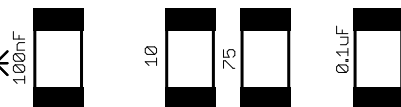
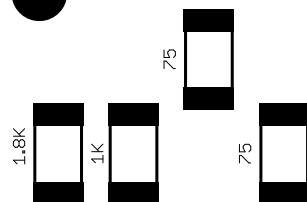
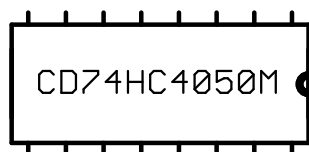
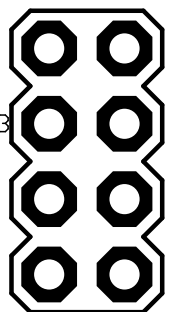
TIA pins 9 AND 13 must be lifted.

TIA9 VCC

TIA13 TIA2

GND TIA6

TIA7 TIA5



AUDIO

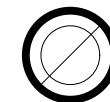
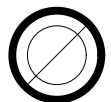
LUMA

COMPOSITE

CHROMA



## A/V OUTPUT



board layout by stahl | circuit design by <http://longhornengineer.com> | CC BY-SA 4.0