

# Sample Superstore Report

## STATE

- ☐ Alabama
- ☐ Arizona
- ☐ Arkansas
- ☐ Californ...
- ☐ Colora...
- ☐ Connec...
- ☐ Delawa...
- ☐ District...
- ☐ Florida
- ☐ Georgia
- ☐ Idaho
- ☐ Illinois
- ☐ Indiana
- ☐ Iowa
- ☐ Kansas
- ☐ Kentucky
- ☐ Louisia...
- ☐ Maine

2.30M

Sum of Sales

38K

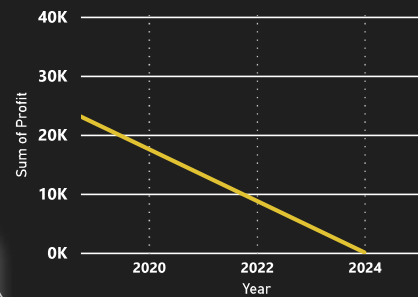
Sum of Quantity

286.40K

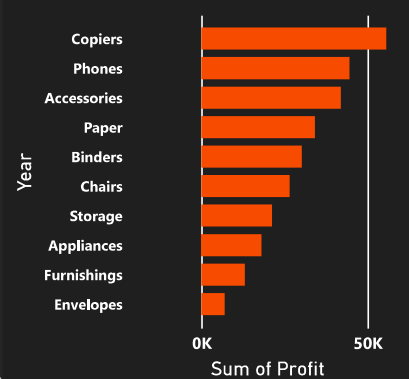
Sum of Profit

Sub-Category	Central	East	South	West	Total
Accessories	33,956.08	45,033.37	27,276.75	61,114.12	1,67,380.32
Appliances	23,582.03	34,188.47	19,525.33	30,236.34	1,07,532.16
Art	5,765.34	7,485.76	4,655.62	9,212.07	27,118.79
Binders	56,923.28	53,498.00	37,030.34	55,961.11	2,03,412.73
Bookcases	24,157.18	43,819.33	10,899.36	36,004.12	1,14,880.00
Chairs	85,230.65	96,260.68	45,176.45	1,01,781.33	3,28,449.10
Copiers	37,259.57	53,219.46	9,299.76	49,749.24	1,49,528.03
Envelopes	4,636.87	4,375.87	3,345.56	4,118.10	16,476.40
Fasteners	778.03	819.72	503.32	923.22	3,024.28
Furnishings	15,254.37	29,071.38	17,306.68	30,072.73	91,705.16
Labels	2,451.47	2,602.93	2,353.18	5,078.73	12,486.31
Machines	26,797.38	66,106.17	53,890.96	42,444.12	1,89,238.63
Paper	17,491.90	20,172.60	14,150.98	26,663.72	78,479.21
Phones	72,403.28	1,00,614.98	58,304.44	98,684.35	3,30,007.05
Storage	45,930.11	71,612.58	35,768.06	70,532.85	2,23,843.61
Supplies	9,467.37	10,760.12	8,318.93	18,127.12	46,673.54
Tables	39,154.97	39,139.81	43,916.19	84,754.56	2,06,965.53
Total	5,01,239.89	6,78,781.24	3,91,721.91	7,25,457.82	22,97,200.86

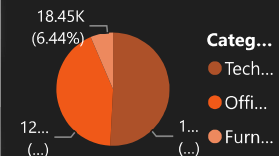
## Sum of Profit by Year and Quarter



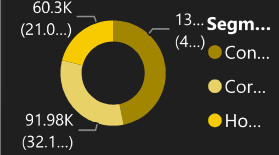
## Sum of Profit by Sub-Category



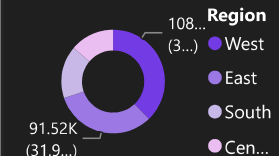
## Sum of Profit by Category



## Sum of Profit by Segment



## Sum of Profit by Region



## Build a visual

Visual types



☐ Off Suggest a type

Data

+Add data