



HR Analytics – AtliQ Technologies

4,012

Present Days

4369

Total Working Days

Apr 22

May 22

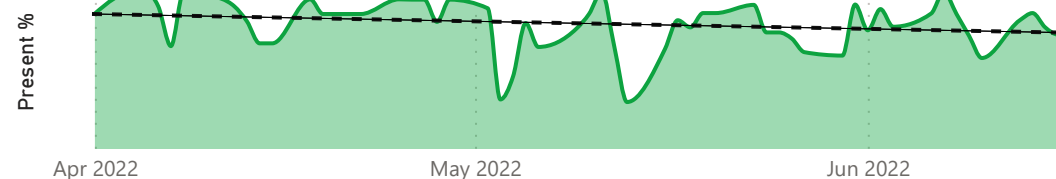
Jun 22

SL % 1.08%

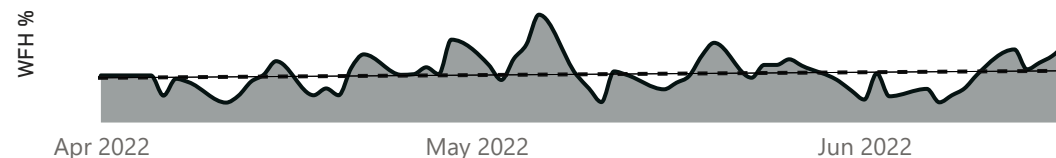
WFH % 8.99%

Present % 89.93%

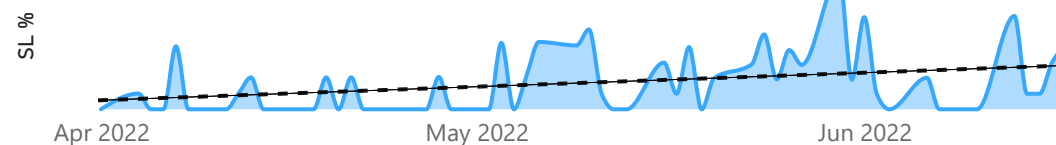
Present % by Date



WFH % by Date



SL % by Date



Name	01 Apr 22	04 Apr 22	05 Apr 22	06 Apr 22	07 Apr 22	08 Apr 22
Aditya Walls						
Adriel Pace	P	P	P	P	P	P
Adrian M	P	P	P	P	P	P

Present % Day Present Days

93.21%	Monday	803.50
93.03%	Tuesday	801.00
92.11%	Wednesday	788.50
90.72%	Thursday	777.50
90.19%	Friday	841.50

WFH % Day WFH Count

11.74%	Friday	109.50
10.44%	Thursday	89.50
8.18%	Monday	70.50
7.77%	Wednesday	66.50
7.55%	Tuesday	65.00

SL % Day SL Count

1.62%	Monday	14.00
1.22%	Tuesday	10.50
1.05%	Thursday	9.00
0.93%	Wednesday	8.00
0.70%	Friday	6.50

Legend

SL - Sick Leave
WFH - Work From Home

Name	Present %	WFH %	SL %
Alexander Davenport	100.00%	100.00%	0.00%
Alyson Huber	100.00%	0.00%	0.00%
Charity Singleton	100.00%	0.00%	0.00%
Ciara Allison	100.00%	0.00%	0.00%
Greta Horton	100.00%	4.76%	0.00%
Gustavo Ritter	100.00%	100.00%	0.00%
Isabella Pittman	100.00%	0.00%	0.00%
Leiah Small	100.00%	0.00%	0.00%
Total	91.83%	9.18%	1.10%