

Project Title: -

"An idea generator system
for
college/school student"

To: -



From: -

- **Your Name:** Sahil Khan Jaliluddin Pathan.
- **Roll Number:** [Your Roll Number]
- **Institute Name:** NextWave Institute
- **Course & Year:** Genius, 3rd Year, CSE
- **Submission Date:** [15-09-2025]




Table Of Content

- **Certificate of Approval**
- **Abstract**
- **Acknowledgements**
- **Chapter 1: - Introduction**
 - General Theory
 - Problem Statement
 - Objectives
 - Relevance of the Project
- **Chapter 2: -Demo**
- **Chapter 3: - Survey**
 - Existing Solution
 - Theoretical Background
- **Chapter 4: - System Design & Architecture**
 - Methodology
 - System Architecture
 - Hardware & Software requirement
- **Chapter 5: - Implementation**
 - Modules
 - Code Snippets and Explanation
 - Prompt Eng & Techniques
 - Challenges and Solution
- **Chapter 6: - Results and Discussion**
 - Functionality Showcase
 - Performance Evaluation
 - Key Learnings
- **Chapter 7: - Conclusion and Future Scope**

Certificate of Approval: -



#

This certificate is presented to the student of NextWave Institute in recognition of their participation and approved project proposal for the **NextWave Buildathon Contest**. This project has been selected as part of the nationwide collaboration between NextWave and OpenAI, designed to foster hands-on learning with cutting-edge AI tools.

This approval grants the team the authorization to build a Generative AI project, utilizing AI workflow and automation, specifically focusing on building a **Graph RAG (Retrieval-Augmented Generation) with the OpenAI API**. This endeavor is a key component of the Generative AI workshop, providing a platform to innovate and contribute to the vibrant community of AI developers.

We wish you the best of luck in the competition for the ₹10 lakh prize.

Issued by: NextWave Institute Generative AI Workshop Organizing Committee

Abstract: –

This project proposes an AI-powered chatbot designed for schools and colleges to enhance learning and academic planning. The system can understand any syllabus or domain, generate relevant project ideas with proper methodologies, provide real-time tutoring through interactive chat, create flashcards, plan courses and exams, and assist students in structured study. It also offers integration with institutional websites or learning management systems, enabling both students and teachers to benefit from personalized, syllabus-driven support. By combining natural language processing, knowledge retrieval, and adaptive learning strategies, the chatbot aims to serve as an intelligent academic assistant that improves engagement, learning outcomes, and resource accessibility.

• Problem Statement:

Students in schools and colleges often struggle with creative blocks, lack of direction, and unstructured thinking when working on academic projects, essays, or research tasks. This hampers their productivity and reduces the quality of their output. To address this challenge, this proposal introduces the development of an AI-powered chatbot that acts as a personalized brainstorming partner. The chatbot will generate structured project ideas, provide tailored prompts, suggest research directions, and help organize initial thoughts into coherent outlines. By leveraging large language model APIs, the system aims to foster creativity, improve academic efficiency, and serve as an accessible tool that complements traditional learning methods. The project will be developed through a systematic methodology, leading to a functional prototype with a roadmap for future enhancements and feature expansion.

• Proposed Solution:

The proposed solution is to develop an intelligent AI-powered chatbot that delivers a personalized and interactive brainstorming experience for students. Accessible through a user-friendly web interface, the chatbot will allow students to enter a general subject or topic (e.g., *climate change*, *the Roman Empire*, *sustainable fashion*) and receive a diverse set of creative, structured ideas generated by a large language model.

Key features of the solution include:

- **Prompt-Based Idea Generation** – Generate relevant and innovative ideas directly from user input.
- **Contextual Refinement** – Support real-time follow-up questions to refine, expand, or redirect ideas based on the student's needs.
- **Structured Outputs** – Present ideas in actionable formats, such as organized lists, guiding questions, or short outlines, to help students progress from abstract concepts to concrete plans.
- **Seamless User Experience** – Provide a clean, intuitive, and responsive interface that works smoothly across desktop and mobile platforms.

• Methodology:

The project will be carried out in three structured phases: **Planning and Design**, **Development and Integration**, and **Testing and Deployment**.

1. **Planning and Design**
 - a. Define the scope and finalize the core features of the chatbot.
 - b. Design the user interface with a focus on simplicity and accessibility.
 - c. Select the technology stack: **HTML, CSS (Tailwind), and JavaScript** for the frontend, and a robust large language model API (e.g., Gemini API) for the AI-powered backend.
2. **Development and Integration**
 - a. Build the frontend interface, enabling students to interact seamlessly with the chatbot.
 - b. Implement JavaScript logic to handle user inputs and dynamically display AI-generated outputs.
 - c. Set up the backend to process user queries, connect with the large language model API, and deliver structured responses to the interface.
3. **Testing and Deployment**
 - a. Conduct **alpha testing** with developers and **beta testing** with a small group of students to evaluate usability, functionality, and quality of generated ideas.
 - b. Incorporate user feedback to improve the chatbot's performance and user experience.
 - c. Deploy the final solution to a **cloud hosting platform** for scalability, reliability, and public accessibility.

• Key Results:

The success of the project will be evaluated through the following outcomes:

1. **Functional Prototype** – Delivery of a fully operational and responsive AI chatbot capable of generating creative, well-structured ideas from user input.
2. **User Satisfaction** – Positive student feedback and high usability ratings collected during beta testing.
3. **Improved Efficiency** – Demonstrated reduction in the time required for students to move from a general topic to a clear, actionable project or essay plan.
4. **Enhanced Creativity** – Evidence that the chatbot helps minimize writer's block and improves the quality of brainstorming sessions.
5. **Scalability & Future Readiness** – Deployment of a stable platform that can support additional features, including idea saving, personalized user profiles, and advanced content categorization.

• Conclusion:

The proposed AI chatbot represents a practical and innovative solution to one of the most persistent challenges students face—overcoming creative blocks and structuring ideas effectively. By combining advanced language models with a user-friendly design, the system has the potential to serve as a reliable academic companion, guiding students from abstract concepts to actionable plans. Beyond functioning as a tool, it is envisioned as a catalyst for creativity, confidence, and independent thinking. This project not only enhances the learning experience but also contributes to a more dynamic and accessible approach to education and project development.

DEMO

1. Introduction / Context

Briefly explain the purpose: "This demo is an initial prototype of an AI Idea Generator designed to help students overcome creative blocks and generate structured project ideas. It is deployed on Telegram for easy accessibility."

Mention the tools used: n8n (workflow automation), Pinecone (vector database for memory/search), and ChatGPT API (AI generation engine).

2. Workflow Design (n8n)

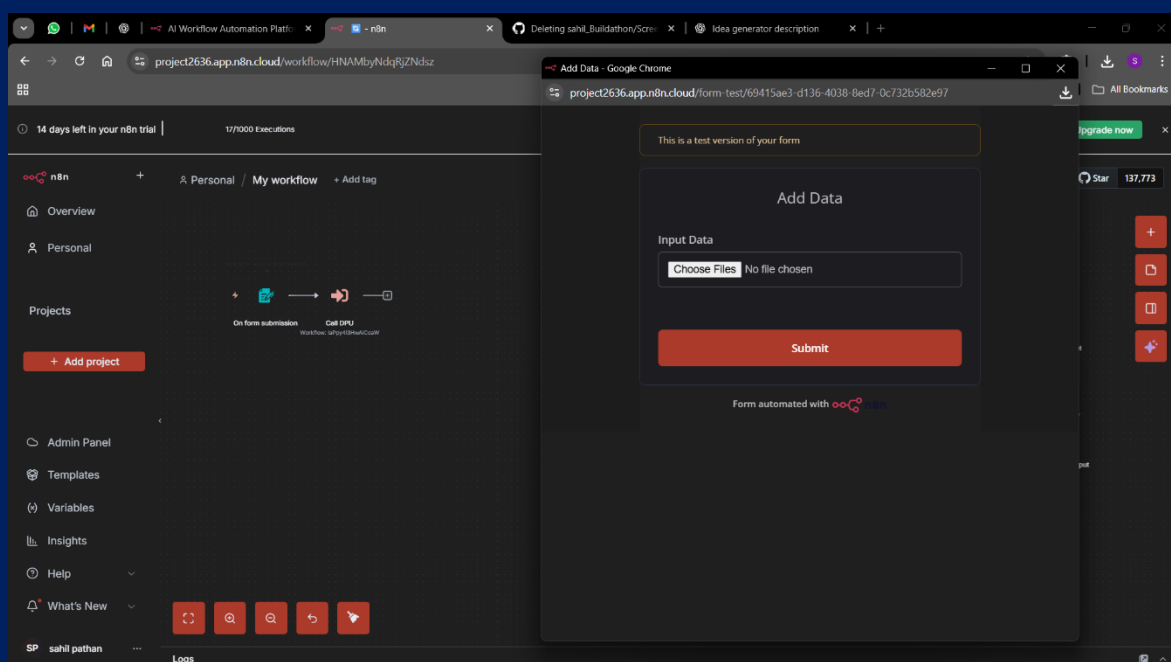
Explain in steps:

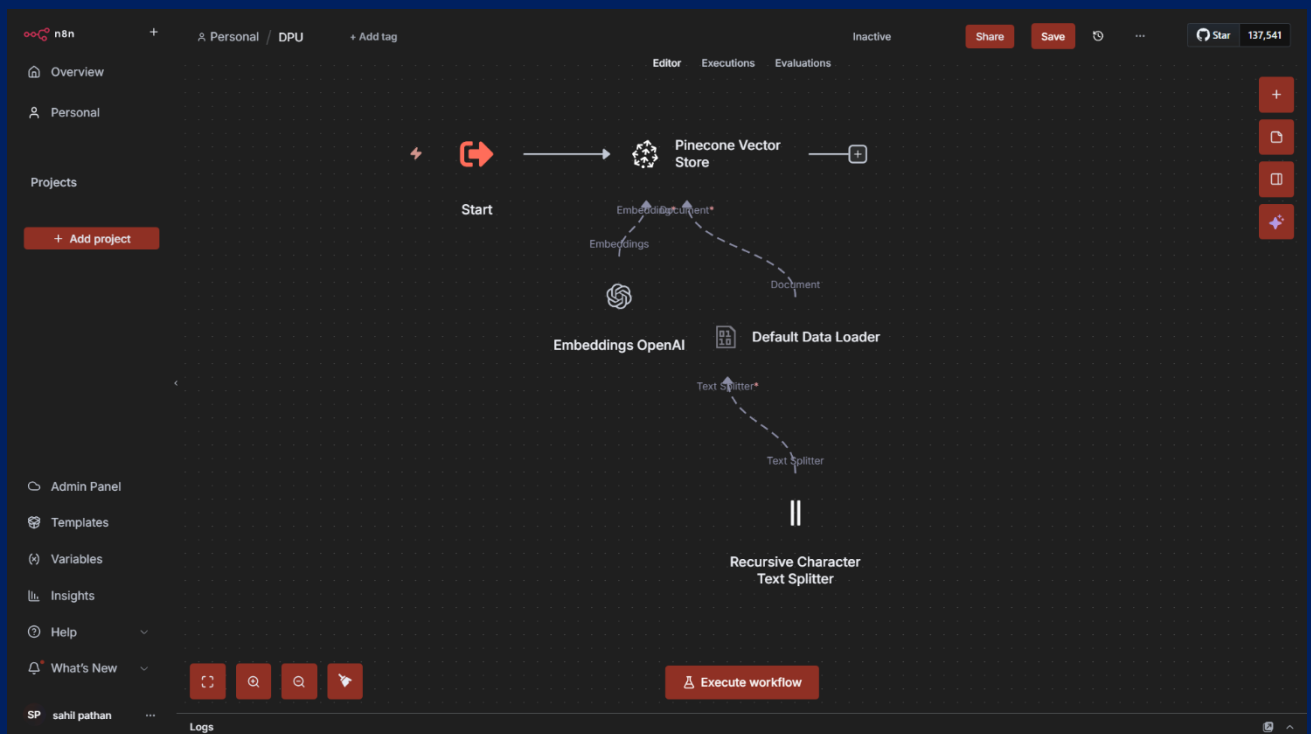
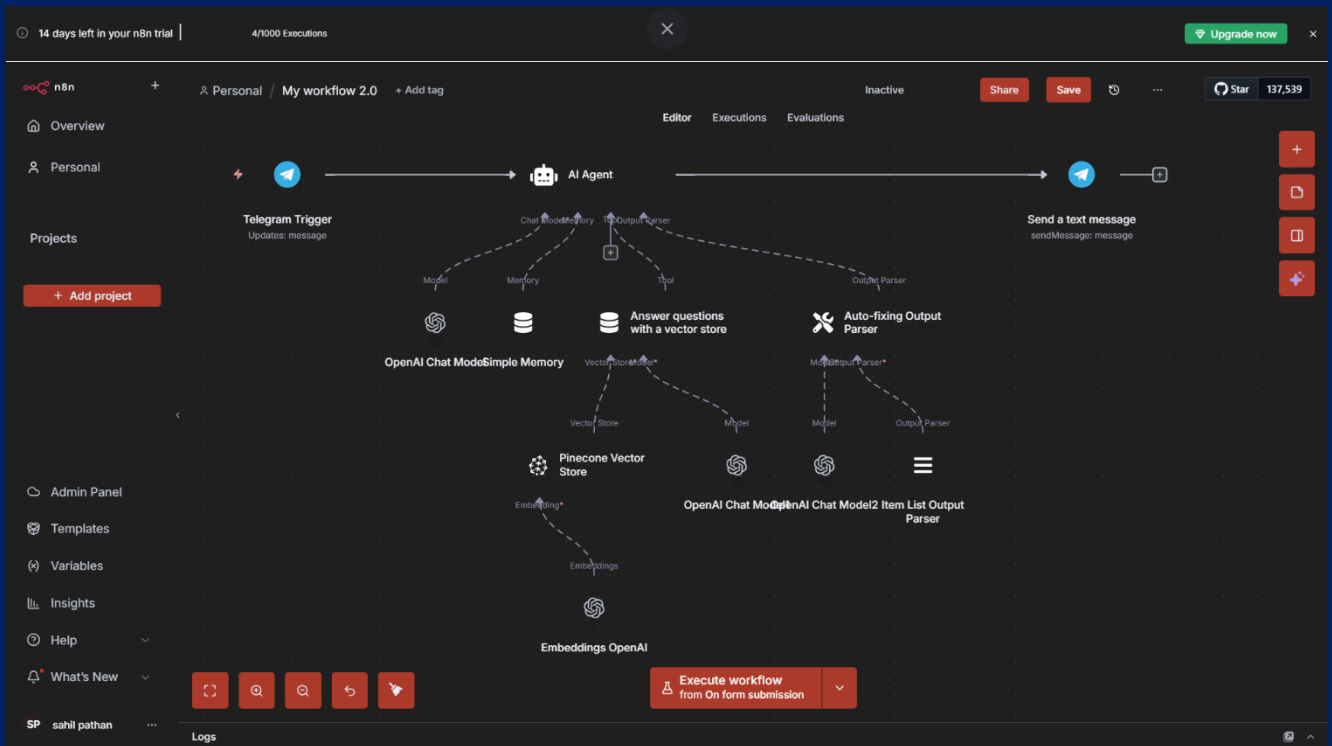
Input Node (Telegram Trigger) – captures student queries directly from Telegram.

Pinecone Integration – retrieves relevant stored context or past conversation embeddings.

ChatGPT API Node – processes the query and generates structured project ideas.

Output Node (Telegram Response) – sends the AI-generated ideas back to the user instantly.





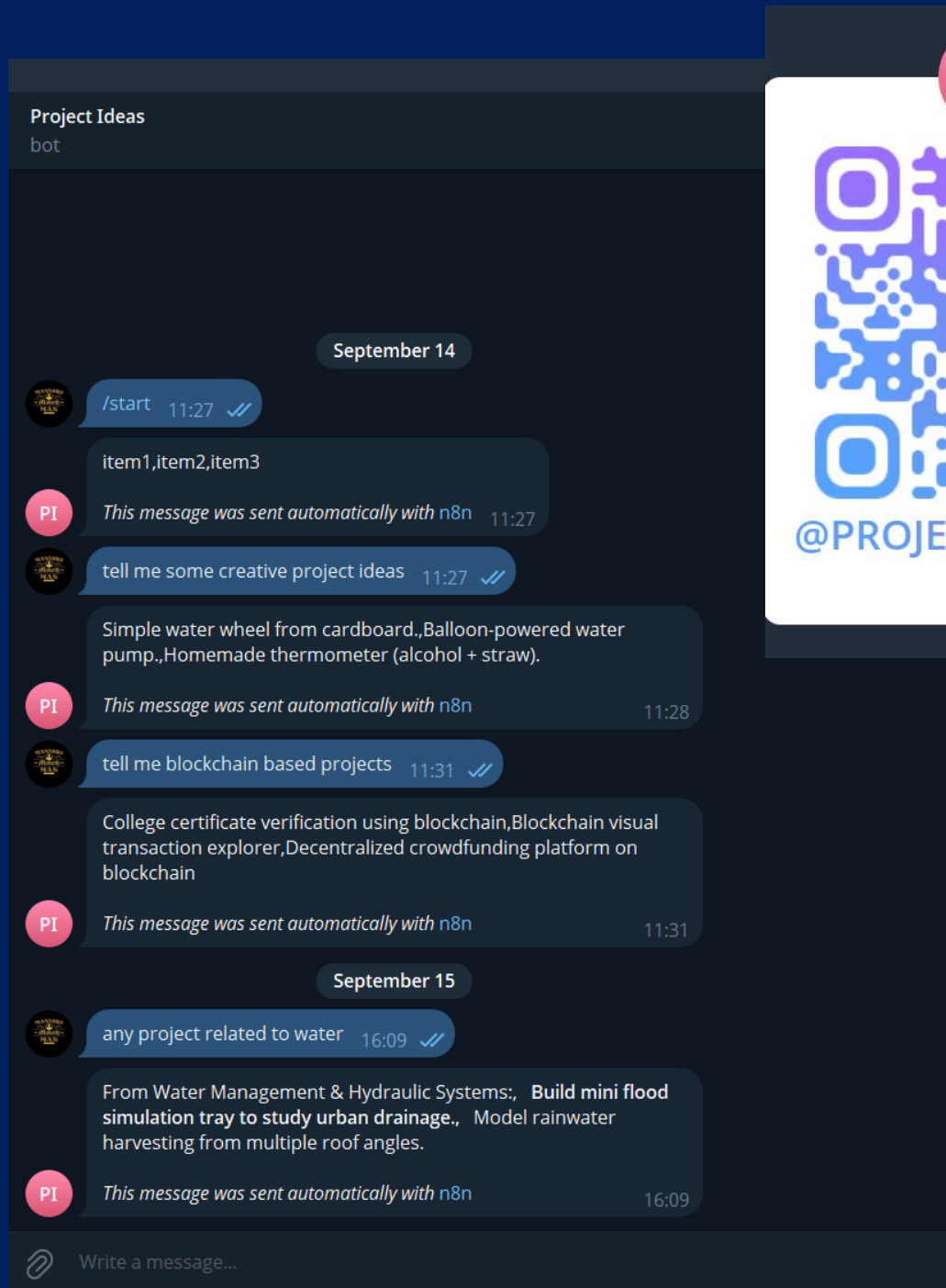
3. Telegram Chatbot Demo

Bot Id: @projectIdeas_bot

Student: "Give me a project idea on Operating Systems."

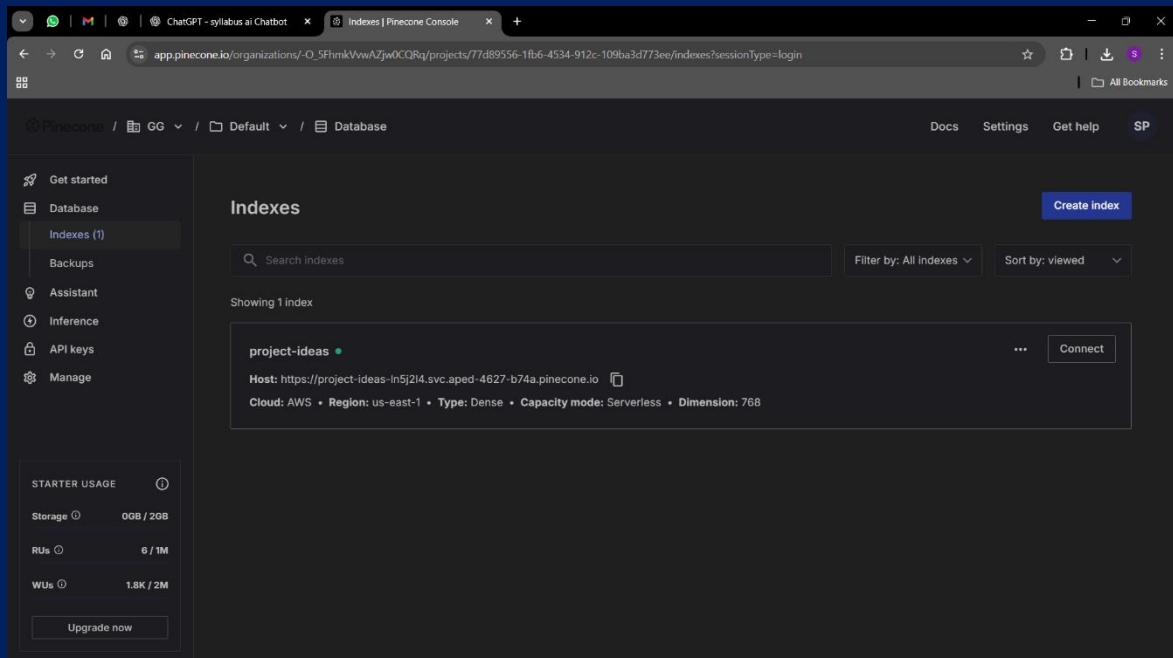
Chatbot: Suggests 2–3 structured ideas with title, description, methods, and timeline.

Highlight how students can refine ideas by asking follow-up questions in the same chat.



4. Pinecone Usage (Memory & Context)

Explain: Pinecone ensures that the chatbot remembers past interactions and retrieves syllabus-specific or topic-specific information.



Chapter 3 –

➤ Existing Solution:

Several tools and platforms currently attempt to support students in overcoming creative barriers and generating academic ideas. These can be broadly categorized into three groups:

1. **Generic AI Chatbots (e.g., ChatGPT, Gemini, Claude)**
 - These provide conversational assistance and can generate project ideas or essay outlines.
 - While powerful, they are not tailored to specific syllabi or academic structures.
 - Limitations include lack of structured outputs, syllabus integration, and dedicated student-focused interfaces.
2. **Brainstorming and Mind-Mapping Tools (e.g., Miro, MindMeister, Ideanote)**
 - These help students visually organize thoughts and collaborate.
 - However, they require students to provide initial ideas and do not generate creative prompts on their own.
 - They also lack AI-driven personalization and are not specifically designed for academic use.
3. **Educational Platforms with AI Features (e.g., Quizlet, Khan Academy AI Tutor, Google Classroom add-ons)**
 - These platforms provide structured study aids, flashcards, and guided learning.
 - While effective for revision, they are limited in brainstorming and creative ideation.
 - They often focus more on knowledge reinforcement rather than idea generation.

Gap Identified:

Although current solutions offer either **general AI assistance** or **structured learning tools**, there is no integrated platform specifically designed to:

- Generate **creative, syllabus-aligned project ideas**.
- Provide **structured brainstorming outputs** (lists, prompts, outlines).
- Act as both a **brainstorming partner and academic tutor**.

This gap forms the foundation for the proposed AI chatbot.

➤ Theoretical Background:

The proposed system builds upon key theoretical concepts in **Artificial Intelligence, Education Technology, and Cognitive Learning**:

1. **Large Language Models (LLMs)**
 - Based on transformer architecture, LLMs (like GPT or Gemini) are capable of understanding context, generating human-like text, and adapting responses to user inputs.
 - These models serve as the foundation for idea generation, contextual refinement, and structured brainstorming.
2. **Retrieval-Augmented Generation (RAG)** *(Optional extension)*
 - Combines LLMs with external knowledge bases (e.g., syllabus documents, textbooks).
 - Ensures outputs are **relevant, accurate, and syllabus-specific**, avoiding hallucination.
3. **Cognitive Learning Theories**
 - **Constructivism**: Students learn better when actively engaging with ideas and building their own understanding. The chatbot acts as a guide to scaffold creativity rather than just provide answers.
 - **Scaffolding & Zone of Proximal Development (Vygotsky)**: By providing structured prompts and follow-ups, the chatbot supports students at their current knowledge level while gradually pushing them toward independent thinking.
 - **Dual Coding Theory**: Presenting ideas in both textual (paragraphs, lists) and question-based formats helps reinforce understanding and improves memory retention.
4. **Human-Computer Interaction (HCI) Principles**
 - A simple, intuitive interface increases student adoption.
 - Accessibility and responsive design ensure usability across devices and for diverse student groups.

Implication:

By blending **LLM capabilities** with **educational psychology principles**, the chatbot can act not just as a tool, but as a personalized **academic partner** that enhances creativity, productivity, and structured learning.

#Chapter 4: - System Design & Architecture

➤ System Architecture:

The proposed system follows a **three-tier architecture**: **Frontend (Client Layer)**, **Backend (Application Layer)**, and **AI Integration Layer (Model API + Database)**.

1. Client Layer (Frontend)

- A web-based chatbot interface accessible on both desktop and mobile devices.
- Built using **HTML, CSS (Tailwind), and JavaScript** for a clean and responsive UI.
- Provides students with input fields for topics and displays structured outputs (lists, outlines, flashcards).

2. Application Layer (Backend)

- Developed using **Node.js or Python (FastAPI/Flask)**.
- Handles communication between frontend and AI model API.
- Manages user sessions, authentication (optional), and query routing.
- Provides RESTful APIs for chatbot responses, flashcard generation, and idea structuring.

3. AI Integration Layer

- Connects with a **Large Language Model API** (e.g., Gemini API, OpenAI GPT, or Claude).
- Responsible for generating ideas, contextual refinements, and structured outputs.
- Uses **prompt engineering techniques** to ensure results are syllabus-aligned and student-friendly.

4. Database Layer

- Stores user activity logs, generated ideas, and feedback.
- Can be implemented using **PostgreSQL/MySQL** (structured data) and **Vector DB (like Pinecone/Chroma)** for embeddings if syllabus documents are integrated.

5. Cloud Deployment

- Hosted on a **cloud service provider** (e.g., AWS, GCP, or Azure).
- Ensures scalability, uptime, and global accessibility.
- Containerization with **Docker** for easy deployment and portability.



➤ Hardware and software requirement:

Hardware Requirements

- **For Development Environment:**
 - Processor: Intel i5 / AMD Ryzen 5 or higher
 - RAM: 8 GB minimum (16 GB recommended)
 - Storage: 256 GB SSD or higher
 - OS: Windows 10 / Linux (Ubuntu) / macOS
- **For Deployment Server (Cloud or On-Premise):**
 - Processor: Quad-Core CPU (Intel Xeon / AMD EPYC)
 - RAM: 16–32 GB
 - Storage: 500 GB SSD (expandable based on logs & data storage)
 - Network: High-speed internet with secure SSL/TLS support

Software Requirements

- **Frontend:**
 - HTML, CSS (Tailwind), JavaScript
 - React.js (optional, for modular UI development)
- **Backend:**
 - Node.js (Express.js) or Python (FastAPI/Flask)
 - RESTful API integration libraries (Axios/Requests)
- **AI Integration:**
 - Access to Gemini API / OpenAI API / similar LLM API
 - Prompt templates for structured output
- **Database:**
 - PostgreSQL / MySQL for relational data
 - Redis (optional) for caching
 - Vector Database (Pinecone/Chroma) for syllabus-based search
- **Deployment & Tools:**
 - Docker for containerization
 - GitHub/GitLab for version control
 - Cloud Hosting (AWS EC2, GCP, or Azure App Services)

Note: The Lines will be written afterwards