



Keyboard uzu42/rev1

Layout LAYOUT

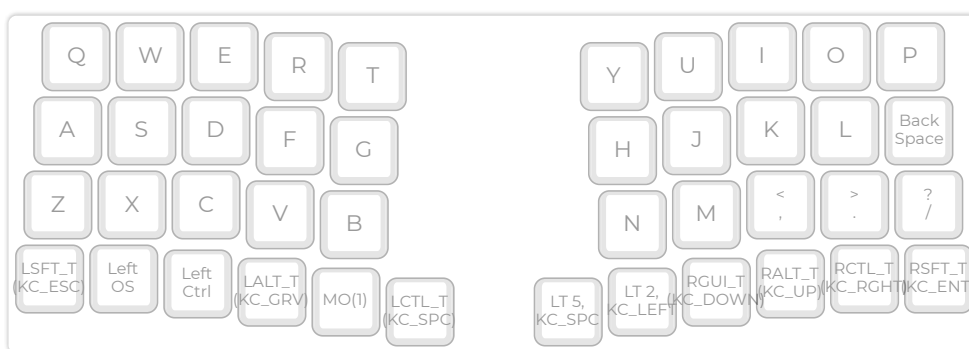
Author Anonymous

Date 7/20/2020 1:58:10 AM


Source [https://github.com/qmk/qmk\\_firmware/tree/master/keyboards/uzu42](https://github.com/qmk/qmk_firmware/tree/master/keyboards/uzu42)

Notes My awesome keymap


## Layer 0



## Layer 1



## Layer 2



Layer 3

F1

F2

F3

F4

F5

F11

F12

N/A

Print Screen

Insert

N/A

Reset

N/A

TO(4)

N/A

▽

▽

▽

▽

▽

▽

F6

F7

F8

F9

F10

RGB Toggle

Hue +

Sat +

Bright +

N/A

RGB Mode +

Hue -

Sat -

Bright -

N/A

▽

▽

▽

▽

▽

▽



Layer 4

Q

W

E

R

T

A

S

D

F

G

Z

X

C

V

B

LCTL\_T (KC\_GRPV)

LSFT\_T (KC\_P)

RGUI (KC\_Y)

Space

MO(1)

Left Alt

Y

U

I

O

P

H

J

K

L

Enter

N

M

TO(0)

TO(0)

TO(0)

TO(0)

TO(0)

TO(0)

TO(0)

TO(0)

TO(0)

Layer 5

7

8

9

-

Mouse Accel 2

4

5

6

+

Mouse Accel 1

1

2

3

\*

Mouse Accel 0

0

.

/

Enter

Mouse 2

Mouse 1

Mouse Left

Mouse Down

Mouse Up

Mouse Right

Back Space

Left

Down

Up

Right

Enter

Mouse Wheel Left

Mouse Wheel Down

Mouse Wheel Up

Mouse Wheel Right

▽

▽

▽

▽

▽

▽

▽