

Western Kentucky University

Fall 2016 Full Term Course Evaluations

Course: ECON465001: REGRESSION & ECONOMETRIC

Instructor: Stephen Locke *

1 - What is your expected grade in this course?

Response Option	Weight	Frequency	Percent	Percent Responses	Means
A	(1)	7	23.33%		
B	(2)	18	60%		
C	(3)	5	16.67%		
D	(4)	0	0%		
F	(5)	0	0%		
				0 25 50 75 100	
Return Rate					
30/43 (69.77%)					

2 - My instructor is organized and well-prepared for class.

Response Option				Weight	Frequency	Percent	Percent Responses				Means						
Strongly Agree				(5)	21	70%											
Agree				(4)	9	30%											
Neutral				(3)	0	0%											
Disagree				(2)	0	0%											
Strongly Disagree				(1)	0	0%											
							0	25	50	75	100	Instructor		College Summary		Department Summary	
Return Rate		Mean	STD	Median	College Summary		Mean	STD	Median	Department Summary		Mean	STD	Median			
30/43 (69.77%)		4.70	0.47	5.00	5,068		4.40	0.83	5.00	1,069		4.38	0.82	5.00			

3 - Expectations for course assignments are clear and specific.

Response Option				Weight	Frequency	Percent	Percent Responses				Means						
Strongly Agree				(5)	16	53.33%											
Agree				(4)	8	26.67%											
Neutral				(3)	5	16.67%											
Disagree				(2)	1	3.33%											
Strongly Disagree				(1)	0	0%											
							0	25	50	75	100	Instructor		College Summary		Department Summary	
Return Rate		Mean	STD	Median	College Summary		Mean	STD	Median	Department Summary		Mean	STD	Median			
30/43 (69.77%)		4.30	0.88	5.00	5,068		4.31	0.92	5.00	1,069		4.27	0.91	5.00			

4 - Assignments/exams are aligned with course learning objectives.

Response Option			Weight	Frequency	Percent	Percent Responses				Means						
Strongly Agree			(5)	18	60%											
Agree			(4)	10	33.33%											
Neutral			(3)	1	3.33%											
Disagree			(2)	1	3.33%											
Strongly Disagree			(1)	0	0%											
						0	25	50	75	100	Instructor		College Summary		Department Summary	
Return Rate		Mean	STD	Median	College Summary		Mean	STD	Median	Department Summary		Mean	STD	Median		
30/43 (69.77%)		4.50	0.73	5.00	5,068		4.39	0.82	5.00	1,069		4.32	0.86	5.00		

Western Kentucky University

Fall 2016 Full Term Course Evaluations

Course: ECON465001: REGRESSION & ECONOMETRIC

Instructor: Stephen Locke *

5 - This course has effectively challenged me to think.

Response Option				Weight	Frequency	Percent	Percent Responses			Means				
Strongly Agree				(5)	25	83.33%					4.77	4.35	4.41	
Agree				(4)	3	10%								
Neutral				(3)	2	6.67%								
Disagree				(2)	0	0%								
Strongly Disagree				(1)	0	0%								
							0	25	50	75	100	Instructor	College Summary	Department Summary
Return Rate		Mean	STD	Median	College Summary		Mean	STD	Median	Department Summary		Mean	STD	Median
30/43 (69.77%)		4.77	0.57	5.00	5,068		4.35	0.87	5.00	1,069		4.41	0.81	5.00

6 - My instructor provides constructive feedback.

Response Option				Weight	Frequency	Percent	Percent Responses			Means				
Strongly Agree				(5)	16	53.33%								
Agree				(4)	10	33.33%								
Neutral				(3)	3	10%								
Disagree				(2)	1	3.33%								
Strongly Disagree				(1)	0	0%								
							0	25	50	75	100	Instructor	College Summary	Department Summary
Return Rate		Mean	STD	Median	College Summary		Mean	STD	Median	Department Summary		Mean	STD	Median
30/43 (69.77%)		4.37	0.81	5.00	5,068		4.13	1.01	4.00	1,069		4.00	1.02	4.00

7 - Overall, my instructor is effective.

Response Option				Weight	Frequency	Percent	Percent Responses				Means						
Strongly Agree				(5)	18	60%	<div><div></div></div>				<div><div>4.57</div></div>		<div><div>4.24</div></div>		<div><div>4.19</div></div>		
Agree				(4)	11	36.67%	<div><div></div></div>										
Neutral				(3)	1	3.33%	<div><div></div></div>										
Disagree				(2)	0	0%											
Strongly Disagree				(1)	0	0%											
							0	25	50	75	100	Instructor		College Summary		Department Summary	
Return Rate		Mean	STD	Median	College Summary		Mean	STD	Median	Department Summary		Mean	STD	Median			
30/43 (69.77%)		4.57	0.57	5.00	5,068		4.24	0.96	4.00	1,069		4.19	0.95	4.00			

8 - I have learned a lot in this course.

Response Option				Weight	Frequency	Percent	Percent Responses				Means						
Strongly Agree				(5)	18	60%	<div><div></div></div>				4.53		4.19		4.17		
Agree				(4)	10	33.33%	<div><div></div></div>										
Neutral				(3)	2	6.67%	<div><div></div></div>										
Disagree				(2)	0	0%											
Strongly Disagree				(1)	0	0%											
							0	25	50	75	100	Instructor		College Summary		Department Summary	
Return Rate		Mean	STD	Median	College Summary		Mean	STD	Median	Department Summary		Mean	STD	Median			
30/43 (69.77%)		4.53	0.63	5.00	5,068		4.19	0.96	4.00	1,069		4.17	0.93	4.00			

Western Kentucky University

Fall 2016 Full Term Course Evaluations

Course: ECON465001: REGRESSION & ECONOMETRIC

Instructor: Stephen Locke *

9 - My instructor treats me fairly with regard to race, age, sex, religion, national origin, disability, gender identity, and sexual orientation.

Response Option				Weight	Frequency	Percent	Percent Responses			Means				
Strongly Agree				(5)	28	93.33%								
Agree				(4)	2	6.67%								
Neutral				(3)	0	0%								
Disagree				(2)	0	0%								
Strongly Disagree				(1)	0	0%								
							0	25	50	75	100	Instructor	College Summary	Department Summary
Return Rate		Mean	STD	Median	College Summary		Mean	STD	Median	Department Summary		Mean	STD	Median
30/43 (69.77%)		4.93	0.25	5.00	5,068		4.69	0.62	5.00	1,069		4.67	0.60	5.00

10 - Please provide additional feedback:

- Hardest class I have taken thus far. However, Locke is such a great professor and is so helpful.
- It could be better if the pace of the class was a little slower.
- Really difficult class, but Dr. Locke is very helpful.
- Great professor, just very difficult content. Dr. Locke does a good job of helping everyone understand hard math concepts.
- Challenging course given the material being covered, but I feel Dr. Locke did an extremely good job of selecting topics that were necessary but not excessive. Enjoyed the course and progressed leaps and bounds in my understanding of Economics.
- When it comes to this class I was consistently left in a state of frustration. Tests were unrealistic in making with the fact that questions are made so backwards sometimes that the whole class ends up missing questions. There was no consistency when it comes to attendance, homework assignments, and in-class activities. It seemed as if Dr. Locke would make up class material as we went along. Of there could be a more concise and clear scheduling to the makeup of the class it wouldn't be bad at all. Also, the final project is a large portion of the grade but it is treated without regard, each section that was turned in came back with no marks of a response. When it comes to these sections it would be extremely helpful to get feedback for further progress.
- Dr. Locke is a wonderful professor and mentor. He provides help at the drop of a hat, and truly wants his students to succeed. He adjusted this course based on what he learned from teaching it last semester, and I think it has helped a lot of the students in our class learn the material better than they would have previously. He is on his way to a long career of success here at WKU. I would recommend him to any of my fellow classmates and students again.
- Professor is very helpful when I have questions on the study material
- Dr. Locke is very helpful if you ask for it. He's willing to go above and beyond to make sure you have what you need in order to succeed in the course. However, his tests are significantly different from the type of in-class work examples and homework assignments. Typically I would spend a lot of time studying for the test with the examples he provided, but it didn't help me that much because the test questions were pretty different from the materials we worked with in class. The class is designed to be challenging though, so I guess that's why there is so much variation.
- I believe that it is important to introduce what we will learn in every first class. Which subjects shall we discuss and why and when we need to know about this subjects.
- Awesome teacher helps students out tremendously if you are willing to dedicate time to his class.

Western Kentucky University

Spring 2016 Full Term Course Evaluations

Course: ECON465001: REGRESSION & ECONOMETRIC

Instructor: Stephen Locke *

1 - What is your expected grade in this course?

Response Option	Weight	Frequency	Percent	Percent Responses	Means
A	(1)	5	26.32%		
B	(2)	10	52.63%		
C	(3)	3	15.79%		
D	(4)	1	5.26%		
F	(5)	0	0%		
				0 25 50 75 100	
Return Rate					
19/33 (57.58%)					

2 - My instructor is organized and well-prepared for class.

Response Option	Weight	Frequency	Percent	Percent Responses	Means
Strongly Agree	(5)	14	73.68%		
Agree	(4)	4	21.05%		
Neutral	(3)	1	5.26%		
Disagree	(2)	0	0%		
Strongly Disagree	(1)	0	0%		
				0 25 50 75 100	
Return Rate	Mean	STD	Median	College Summary	Mean STD Median Department Summary
19/33 (57.58%)	4.68	0.58	5.00	4,908	4.42 0.83 5.00 1,042 4.41 0.79 5.00

3 - Expectations for course assignments are clear and specific.

Response Option	Weight	Frequency	Percent	Percent Responses	Means
Strongly Agree	(5)	12	63.16%		
Agree	(4)	4	21.05%		
Neutral	(3)	1	5.26%		
Disagree	(2)	2	10.53%		
Strongly Disagree	(1)	0	0%		
				0 25 50 75 100	
Return Rate	Mean	STD	Median	College Summary	Mean STD Median Department Summary
19/33 (57.58%)	4.37	1.01	5.00	4,908	4.30 0.94 5.00 1,042 4.29 0.90 5.00

4 - Assignments/exams are aligned with course learning objectives.

Response Option	Weight	Frequency	Percent	Percent Responses	Means
Strongly Agree	(5)	15	78.95%		
Agree	(4)	3	15.79%		
Neutral	(3)	1	5.26%		
Disagree	(2)	0	0%		
Strongly Disagree	(1)	0	0%		
				0 25 50 75 100	
Return Rate	Mean	STD	Median	College Summary	Mean STD Median Department Summary
19/33 (57.58%)	4.74	0.56	5.00	4,908	4.39 0.84 5.00 1,042 4.37 0.81 5.00

Western Kentucky University

Spring 2016 Full Term Course Evaluations

Course: ECON465001: REGRESSION & ECONOMETRIC

Instructor: Stephen Locke *

5 - This course has effectively challenged me to think.

Response Option				Weight	Frequency	Percent	Percent Responses				Means				
Strongly Agree				(5)	16	84.21%						4.84	4.33	4.35	
Agree				(4)	3	15.79%									
Neutral				(3)	0	0%									
Disagree				(2)	0	0%									
Strongly Disagree				(1)	0	0%									
							0	25	50	75	100	Instructor		College Summary	Department Summary
Return Rate		Mean	STD	Median	College Summary		Mean	STD	Median	Department Summary		Mean	STD	Median	
19/33 (57.58%)		4.84	0.37	5.00	4,908		4.33	0.90	5.00	1,042		4.35	0.85	5.00	

6 - My instructor provides constructive feedback.

Response Option				Weight	Frequency	Percent	Percent Responses				Means			
Strongly Agree				(5)	15	78.95%						4.58	4.13	4.05
Agree				(4)	1	5.26%								
Neutral				(3)	2	10.53%								
Disagree				(2)	1	5.26%								
Strongly Disagree				(1)	0	0%								
							0	25	50	75	100	Instructor	College Summary	Department Summary
Return Rate		Mean	STD	Median	College Summary		Mean	STD	Median	Department Summary		Mean	STD	Median
19/33 (57.58%)		4.58	0.90	5.00	4,908		4.13	1.03	4.00	1,042		4.05	1.02	4.00

7 - Overall, my instructor is effective.



Response Option				Weight	Frequency	Percent	Percent Responses				Means				
Strongly Agree				(5)	14	73.68%						4.68	4.25	4.24	
Agree				(4)	4	21.05%									
Neutral				(3)	1	5.26%									
Disagree				(2)	0	0%									
Strongly Disagree				(1)	0	0%									
							0	25	50	75	100	Instructor		College Summary	Department Summary
Return Rate		Mean	STD	Median	College Summary		Mean	STD	Median	Department Summary		Mean	STD	Median	
19/33 (57.58%)		4.68	0.58	5.00	4,908		4.25	0.97	5.00	1,042		4.24	0.93	4.00	

8 - I have learned a lot in this course.

Response Option				Weight	Frequency	Percent	Percent Responses				Means				
Strongly Agree				(5)	15	78.95%						4.74	4.20	4.19	
Agree				(4)	3	15.79%									
Neutral				(3)	1	5.26%									
Disagree				(2)	0	0%									
Strongly Disagree				(1)	0	0%									
							0	25	50	75	100	Instructor		College Summary	Department Summary
Return Rate		Mean	STD	Median	College Summary		Mean	STD	Median	Department Summary		Mean	STD	Median	
19/33 (57.58%)		4.74	0.56	5.00	4,908		4.20	0.99	4.00	1,042		4.19	0.98	4.00	

Western Kentucky University
Spring 2016 Full Term Course Evaluations

Course: ECON465001: REGRESSION & ECONOMETRIC
Instructor: Stephen Locke *

9 - My instructor treats me fairly with regard to race, age, sex, religion, national origin, disability, gender identity, and sexual orientation.												
Response Option		Weight	Frequency	Percent	Percent Responses				Means			
Strongly Agree		(5)	17	89.47%								
Agree		(4)	2	10.53%								
Neutral		(3)	0	0%								
Disagree		(2)	0	0%								
Strongly Disagree		(1)	0	0%								
					0	25	50	75	100	Instructor	College Summary	Department Summary
Return Rate	Mean	STD	Median	College Summary	Mean	STD	Median	Department Summary	Mean	STD	Median	
19/33 (57.58%)	4.89	0.32	5.00	4.908	4.67	0.67	5.00	1,042	4.68	0.61	5.00	

10 - Please provide additional feedback:

Return Rate	4/33 (12.12%)
-------------	---------------

- This has been, by far, the hardest course I have had in my college career. One thing that I did not enjoy was having so many assignments due while also attempting to complete a very large research project. I suspect this will be made easier when this course is required prior to senior assessment and group projects are the norm in the course.
- Admirable job by the instructor for as young as he is. Struggled at times with connecting do to highly technical nature of material, but great young professor that I see having a bright future.
- Dr. Locke is a great addition to the Economics department. I stopped by his office numerous times over the semester and he was more than happy to help regardless of the issue. In class he makes sure that we don't waste time writing notes and gives them to us, which I like so I can focus more attention on listening to him to better understand the material. His tests are hard, but if you prepare for it and actually come to class, you can pass easily. I think maybe he could be a little easier on grading especially on exams, but other than that I have no complaints about him or the class.
- Makes one of the hardest business courses much easier to comprehend and is relatable

Western Kentucky University

Fall 2017 Full Term Course Evaluations

Course: ECON465001: REGRESSION & ECONOMETRIC

Instructor: Stephen Locke *

1 - What is your expected grade in this course?

Response Option	Weight	Frequency	Percent	Percent Responses	Means
A	(1)	7	41.18%		
B	(2)	8	47.06%		
C	(3)	1	5.88%		
D	(4)	1	5.88%		
F	(5)	0	0%		
				0 25 50 75 100	
Return Rate					
17/25 (68%)					

2 - My instructor is organized and well-prepared for class.

Response Option				Weight	Frequency	Percent	Percent Responses			Means							
Strongly Agree				(5)	13	76.47%											
Agree				(4)	4	23.53%											
Neutral				(3)	0	0%											
Disagree				(2)	0	0%											
Strongly Disagree				(1)	0	0%											
							0	25	50	75	100	Instructor		College Summary		Department Summary	
Return Rate		Mean	STD	Median	College Summary		Mean	STD	Median	Department Summary		Mean	STD	Median			
17/25 (68%)		4.76	0.44	5.00	5,075		4.40	0.88	5.00	1,026		4.33	0.88	5.00			

3 - Expectations for course assignments are clear and specific.

Response Option				Weight	Frequency	Percent	Percent Responses			Means				
Strongly Agree				(5)	12	70.59%					4.71	4.29	4.21	
Agree				(4)	5	29.41%								
Neutral				(3)	0	0%								
Disagree				(2)	0	0%								
Strongly Disagree				(1)	0	0%								
							0	25	50	75	100	Instructor	College Summary	Department Summary
Return Rate		Mean	STD	Median	College Summary		Mean	STD	Median	Department Summary		Mean	STD	Median
17/25 (68%)		4.71	0.47	5.00	5,075		4.29	0.96	5.00	1,026		4.21	0.96	4.00

4 - Assignments/exams are aligned with course learning objectives.

Response Option			Weight	Frequency	Percent	Percent Responses				Means						
Strongly Agree			(5)	14	82.35%											
Agree			(4)	2	11.76%											
Neutral			(3)	0	0%											
Disagree			(2)	1	5.88%											
Strongly Disagree			(1)	0	0%											
						0	25	50	75	100	Instructor		College Summary		Department Summary	
Return Rate		Mean	STD	Median	College Summary		Mean		STD	Median	Department Summary		Mean		STD	Median
17/25 (68%)		4.71	0.77	5.00	5.075		4.37		0.87	5.00	1,026		4.27		0.89	4.00

Western Kentucky University

Fall 2017 Full Term Course Evaluations

Course: ECON465001: REGRESSION & ECONOMETRIC

Instructor: Stephen Locke *

5 - This course has effectively challenged me to think.

Response Option				Weight	Frequency	Percent	Percent Responses				Means				
Strongly Agree				(5)	14	82.35%						4.82	4.33	4.35	
Agree				(4)	3	17.65%									
Neutral				(3)	0	0%									
Disagree				(2)	0	0%									
Strongly Disagree				(1)	0	0%									
							0	25	50	75	100	Instructor		College Summary	Department Summary
Return Rate		Mean	STD	Median	College Summary		Mean	STD	Median	Department Summary		Mean	STD	Median	
17/25 (68%)		4.82	0.39	5.00	5,075		4.33	0.91	5.00	1,026		4.35	0.85	5.00	

6 - My instructor provides constructive feedback.

Response Option				Weight	Frequency	Percent	Percent Responses				Means				
Strongly Agree				(5)	13	76.47%									
Agree				(4)	4	23.53%									
Neutral				(3)	0	0%									
Disagree				(2)	0	0%									
Strongly Disagree				(1)	0	0%									
							0	25	50	75	100	Instructor		College Summary	Department Summary
Return Rate		Mean	STD	Median	College Summary		Mean	STD	Median	Department Summary		Mean	STD	Median	
17/25 (68%)		4.76	0.44	5.00	5,075		4.09	1.08	4.00	1,026		3.84	1.15	4.00	

7 - Overall, my instructor is effective.

Response Option				Weight	Frequency	Percent	Percent Responses				Means				
Strongly Agree				(5)	14	82.35%									
Agree				(4)	2	11.76%									
Neutral				(3)	1	5.88%									
Disagree				(2)	0	0%									
Strongly Disagree				(1)	0	0%									
							0	25	50	75	100	Instructor		College Summary	Department Summary
Return Rate		Mean	STD	Median	College Summary		Mean	STD	Median	Department Summary		Mean	STD	Median	
17/25 (68%)		4.76	0.56	5.00	5,075		4.22	1.03	5.00	1,026		4.09	1.03	4.00	

8 - I have learned a lot in this course.

Response Option				Weight	Frequency	Percent	Percent Responses				Means			
Strongly Agree				(5)	13	76.47%								
Agree				(4)	3	17.65%								
Neutral				(3)	0	0%								
Disagree				(2)	1	5.88%								
Strongly Disagree				(1)	0	0%								
							0	25	50	75	100	Instructor	College Summary	Department Summary
Return Rate		Mean	STD	Median	College Summary		Mean	STD	Median	Department Summary		Mean	STD	Median
17/25 (68%)		4.65	0.79	5.00	5,075		4.19	1.01	4.00	1,026		4.07	1.04	4.00

Western Kentucky University

Fall 2017 Full Term Course Evaluations

Course: ECON465001: REGRESSION & ECONOMETRIC

Instructor: Stephen Locke *

9 - My instructor treats me fairly with regard to race, age, sex, religion, national origin, disability, gender identity, and sexual orientation.

Response Option				Weight	Frequency	Percent	Percent Responses			Means				
Strongly Agree				(5)	14	82.35%								
Agree				(4)	3	17.65%								
Neutral				(3)	0	0%								
Disagree				(2)	0	0%								
Strongly Disagree				(1)	0	0%								
							0	25	50	75	100	Instructor	College Summary	Department Summary
Return Rate		Mean	STD	Median	College Summary		Mean	STD	Median	Department Summary		Mean	STD	Median
17/25 (68%)		4.82	0.39	5.00	5.075		4.71	0.60	5.00	1,026		4.66	0.63	5.00

10 - Please provide additional feedback:

- Dr. Locke has been an excellent professor. He makes a class that is very challenging feasible. His intelligence is apparent, yet he is able to simplify concepts for us common students to understand. He is always eager to assist students when stuck on homework or project assignments. He comes prepared to class and ensures we feel prepared for exams.
- I wasn't sure what to expect at all about this class because of how hard everyone made it sound, but Dr. Locke definitely made it manageable. He is one the most helpful professors I have ever had. He is so willing to go the extra mile for his students. I can't tell you how many times I had to go to his office for help, but he was always willing to help. I've also come out of this class with a lot of useful skills and new knowledge. Overall, it was hard, but the professor was good, and I learned a lot.
- This has been one of the most difficult classes I have ever taken, but Dr. Locke did all he could to make everything as clear as possible. He helped me a lot after class hours and was very good about responding to emails and helping out with our various projects and assignments. I really appreciate his reviews sessions the night before exams, too, because they are helpful and I know he is sacrificing his own time to help us. I can't say I loved this class, but Dr. Locke made it as good as it could possibly get.
- Absolutely loved having class with Dr. Locke!
- Great teacher. I was able to understand the course information and with studying, I was able to do well in the course
- Most important class I've taken in college. Locke is a very effective professor who cares to make sure every student is learning and not falling behind.
- Very helpful when I need it, but way too smart lol

Western Kentucky University

Fall 2017 Full Term Course Evaluations

Course: ECON465002: REGRESSION & ECONOMETRIC

Instructor: Stephen Locke *

1 - What is your expected grade in this course?

Response Option	Weight	Frequency	Percent	Percent Responses	Means
A	(1)	3	50%		
B	(2)	1	16.67%		
C	(3)	2	33.33%		
D	(4)	0	0%		
F	(5)	0	0%		
				0 25 50 75 100	
Return Rate					
6/10 (60%)					

2 - My instructor is organized and well-prepared for class.

Response Option	Weight	Frequency	Percent	Percent Responses	Means
Strongly Agree	(5)	3	50%		4.33 4.40 4.33
Agree	(4)	2	33.33%		
Neutral	(3)	1	16.67%		
Disagree	(2)	0	0%		
Strongly Disagree	(1)	0	0%		
				0 25 50 75 100	Instructor College Summary Department Summary
Return Rate	Mean	STD	Median	College Summary	Mean STD Median Department Summary Mean STD Median
6/10 (60%)	4.33	0.82	4.50	5,075	4.40 0.88 5.00 1,026 4.33 0.88 5.00

3 - Expectations for course assignments are clear and specific.

Response Option	Weight	Frequency	Percent	Percent Responses	Means
Strongly Agree	(5)	3	50%		4.50 4.29 4.21
Agree	(4)	3	50%		
Neutral	(3)	0	0%		
Disagree	(2)	0	0%		
Strongly Disagree	(1)	0	0%		
				0 25 50 75 100	Instructor College Summary Department Summary
Return Rate	Mean	STD	Median	College Summary	Mean STD Median Department Summary Mean STD Median
6/10 (60%)	4.50	0.55	4.50	5,075	4.29 0.96 5.00 1,026 4.21 0.96 4.00

4 - Assignments/exams are aligned with course learning objectives.

Response Option	Weight	Frequency	Percent	Percent Responses	Means
Strongly Agree	(5)	4	66.67%		4.67 4.37 4.27
Agree	(4)	2	33.33%		
Neutral	(3)	0	0%		
Disagree	(2)	0	0%		
Strongly Disagree	(1)	0	0%		
				0 25 50 75 100	Instructor College Summary Department Summary
Return Rate	Mean	STD	Median	College Summary	Mean STD Median Department Summary Mean STD Median
6/10 (60%)	4.67	0.52	5.00	5,075	4.37 0.87 5.00 1,026 4.27 0.89 4.00



Western Kentucky University

Fall 2017 Full Term Course Evaluations



Course: ECON465002: REGRESSION & ECONOMETRIC

Instructor: Stephen Locke *



5 - This course has effectively challenged me to think.

Response Option				Weight	Frequency	Percent	Percent Responses				Means			
Strongly Agree				(5)	5	83.33%								
Agree				(4)	1	16.67%								
Neutral				(3)	0	0%								
Disagree				(2)	0	0%								
Strongly Disagree				(1)	0	0%								
							0	25	50	75	100	Instructor	College Summary	Department Summary
Return Rate		Mean	STD	Median	College Summary		Mean	STD	Median	Department Summary		Mean	STD	Median
6/10 (60%)		4.83	0.41	5.00	5,075		4.33	0.91	5.00	1,026		4.35	0.85	5.00


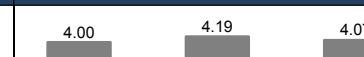
6 - My instructor provides constructive feedback.

Response Option				Weight	Frequency	Percent	Percent Responses				Means				
Strongly Agree				(5)	4	66.67%									
Agree				(4)	2	33.33%									
Neutral				(3)	0	0%									
Disagree				(2)	0	0%									
Strongly Disagree				(1)	0	0%									
							0	25	50	75	100	Instructor		College Summary	Department Summary
Return Rate		Mean	STD	Median	College Summary		Mean	STD	Median	Department Summary		Mean	STD	Median	
6/10 (60%)		4.67	0.52	5.00	5,075		4.09	1.08	4.00	1,026		3.84	1.15	4.00	

7 - Overall, my instructor is effective.

Response Option				Weight	Frequency	Percent	Percent Responses			Means				
Strongly Agree				(5)	3	50%					4.50	4.22	4.09	
Agree				(4)	3	50%								
Neutral				(3)	0	0%								
Disagree				(2)	0	0%								
Strongly Disagree				(1)	0	0%								
							0	25	50	75	100	Instructor	College Summary	Department Summary
Return Rate		Mean	STD	Median	College Summary		Mean	STD	Median	Department Summary		Mean	STD	Median
6/10 (60%)		4.50	0.55	4.50	5,075		4.22	1.03	5.00	1,026		4.09	1.03	4.00

8 - I have learned a lot in this course.

Response Option				Weight	Frequency	Percent	Percent Responses				Means				
Strongly Agree				(5)	2	33.33%									
Agree				(4)	2	33.33%									
Neutral				(3)	2	33.33%									
Disagree				(2)	0	0%									
Strongly Disagree				(1)	0	0%									
							0	25	50	75	100	Instructor		College Summary	Department Summary
Return Rate		Mean	STD	Median	College Summary		Mean	STD	Median	Department Summary		Mean	STD	Median	
6/10 (60%)		4.00	0.89	4.00	5,075		4.19	1.01	4.00	1,026		4.07	1.04	4.00	

Western Kentucky University

Fall 2017 Full Term Course Evaluations





Course:

ECON465002: REGRESSION & ECONOMETRIC

Instructor:

Stephen Locke *

9 - My instructor treats me fairly with regard to race, age, sex, religion, national origin, disability, gender identity, and sexual orientation.

Response Option				Weight	Frequency	Percent	Percent Responses			Means				
Strongly Agree				(5)	5	83.33%								
Agree				(4)	1	16.67%								
Neutral				(3)	0	0%								
Disagree				(2)	0	0%								
Strongly Disagree				(1)	0	0%								
							0	25	50	75	100	Instructor	College Summary	Department Summary
Return Rate		Mean	STD	Median	College Summary		Mean	STD	Median	Department Summary		Mean	STD	Median
6/10 (60%)		4.83	0.41	5.00	5,075		4.71	0.60	5.00	1,026		4.66	0.63	5.00

10 - Please provide additional feedback:

• I love ECON, this class is great and Prof. Locke does an excellent job teaching difficult material.






Western Kentucky University

Spring 2017 Full Term Course Evaluations




Course: ECON465001: REGRESSION & ECONOMETRIC

Instructor: Stephen Locke *





1 - What is your expected grade in this course?

Response Option	Weight	Frequency	Percent	Percent Responses	Means		
A	(1)	3	37.5%				
B	(2)	2	25%				
C	(3)	1	12.5%				
D	(4)	1	12.5%				
F	(5)	1	12.5%				
				0 25 50 75 100			
Return Rate							
8/12 (66.67%)							



2 - My instructor is organized and well-prepared for class.

Response Option			Weight	Frequency	Percent	Percent Responses				Means				
Strongly Agree			(5)	4	50%					4.50		4.37		
Agree			(4)	4	50%									
Neutral			(3)	0	0%									
Disagree			(2)	0	0%									
Strongly Disagree			(1)	0	0%									
						0	25	50	75	100	Instructor		College Summary	Department Summary
Return Rate		Mean	STD	Median	College Summary	Mean	STD	Median	Department Summary	Mean	STD	Median		
8/12 (66.67%)		4.50	0.53	4.50	5,250	4.37	0.87	5.00	1,091	4.35	0.86	5.00		

3 - Expectations for course assignments are clear and specific.

Response Option				Weight	Frequency	Percent	Percent Responses				Means						
Strongly Agree				(5)	3	37.5%					4.38		4.26		4.20		
Agree				(4)	5	62.5%											
Neutral				(3)	0	0%											
Disagree				(2)	0	0%											
Strongly Disagree				(1)	0	0%											
							0	25	50	75	100	Instructor		College Summary		Department Summary	
Return Rate		Mean	STD	Median	College Summary		Mean	STD	Median	Department Summary		Mean	STD	Median			
8/12 (66.67%)		4.38	0.52	4.00	5,250		4.26	0.95	5.00	1,091		4.20	0.93	4.00			

4 - Assignments/exams are aligned with course learning objectives.

Response Option				Weight	Frequency	Percent	Percent Responses				Means				
Strongly Agree				(5)	5	62.5%					4.63			4.34	
Agree				(4)	3	37.5%									
Neutral				(3)	0	0%									
Disagree				(2)	0	0%									
Strongly Disagree				(1)	0	0%									
							0	25	50	75	100	Instructor		College Summary	Department Summary
Return Rate		Mean	STD	Median	College Summary		Mean	STD	Median	Department Summary		Mean	STD	Median	
8/12 (66.67%)		4.63	0.52	5.00	5,250		4.36	0.86	5.00	1,091		4.34	0.80	4.00	



Western Kentucky University

Spring 2017 Full Term Course Evaluations



Course: ECON465001: REGRESSION & ECONOMETRIC

Instructor: Stephen Locke *



5 - This course has effectively challenged me to think.

Response Option				Weight	Frequency	Percent	Percent Responses				Means			
Strongly Agree				(5)	4	50%						4.50	4.33	4.39
Agree				(4)	4	50%								
Neutral				(3)	0	0%								
Disagree				(2)	0	0%								
Strongly Disagree				(1)	0	0%								
							0	25	50	75	100	Instructor	College Summary	Department Summary
Return Rate		Mean	STD	Median	College Summary		Mean	STD	Median	Department Summary		Mean	STD	Median
8/12 (66.67%)		4.50	0.53	4.50	5,250		4.33	0.89	5.00	1,091		4.39	0.80	5.00



6 - My instructor provides constructive feedback.

Response Option				Weight	Frequency	Percent	Percent Responses				Means				
Strongly Agree				(5)	4	50%									
Agree				(4)	3	37.5%									
Neutral				(3)	0	0%									
Disagree				(2)	0	0%									
Strongly Disagree				(1)	1	12.5%									
							0	25	50	75	100	Instructor		College Summary	Department Summary
Return Rate		Mean	STD	Median	College Summary		Mean	STD	Median	Department Summary		Mean	STD	Median	
8/12 (66.67%)		4.13	1.36	4.50	5,250		4.09	1.06	4.00	1,091		3.99	1.04	4.00	

7 - Overall, my instructor is effective.

Response Option				Weight	Frequency	Percent	Percent Responses				Means				
Strongly Agree				(5)	5	62.5%									
Agree				(4)	2	25%									
Neutral				(3)	0	0%									
Disagree				(2)	1	12.5%									
Strongly Disagree				(1)	0	0%									
							0	25	50	75	100	Instructor		College Summary	Department Summary
Return Rate		Mean	STD	Median	College Summary		Mean	STD	Median	Department Summary		Mean	STD	Median	
8/12 (66.67%)		4.38	1.06	5.00	5,250		4.21	1.01	5.00	1,091		4.20	0.98	4.00	

8 - I have learned a lot in this course.

Response Option				Weight	Frequency	Percent	Percent Responses				Means				
Strongly Agree				(5)	5	62.5%									
Agree				(4)	2	25%									
Neutral				(3)	1	12.5%									
Disagree				(2)	0	0%									
Strongly Disagree				(1)	0	0%									
							0	25	50	75	100	Instructor		College Summary	Department Summary
Return Rate		Mean	STD	Median	College Summary		Mean	STD	Median	Department Summary		Mean	STD	Median	
8/12 (66.67%)		4.50	0.76	5.00	5,250		4.18	1.00	4.00	1,091		4.15	0.98	4.00	

Western Kentucky University

Spring 2017 Full Term Course Evaluations

Course: ECON465001: REGRESSION & ECONOMETRIC

Instructor: Stephen Locke *

9 - My instructor treats me fairly with regard to race, age, sex, religion, national origin, disability, gender identity, and sexual orientation.

Response Option				Weight	Frequency	Percent	Percent Responses			Means				
Strongly Agree				(5)	5	62.5%	<div><div></div></div>			<div><div>4.50</div></div>	<div><div>4.66</div></div>	<div><div>4.65</div></div>		
Agree				(4)	2	25%	<div><div></div></div>							
Neutral				(3)	1	12.5%	<div><div></div></div>							
Disagree				(2)	0	0%								
Strongly Disagree				(1)	0	0%								
							0	25	50	75	100	Instructor	College Summary	Department Summary
Return Rate		Mean	STD	Median	College Summary		Mean	STD	Median	Department Summary		Mean	STD	Median
8/12 (66.67%)		4.50	0.76	5.00	5,250		4.66	0.68	5.00	1,091		4.65	0.65	5.00

10 - Please provide additional feedback:

- This has been a wonderful class. He has been extremely fair with grading. Only recommendation would be that he spaces out assignments more evenly throughout the semester so it doesn't all hit in chunks and to put all notes on Blackboard from the beginning
- We almost had too much homework. On weeks when we would be focused on getting the parts of our project done we would also have homework assignments due and papers to read. I also did not like having homework due the same day as an exam. I wish it was due a few days before the exam so we could look over the correct answers.
- I have learned more in Econ465 than I have learned in any class in my scholastic tenure. Many people may not enjoy econometrics and this is a difficult course, but Dr. Locke has made this subject extremely interesting. Because of this course, I have shifted my focus in my degree so that I will have an opportunity to expand on what I have gained from this course. If I could make one suggestion, it would be to allow everyone the option to work individually on the research project. The biggest challenge that I have faced is finding valuable time to meet with my group and also finding a system that works best to effectively write a detailed paper, collaborate ideas and data, etc. with the others in my group. Overall, this course is one of my favorite courses that I have taken at WKU or elsewhere.
- I enjoyed Dr. Locke as a teacher, because he explained the material well and was able to apply it to real world situations. He was very open to questions and is willing to help students. I would like to see more of the math behind the regressions explained as a part of the course.
- Young professor who really seems to care about his students and their grasp of the material. Keep him.
- I don't like when a teacher says "there is no attendance grade", but then gives a grade once a week just for being in class.

Western Kentucky University

Spring 2017 Full Term Course Evaluations

Course: ECON465002: REGRESSION & ECONOMETRIC

Instructor: Stephen Locke *

1 - What is your expected grade in this course?

Response Option	Weight	Frequency	Percent	Percent Responses	Means
A	(1)	6	40%		
B	(2)	8	53.33%		
C	(3)	1	6.67%		
D	(4)	0	0%		
F	(5)	0	0%		
				0 25 50 75 100	
Return Rate					
15/24 (62.5%)					

2 - My instructor is organized and well-prepared for class.

Response Option				Weight	Frequency	Percent	Percent Responses				Means							
Strongly Agree				(5)	11	73.33%												
Agree				(4)	4	26.67%												
Neutral				(3)	0	0%												
Disagree				(2)	0	0%												
Strongly Disagree				(1)	0	0%												
							0	25	50	75	100	Instructor		College Summary		Department Summary		
Return Rate		Mean	STD	Median	College Summary		Mean	STD	Median	Department Summary		Mean	STD	Median				
15/24 (62.5%)		4.73	0.46	5.00	5,250		4.37	0.87	5.00	1,091		4.35	0.86	5.00				

3 - Expectations for course assignments are clear and specific.

Response Option				Weight	Frequency	Percent	Percent Responses				Means						
Strongly Agree				(5)	8	53.33%											
Agree				(4)	6	40%											
Neutral				(3)	1	6.67%											
Disagree				(2)	0	0%											
Strongly Disagree				(1)	0	0%											
							0	25	50	75	100	Instructor		College Summary		Department Summary	
Return Rate		Mean	STD	Median	College Summary		Mean	STD	Median	Department Summary		Mean	STD	Median			
15/24 (62.5%)		4.47	0.64	5.00	5,250		4.26	0.95	5.00	1,091		4.20	0.93	4.00			

4 - Assignments/exams are aligned with course learning objectives.

Response Option				Weight	Frequency	Percent	Percent Responses				Means						
Strongly Agree				(5)	9	60%					4.60		4.36		4.34		
Agree				(4)	6	40%											
Neutral				(3)	0	0%											
Disagree				(2)	0	0%											
Strongly Disagree				(1)	0	0%											
							0	25	50	75	100	Instructor		College Summary		Department Summary	
Return Rate		Mean	STD	Median	College Summary		Mean		STD	Median	Department Summary		Mean		STD	Median	
15/24 (62.5%)		4.60	0.51	5.00	5,250		4.36		0.86	5.00	1,091		4.34		0.80	4.00	

Western Kentucky University

Spring 2017 Full Term Course Evaluations

Course: ECON465002: REGRESSION & ECONOMETRIC

Instructor: Stephen Locke *

5 - This course has effectively challenged me to think.

Response Option				Weight	Frequency	Percent	Percent Responses				Means			
Strongly Agree				(5)	14	93.33%								
Agree				(4)	0	0%								
Neutral				(3)	1	6.67%								
Disagree				(2)	0	0%								
Strongly Disagree				(1)	0	0%								
							0	25	50	75	100	Instructor	College Summary	Department Summary
Return Rate		Mean	STD	Median	College Summary		Mean	STD	Median	Department Summary		Mean	STD	Median
15/24 (62.5%)		4.87	0.52	5.00	5,250		4.33	0.89	5.00	1,091		4.39	0.80	5.00

6 - My instructor provides constructive feedback.

Response Option				Weight	Frequency	Percent	Percent Responses				Means				
Strongly Agree				(5)	11	73.33%									
Agree				(4)	3	20%									
Neutral				(3)	1	6.67%									
Disagree				(2)	0	0%									
Strongly Disagree				(1)	0	0%									
							0	25	50	75	100	Instructor		College Summary	Department Summary
Return Rate		Mean	STD	Median	College Summary		Mean	STD	Median	Department Summary		Mean	STD	Median	
15/24 (62.5%)		4.67	0.62	5.00	5,250		4.09	1.06	4.00	1,091		3.99	1.04	4.00	

7 - Overall, my instructor is effective.

Response Option				Weight	Frequency	Percent	Percent Responses				Means				
Strongly Agree				(5)	10	66.67%									
Agree				(4)	5	33.33%									
Neutral				(3)	0	0%									
Disagree				(2)	0	0%									
Strongly Disagree				(1)	0	0%									
							0	25	50	75	100	Instructor		College Summary	Department Summary
Return Rate		Mean	STD	Median	College Summary		Mean	STD	Median	Department Summary		Mean	STD	Median	
15/24 (62.5%)		4.67	0.49	5.00	5,250		4.21	1.01	5.00	1,091		4.20	0.98	4.00	

8 - I have learned a lot in this course.

Response Option				Weight	Frequency	Percent	Percent Responses				Means						
Strongly Agree				(5)	11	73.33%											
Agree				(4)	3	20%											
Neutral				(3)	1	6.67%											
Disagree				(2)	0	0%											
Strongly Disagree				(1)	0	0%											
							0	25	50	75	100	Instructor		College Summary		Department Summary	
Return Rate		Mean	STD	Median	College Summary		Mean	STD	Median	Department Summary		Mean	STD	Median			
15/24 (62.5%)		4.67	0.62	5.00	5,250		4.18	1.00	4.00	1,091		4.15	0.98	4.00			

Western Kentucky University

Spring 2017 Full Term Course Evaluations

Course: ECON465002: REGRESSION & ECONOMETRIC

Instructor: Stephen Locke *

9 - My instructor treats me fairly with regard to race, age, sex, religion, national origin, disability, gender identity, and sexual orientation.

Response Option				Weight	Frequency	Percent	Percent Responses				Means			
Strongly Agree				(5)	14	93.33%								
Agree				(4)	1	6.67%								
Neutral				(3)	0	0%								
Disagree				(2)	0	0%								
Strongly Disagree				(1)	0	0%								
							0	25	50	75	100	Instructor	College Summary	Department Summary
Return Rate		Mean	STD	Median	College Summary		Mean	STD	Median	Department Summary		Mean	STD	Median
15/24 (62.5%)		4.93	0.26	5.00	5,250		4.66	0.68	5.00	1,091		4.65	0.65	5.00

10 - Please provide additional feedback:




- I'm not mathematically or technologically inclined, but Dr. Locke has been awesome at answering all of my many questions and explaining things further if I need them. This class has been harder than I expected because it goes so in-depth, but I know that it's extremely applicable and has already begun changing the way I look at research and results. Dr. Locke is a really hard grader which can be frustrating because a lot of the conceptual stuff goes over my head (I'm totally not a math person), but he's good at giving opportunities to gain points back so our grades aren't totally horrid. Overall, while the class has been hard it hasn't been as awful as I thought it would be, which is a lot for a non-math person to admit!
- Ahhhhh! I have never had a course and teacher combination that fit so perfectly with my personality. This class was fun, it was intense, and the best part is when a family member or friend asked what classes I was taking and I had the opportunity to explain to them what this class was. Dr. Locke has very high expectations and it is evident that he is very detail oriented, which I appreciate. A fellow student in my section felt that Dr. Locke was either racist or discriminating against him for some other reason because even when his close was basically right it was counted wrong. After eavesdropping a little longer I realized that Dr. Locke would count his answer wrong when he was missing certain words or phrases in his answers. Well, duh. Those were key words or phrases, and without them the answer truly is wrong. Unless you account for all possible alterations in the answer, for example including "all other independent variables held constant" the answer is truly wrong. I understand that, and I like it. I'm obsessed with technicalities like that. I love that when computer programming (I took one semester of it) if you type one letter wrong in the code it will not work. I don't mean to call Dr. Locke a computer, but I do think that his expectations were high while still being reachable. He was helpful, especially with the project, and he was understanding. The only time that I felt like that wasn't the case was when he assigned homework the night of an exam. He knew that it was a lot of work and ended up altering the due date by 24 hours, but he did that just so that we would be familiar with the data set that would be on the test. If he wanted to do that he could have just posted the assignment as practice that we didn't have to turn in. Other than that one instance I think he was reasonable and understanding with all other situations. I have told everyone that I know what Econometrics is and what my project is over. I don't think I've been this excited to work on something in the entirety of my college career. Thank you Dr. Locke! Please don't change anything about the way that you do this course, except please don't give future students homework due the night of a test unless you absolutely have to. I have said it time and time again, WKU does not have a bad Economics teacher. They are all wonderful, funny, and intelligent professionals and I will be proud to graduate from this program.
- I like the fact that Dr. Locke is very straightforward in terms of his lectures, materials, homework, and exams. I wish we had spent more time working on Stata and the commands; even though it feels terrific when I finally figured out the correct commands, I would say a bit more in class Stata would be helpful. Nevertheless, he is a great professor when it comes to this subject.
- This a very difficult class but Dr. Locke is very helpful and you can tell he cares about his students
- This is probably one of the hardest classes that I have taken at WKU, but one of my favorites. I think it really takes everything that you learn in econ prior to and makes it applicable to real life.
- Really enjoyed this course. It is a challenging course at times but I feel that I have learned a lot of useful information that is applicable to real-life situations and careers. I appreciate that you use many "real-life" research questions as examples in the course, this made the content easier to understand and also helped me understand the application of the content. I do not know of any major things I would change about the course. Thanks!
- The lectures are very helpful. The notes and homework assignments are extremely useful too. Overall, the structure is perfect. I would just recommend to spend a little bit more time on lectures explaining the material because sometimes it felt like we were in a rush to go over all the slides. Definitely, one of the most useful classes I ever had.

Western Kentucky University



Fall 2018 Full Term Course Evaluations

Course: ECON465001: REGRESSION & ECONOMETRIC
Instructor: Stephen Locke *
Response Rate: 13/26 (50.00 %)

1 - What is your expected grade in this course?

Response Option	Weight	Frequency	Percent	Percent Responses	Means			
A	(1)	6	46.15%					
B	(2)	4	30.77%					
C	(3)	3	23.08%					
D	(4)	0	0.00%					
F	(5)	0	0.00%					
				0 25 50 100				
Response Rate								
13/26 (50.00%)								





2 - My instructor is organized and well-prepared for class.

Response Option		Weight	Frequency	Percent	Percent Responses	Means								
Strongly Agree		(5)	9	69.23%										
Agree		(4)	4	30.77%										
Neutral		(3)	0	0.00%										
Disagree		(2)	0	0.00%										
Strongly Disagree		(1)	0	0.00%										
					02550100	Question		College Summary		Department Summary				
Response Rate		Mean	STD	Median	College Summary		Mean	STD	Median	Department Summary		Mean	STD	Median
13/26 (50.00%)		4.69	0.48	5.00	5254		4.44	0.81	5.00	1069		4.39	0.82	5.00

3 - Expectations for course assignments are clear and specific.

Response Option				Weight	Frequency	Percent	Percent Responses		Means					
Strongly Agree				(5)	8	61.54%			4.62		4.32		4.24	
Agree				(4)	5	38.46%								
Neutral				(3)	0	0.00%								
Disagree				(2)	0	0.00%								
Strongly Disagree				(1)	0	0.00%								
02550100							Question		College Summary		Department Summary			
Response Rate		Mean	STD	Median	College Summary		Mean	STD	Median	Department Summary		Mean	STD	Median
13/26 (50.00%)		4.62	0.51	5.00	5254		4.32	0.93	5.00	1069		4.24	0.95	4.00

4 - Assignments/exams are aligned with course learning objectives.

Response Option		Weight	Frequency	Percent	Percent Responses	Means								
Strongly Agree		(5)	8	61.54%										
Agree		(4)	5	38.46%										
Neutral		(3)	0	0.00%										
Disagree		(2)	0	0.00%										
Strongly Disagree		(1)	0	0.00%										
					02550100	Question	College Summary	Department Summary						
Response Rate		Mean	STD	Median	College Summary		Mean	STD	Median	Department Summary		Mean	STD	Median
13/26 (50.00%)		4.62	0.51	5.00	5254		4.41	0.83	5.00	1069		4.34	0.83	5.00

Western Kentucky University

Fall 2018 Full Term Course Evaluations

Course: ECON465001: REGRESSION & ECONOMETRIC
Instructor: Stephen Locke *
Response Rate: 13/26 (50.00 %)

5 - This course has effectively challenged me to think.

Response Option				Weight	Frequency	Percent	Percent Responses		Means							
Strongly Agree				(5)	11	84.62%										
Agree				(4)	1	7.69%										
Neutral				(3)	1	7.69%										
Disagree				(2)	0	0.00%										
Strongly Disagree				(1)	0	0.00%										
							0	25	50	100	Question		College Summary		Department Summary	
Response Rate		Mean	STD	Median	College Summary		Mean	STD	Median	Department Summary		Mean	STD	Median		
13/26 (50.00%)		4.77	0.60	5.00	5254		4.38	0.86	5.00	1069		4.43	0.83	5.00		

6 - My instructor provides constructive feedback.

Response Option				Weight	Frequency	Percent	Percent Responses	Means						
Strongly Agree				(5)	7	53.85%								
Agree				(4)	4	30.77%								
Neutral				(3)	2	15.38%								
Disagree				(2)	0	0.00%								
Strongly Disagree				(1)	0	0.00%								
							0	25	50	100	Question	College Summary	Department Summary	
Response Rate		Mean	STD	Median	College Summary		Mean	STD	Median	Department Summary		Mean	STD	Median
13/26 (50.00%)		4.38	0.77	5.00	5254		4.13	1.04	4.00	1069		3.92	1.11	4.00

7 - Overall, my instructor is effective.

Response Option				Weight	Frequency	Percent	Percent Responses	Means						
Strongly Agree				(5)	9	69.23%								
Agree				(4)	4	30.77%								
Neutral				(3)	0	0.00%								
Disagree				(2)	0	0.00%								
Strongly Disagree				(1)	0	0.00%								
							0	25	50	100	Question	College Summary	Department Summary	
Response Rate		Mean	STD	Median	College Summary		Mean	STD	Median	Department Summary		Mean	STD	Median
13/26 (50.00%)		4.69	0.48	5.00	5254		4.27	0.96	5.00	1069		4.15	0.99	4.00

8 - I have learned a lot in this course.


Response Option				Weight	Frequency	Percent	Percent Responses	Means							
Strongly Agree				(5)	9	69.23%									
Agree				(4)	4	30.77%									
Neutral				(3)	0	0.00%									
Disagree				(2)	0	0.00%									
Strongly Disagree				(1)	0	0.00%									
								0	25	50	100	Question	College Summary	Department Summary	
Response Rate		Mean	STD	Median	College Summary		Mean	STD	Median	Department Summary		Mean	STD	Median	
13/26 (50.00%)		4.69	0.48	5.00	5254		4.23	0.97	5.00	1069		4.13	1.01	4.00	

Western Kentucky University

Fall 2018 Full Term Course Evaluations

Course: ECON465001: REGRESSION & ECONOMETRIC
Instructor: Stephen Locke *
Response Rate: 13/26 (50.00 %)

9 - My instructor treats me fairly with regard to race, age, sex, religion, national origin, disability, gender identity, and sexual orientation.

Response Option		Weight	Frequency	Percent	Percent Responses	Means								
Strongly Agree		(5)	10	76.92%		4.77		4.74		4.71				
Agree		(4)	3	23.08%										
Neutral		(3)	0	0.00%										
Disagree		(2)	0	0.00%										
Strongly Disagree		(1)	0	0.00%										
					0	25	50	100	Question	College Summary	Department Summary			
Response Rate		Mean	STD	Median	College Summary		Mean	STD	Median	Department Summary		Mean	STD	Median
13/26 (50.00%)		4.77	0.44	5.00	5254		4.74	0.56	5.00	1069		4.71	0.58	5.00

10 - Please provide additional feedback:

Response Rate 4/26 (15.38%)

- I love this class. I think Dr. Locke is an amazing professor, and he makes sure that we really understand the content. Super brilliant and very relatable too. I have zero complaints.
- Dr. Locke is a great professor. I learned so much in his class. I thought his class was challenging but fair.
- There are so many great things I could say about Dr. Locke. This is possibly one of the most challenging classes I've ever taken. However, Dr. Locke has been a great teacher and has been able to convey very difficult content in a way that somewhat makes sense.
- Dr. Locke is by far one of the best professors I have had. He is very knowledgeable, explains the material in a way that is easy to understand, and most of all is one of the most caring educators I have met. I would take Dr. Locke again in a heartbeat.

Western Kentucky University

Fall 2018 Full Term Course Evaluations

Course: ECON465002: REGRESSION & ECONOMETRIC
Instructor: Stephen Locke *
Response Rate: 10/17 (58.82 %)

1 - What is your expected grade in this course?

Response Option	Weight	Frequency	Percent	Percent Responses	Means			
A	(1)	4	40.00%					
B	(2)	4	40.00%					
C	(3)	2	20.00%					
D	(4)	0	0.00%					
F	(5)	0	0.00%					
				0 25 50 100				
Response Rate								
10/17 (58.82%)								

2 - My instructor is organized and well-prepared for class.

Response Option				Weight	Frequency	Percent	Percent Responses	Means					
Strongly Agree				(5)	7	70.00%							
Agree				(4)	2	20.00%							
Neutral				(3)	1	10.00%							
Disagree				(2)	0	0.00%							
Strongly Disagree				(1)	0	0.00%							
							0 25 50 100	Question	College Summary	Department Summary			
Response Rate		Mean	STD	Median	College Summary		Mean	STD	Median	Department Summary	Mean	STD	Median
10/17 (58.82%)		4.60	0.70	5.00	5254		4.44	0.81	5.00	1069	4.39	0.82	5.00

3 - Expectations for course assignments are clear and specific.

Response Option		Weight	Frequency	Percent	Percent Responses	Means								
Strongly Agree		(5)	8	80.00%	<div><div></div></div>	<div>4.60</div>	<div>4.32</div>		<div>4.24</div>					
Agree		(4)	1	10.00%	<div><div></div></div>									
Neutral		(3)	0	0.00%	<div><div></div></div>									
Disagree		(2)	1	10.00%	<div><div></div></div>									
Strongly Disagree		(1)	0	0.00%	<div><div></div></div>									
0 25 50 100						Question	College Summary		Department Summary					
Response Rate		Mean	STD	Median	College Summary		Mean	STD	Median	Department Summary		Mean	STD	Median
10/17 (58.82%)		4.60	0.97	5.00	5254		4.32	0.93	5.00	1069		4.24	0.95	4.00

4 - Assignments/exams are aligned with course learning objectives.

Response Option		Weight	Frequency	Percent	Percent Responses	Means								
Strongly Agree		(5)	7	70.00%										
Agree		(4)	3	30.00%										
Neutral		(3)	0	0.00%										
Disagree		(2)	0	0.00%										
Strongly Disagree		(1)	0	0.00%										
					0 25 50 100	Question	College Summary	Department Summary						
Response Rate		Mean	STD	Median	College Summary		Mean	STD	Median	Department Summary		Mean	STD	Median
10/17 (58.82%)		4.70	0.48	5.00	5254		4.41	0.83	5.00	1069		4.34	0.83	5.00

Western Kentucky University

Fall 2018 Full Term Course Evaluations

Course: ECON465002: REGRESSION & ECONOMETRIC
Instructor: Stephen Locke *
Response Rate: 10/17 (58.82 %)

5 - This course has effectively challenged me to think.

Response Option		Weight	Frequency	Percent	Percent Responses	Means								
Strongly Agree		(5)	8	80.00%										
Agree		(4)	2	20.00%										
Neutral		(3)	0	0.00%										
Disagree		(2)	0	0.00%										
Strongly Disagree		(1)	0	0.00%										
					0	25	50	100	Question	College Summary	Department Summary			
Response Rate		Mean	STD	Median	College Summary		Mean	STD	Median	Department Summary		Mean	STD	Median
10/17 (58.82%)		4.80	0.42	5.00	5254		4.38	0.86	5.00	1069		4.43	0.83	5.00

6 - My instructor provides constructive feedback.

Response Option				Weight	Frequency	Percent	Percent Responses	Means							
Strongly Agree				(5)	6	60.00%									
Agree				(4)	4	40.00%									
Neutral				(3)	0	0.00%									
Disagree				(2)	0	0.00%									
Strongly Disagree				(1)	0	0.00%									
							0	25	50	100	Question	College Summary	Department Summary		
Response Rate		Mean	STD	Median	College Summary		Mean	STD	Median	Department Summary		Mean	STD	Median	
10/17 (58.82%)		4.60	0.52	5.00	5254		4.13	1.04	4.00	1069		3.92	1.11	4.00	

7 - Overall, my instructor is effective.

Response Option		Weight	Frequency	Percent	Percent Responses	Means								
Strongly Agree		(5)	5	50.00%										
Agree		(4)	5	50.00%										
Neutral		(3)	0	0.00%										
Disagree		(2)	0	0.00%										
Strongly Disagree		(1)	0	0.00%										
					0	25	50	100	Question	College Summary	Department Summary			
Response Rate		Mean	STD	Median	College Summary		Mean	STD	Median	Department Summary		Mean	STD	Median
10/17 (58.82%)		4.50	0.53	4.50	5254		4.27	0.96	5.00	1069		4.15	0.99	4.00

8 - I have learned a lot in this course.

Response Option				Weight	Frequency	Percent	Percent Responses	Means						
Strongly Agree				(5)	5	50.00%								
Agree				(4)	5	50.00%								
Neutral				(3)	0	0.00%								
Disagree				(2)	0	0.00%								
Strongly Disagree				(1)	0	0.00%								
							0	25	50	100	Question	College Summary	Department Summary	
Response Rate		Mean	STD	Median	College Summary		Mean	STD	Median	Department Summary		Mean	STD	Median
10/17 (58.82%)		4.50	0.53	4.50	5254		4.23	0.97	5.00	1069		4.13	1.01	4.00

Western Kentucky University

Fall 2018 Full Term Course Evaluations

Course: ECON465002: REGRESSION & ECONOMETRIC
Instructor: Stephen Locke *
Response Rate: 10/17 (58.82 %)

9 - My instructor treats me fairly with regard to race, age, sex, religion, national origin, disability, gender identity, and sexual orientation.

Response Option		Weight	Frequency	Percent	Percent Responses	Means								
Strongly Agree		(5)	8	80.00%		4.80		4.74		4.71				
Agree		(4)	2	20.00%										
Neutral		(3)	0	0.00%										
Disagree		(2)	0	0.00%										
Strongly Disagree		(1)	0	0.00%										
					0	25	50	100	Question	College Summary	Department Summary			
Response Rate		Mean	STD	Median	College Summary		Mean	STD	Median	Department Summary		Mean	STD	Median
10/17 (58.82%)		4.80	0.42	5.00	5254		4.74	0.56	5.00	1069		4.71	0.58	5.00

10 - Please provide additional feedback:

Response Rate 5/17 (29.41%)

- Having previously taken ECON 307, much of the semester was simply a review of regression topics covered in that course. However, this was my first exposure to Stata, and Dr. Locke's explanation of the software and homework assignments made learning to use the program a smooth transition.
- Challenging yet educational course. Would recommend to anyone interested in going into graduate school.
- The most difficult part of this course is using Stata. I think that a compilation of all the relevant Stata commands could be extremely beneficial and help students learn to use the program effectively.
- Very good class Dr. Locke takes a what could be a very boring class and makes it interesting and thought provoking.
- He goes very slowly to make sure we all understand things. However he doesn't really teach stata much. We have assignments done in stata and we have basic knowledge on using it. I feel as though our project was not at its best because we weren't sure exactly what we were doing. Overall one of my favorite professors though.