

# Homelessness Crisis in United States

By Stephen Blount





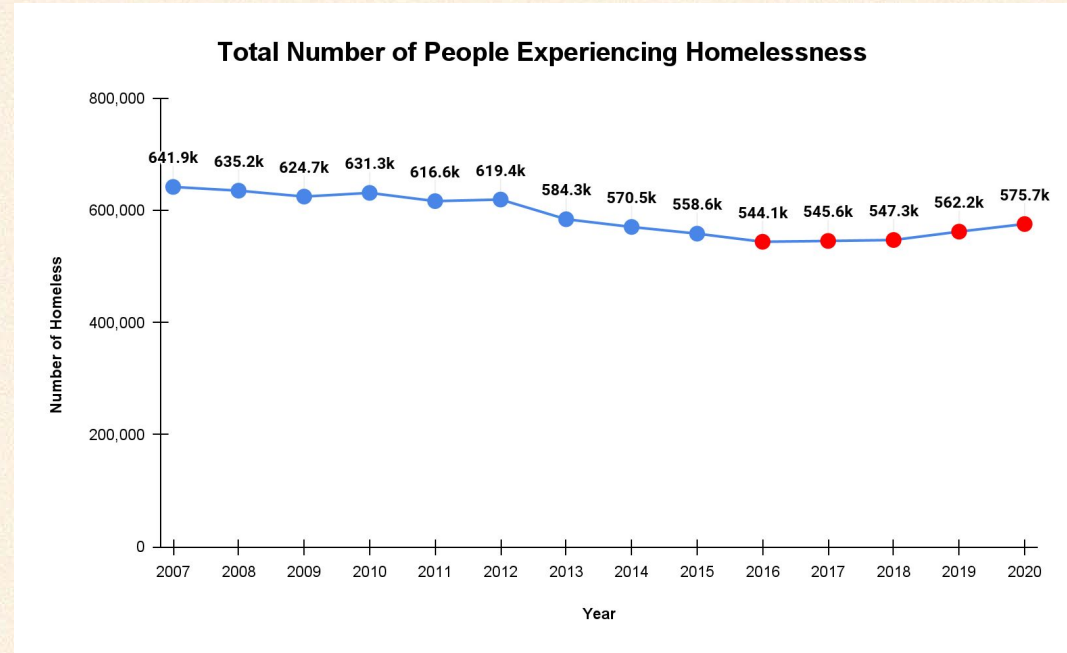
# 575,714

Individuals experiencing homelessness (2020)



# The Dilemma

- Homelessness has been on the rise since 2016
- 2020 saw a 2.4% increase in population size



# Challenges

- Homelessness is a complex socioeconomic problem
- Factors in one state do not necessarily contribute to factors in another
- Highly volatile



# GOAL

Forecast the population of homeless within each State in the U.S.

- Increase effectiveness of planning & resource allocation

# SOLUTION

Construct a time-series predictive model

- U.S.Department of Housing and Urban Development





# MEASURES OF SUCCESS

## Non-technical

- See a negative trend in true homelessness population

## Technical

- High model accuracy

# RISKS


Low prediction of homelessness

- Reduce resource allocation prematurely



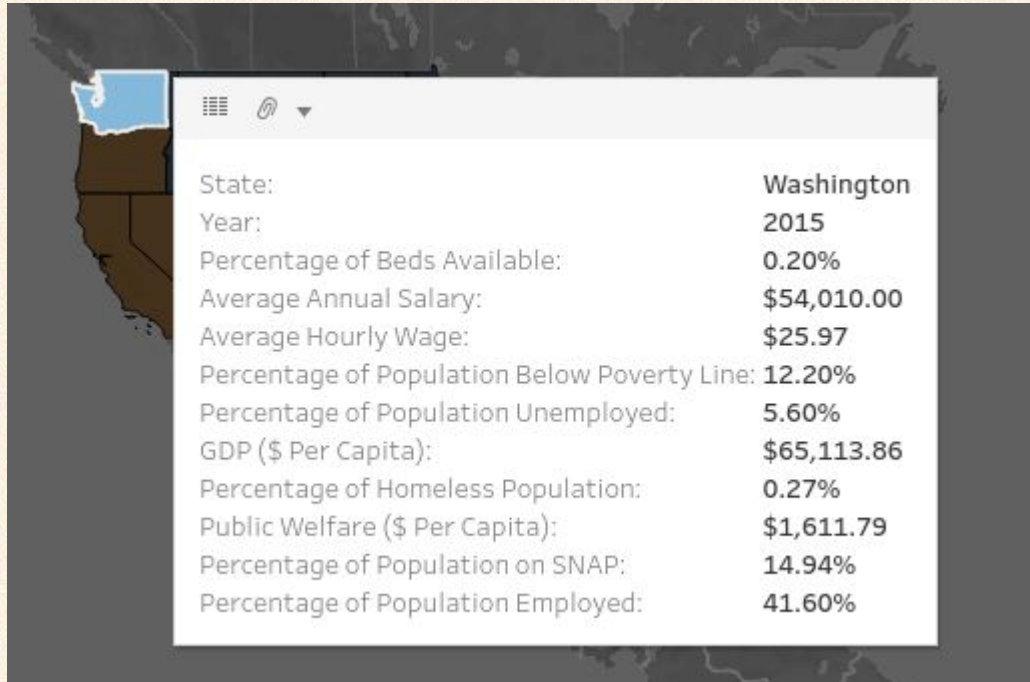
---

# Tableau Dashboard





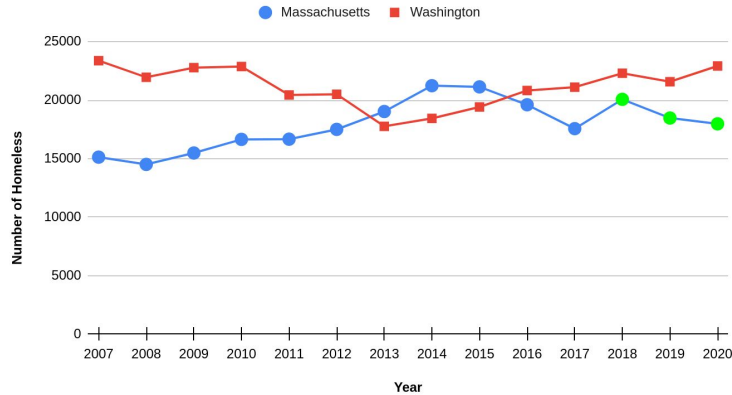
# Tableau Dashboard



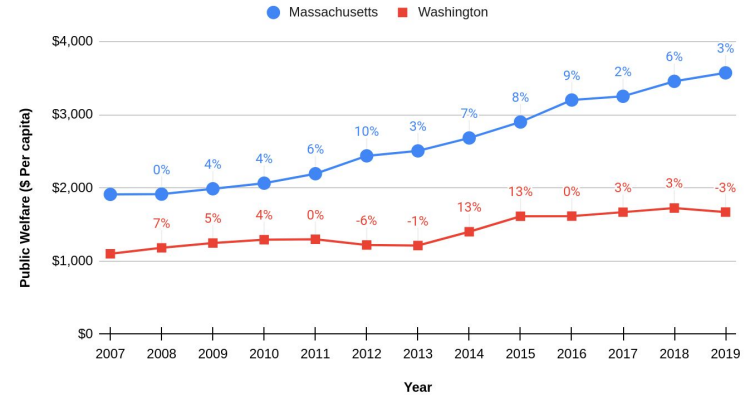


# Initial Results

Size of Homeless Population Over Time




Public Welfare Spend Over Time



# FUTURE WORK

- Collect homelessness population data on a monthly basis
- Compile cost of living data associated with each state





# Thanks!

Any questions?

Tableau Link:

[https://10ay.online.tableau.com/t/stephenblount/views/HomelessnessAnalysis/Dashboard1/6e14483c-d66f-40b8-97dc-1ce2e4e47007/b71f12f0-affa-463b-8336-7919fb6be8aa?:display\\_count=n&:showVizHome=n&:origin=viz\\_share\\_link](https://10ay.online.tableau.com/t/stephenblount/views/HomelessnessAnalysis/Dashboard1/6e14483c-d66f-40b8-97dc-1ce2e4e47007/b71f12f0-affa-463b-8336-7919fb6be8aa?:display_count=n&:showVizHome=n&:origin=viz_share_link)

# RESOURCES

U.S. Bureau of Labor Statistics:

- <https://www.bls.gov/oes/tables.htm>

U.S. Department of Housing and Urban Development:

- <https://www.hudexchange.info/resource/6291/2020-ahar-part-1-pit-estimates-of-homelessness-in-the-us/>

Annual Unemployment Rate:

- <https://www.icip.iastate.edu/tables/employment/unemployment-states>
- <https://beta.bls.gov/dataQuery/search>

Census Data:

- <https://www.hudexchange.info/resource/6291/2020-ahar-part-1-pit-estimates-of-homelessness-in-the-us/>
- <https://www.census.gov/data/tables/time-series/demo/popest/intercensal-2000-2010-state.html>

Bureau of Economic Analysis:

- <https://apps.bea.gov/itable/iTable.cfm?ReqID=70&step=1>

Tax Revenue:

- <https://www.census.gov/programs-surveys/stc/data/datasets.html>
- <https://cfo.dc.gov/node/232092>

Poverty Line Data:

- <https://www.census.gov/programs-surveys/saipe/data/datasets.2019.html>

Public Welfare Spending:

- <https://www.taxpolicycenter.org/statistics/state-and-local-general-expenditures-capita>

SNAP Data:

- <https://www.fns.usda.gov/pd/supplemental-nutrition-assistance-program-snap>