

## Filter Panel

Age

18

64

Region

All

Location

All

StoreName

All

Gender

All

## Customer Shopping Sales Trend Analysis

Elevate your Shopping Experience

512.77K

Total Sales

100

Count of CustomerID

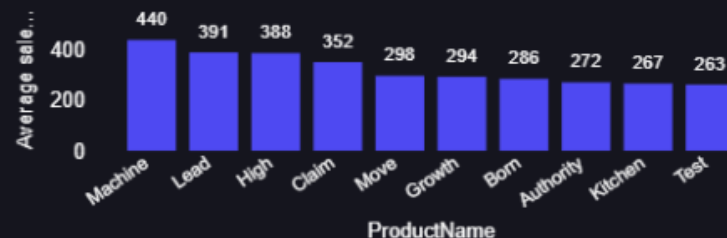
5.13K

Average sales per customer

Electronics

Top Category Sold

Average sales per customer by Product Name



Total Sales by Month



Total Sales by Region and Category



Sales and ProductID by Store

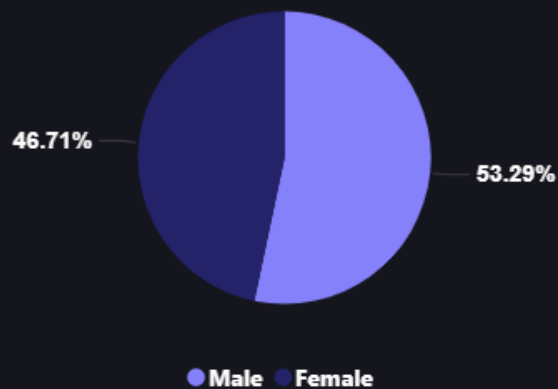


### Total Sales by Customer's City

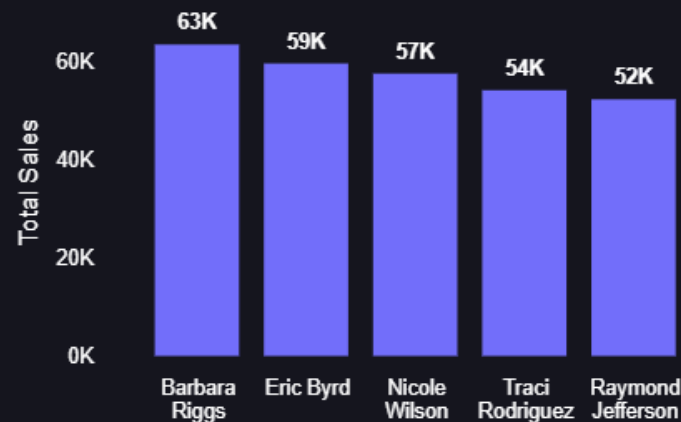
Customer's City



### Total Sales by Gender



### Impact on Total Sales by Manager



### Total Sales by Year and Category

