






	FD	AP	SPD	HDG	ALT	VS	NAV	VNAV	<u>SHIFT</u>
	XPDR	YD	ATHR	CDI	FLC	^	^^	BC	APPR
	IDENT	ADF1 ADF2	TOGA N1	HDG-S DEG-S	RNG▲	▼	▼▼	CAUT WARN	VOR LOC
	FUEL TANK	NAV1	↔	NAV TAXI LGHT	RNG▼	PROC	DIR	FPL	<u>CLR</u>
	FUEL PUMP	NAV2	↔	BCN LOGO LGHT	MENU	CLR	7	8	9
	X-CAM	COM1	↔	LAND RWY LGHT	CRSR	ENT	4	5	6
ACFT MENU	FMC	COM2	↔	STRBE PULSE LGHT	FMS IN▲	FMS OUT▲	1	2	3
GEAR		PARK BRAKE			FMS IN▼	FMS OUT▼	-	0	.