

~~13~~
Office Corr

RAMSEY COUNTY SPECIAL GENERAL ELECTION

COUNTY COMMISSIONER DISTRICT 3

FEBRUARY 25, 1997

Official
Results

Run Date: 02/26/97
Run Time: 09:44 AM
With 28 of 28 precincts reporting

Ramsey County Special General Election
County Commissioner District 3
Held February 25, 1997

Report: Official Canvass

	Votes	Percent		Votes	Percent
01 = Over Votes	4		03 = Patricia "Pat" Lindgren	1,905	46.01%
02 = Under Votes	1		04 = Janice Rettman	2,213	53.45%
			05 = Write-Ins	22	0.53%

Precinct

City of Falcon Heights

	01	02	03	04	05
0035	1	0	0	130	58
0040	2	0	0	116	93

City of St. Paul

	01	02	03	04	05
0265	1-2	0	1	97	38
0270	1-3	0	0	63	22
0275	1-4	0	0	43	24
0290	1-7	0	0	113	76
0295	1-8	0	0	104	24
0300	1-9	0	0	118	41
0305	1-10	0	0	55	37
0620	4-4	0	0	101	96
0625	4-5	0	0	87	55
0645	4-9	0	0	73	36
0650	4-10	0	0	54	20

Run Date: 02/26/97
 Run Time: 09:44 AM
 With 28 of 28 precincts reporting

Ramsey County Special General Election
 County Commissioner District 3
 Held February 25, 1997

Report: Official Canvass

01 = Over Votes	Votes	4	Percent			
02 = Under Votes		1				
				03 = Patricia "Pat" Lindgren	Votes	Percent
				04 = Janice Rettman	1,905	46.01%
				05 = Write-Ins	2,213	53.45%
					22	0.53%

		01	02	03	04	05
<u>Precinct</u>						
0655	4-11	0	0	92	72	1
0720	5-1	0	0	48	89	0
0725	5-2	0	0	70	228	0
0735	5-4	0	0	22	32	0
0740	5-5	0	0	58	155	1
0745	5-6	1	0	35	73	1
0750	5-7	0	0	28	84	1
0755	5-8	0	0	34	20	0
0770	5-11	1	0	83	283	0
0775	5-12	0	0	69	144	2
0780	5-13	1	0	61	124	1
0795	5-16	0	0	70	122	1
0800	5-17	0	0	30	73	1
0805	5-18	0	0	42	66	0
0810	5-19	1	0	9	28	0

Run Date: 02/26/97
 Run Time: 09:44 AM
 With 28 of 28 precincts reporting

Ramsey County Special General Election
County Commissioner District 3
Held February 25, 1997

Report: Official Canvass

	Votes		Votes
01 = Spoiled Ballots	92	05 = Regular Absentee	447
02 = Registered at 7:00 a.m.	34,322	06 = Total Ballots Counted	4,145
03 = Registering on Election Day	41	07 = Total Ballots Returned	0
04 = Signatures on Voter List	3,706	08 = Total Persons Voting	4,140

	01	02	03	04	05	06	07	08
--	----	----	----	----	----	----	----	----

Precinct

City of Falcon Heights

0035	1	2	1,865	1	178	11	188	0	188
0040	2	1	1,448	0	205	5	210	0	210

City of St. Paul

0265	1-2	1	947	0	132	4	136	0	135
0270	1-3	0	657	7	80	5	85	0	85
0275	1-4	0	928	1	64	3	67	0	67
0290	1-7	0	1,599	2	172	19	191	0	191
0295	1-8	1	931	3	126	4	130	0	130
0300	1-9	0	1,271	1	153	7	160	0	160
0305	1-10	0	697	2	86	6	92	0	92
0620	4-4	0	1,571	2	182	17	199	0	199
0625	4-5	0	1,601	0	134	9	143	0	143
0645	4-9	1	1,222	0	96	13	109	0	109
0650	4-10	0	1,356	3	67	11	78	0	78
0655	4-11	1	1,264	1	165	8	165	0	165
0720	5-1	80	1,138	1	123	15	137	0	137
0725	5-2	1	1,509	1	260	38	298	0	298

Run Date: 02/26/97
 Run Time: 09:44 AM
 With 28 of 28 precincts reporting

Ramsey County Special General Election
County Commissioner District 3
Held February 25, 1997

Report: Official Canvass

01 = Spoiled Ballots	Votes	92	05 = Regular Absentee	Votes	447
02 = Registered at 7:00 a.m.	34,322		06 = Total Ballots Counted	4,145	
03 = Registering on Election Day	41		07 = Total Ballots Returned	0	
04 = Signatures on Voter List	3,706		08 = Total Persons Voting	4,140	

Precinct		01	02	03	04	05	06	07	08
0735	5-4	2	1,104	0	48	6	54	0	54
0740	5-5	1	1,449	2	177	37	214	0	214
0745	5-6	0	1,055	1	96	14	110	0	109
0750	5-7	0	830	1	101	12	113	0	113
0755	5-8	0	440	2	46	8	54	0	54
0770	5-11	0	1,864	1	311	54	367	0	366
0775	5-12	1	1,511	2	172	43	215	0	215
0780	5-13	0	1,254	5	159	28	187	0	186
0795	5-16	0	2,057	1	144	49	193	0	193
0800	5-17	0	988	0	95	9	104	0	104
0805	5-18	0	1,081	1	98	10	108	0	108
0810	5-19	0	685	0	36	2	38	0	37

Run Date: 02/26/97
 Run Time: 09:44 AM
 With 28 of 28 precincts reporting

Ramsey County Special General Election
 County Commissioner District 3
 Held February 25, 1997

Report: Precinct Registration Detail

<u>Precinct</u>		<u>Voters Registered At 7:00 a.m.</u>	<u>Voters Registered At The Polls</u>	<u>Total Ballots Cast</u>	<u>Percent Voter Turnout</u>	<u>Percent Registrations Increase</u>	<u>Number of Regular Absentee Ballots</u>
<u>City of Falcon Heights</u>							
0035	1	1,865	1	188	10.08%	0.05%	11
0040	2	1,448	0	210	14.50%	0.00%	5
Falcon Heights Totals		3,313	1	398	12.01%	0.03%	16
<u>City of St. Paul</u>							
0265	1-2	947	0	136	14.36%	0.00%	4
0270	1-3	657	7	85	12.80%	1.07%	5
0275	1-4	928	1	67	7.21%	0.11%	3
0290	1-7	1,599	2	191	11.93%	0.13%	19
0295	1-8	931	3	130	13.92%	0.32%	4
0300	1-9	1,271	1	160	12.58%	0.08%	7
0305	1-10	697	2	92	13.16%	0.29%	6
Ward 1 Subtotals		7,030	16	861	12.22%	0.23%	48
0620	4-4	1,571	2	199	12.65%	0.13%	17
0625	4-5	1,601	0	143	8.93%	0.00%	9
0645	4-9	1,222	0	109	8.92%	0.00%	13
0650	4-10	1,356	3	78	5.74%	0.22%	11
0655	4-11	1,264	1	173	13.68%	0.08%	8

Run Date: 02/26/97
 Run Time: 09:44 AM
 With 28 of 28 precincts reporting

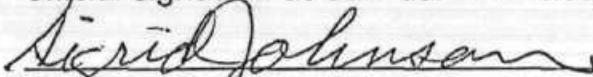
Ramsey County Special General Election
 County Commissioner District 3
 Held February 25, 1997

Report: Precinct Registration Detail


Precinct		Voters Registered At 7:00 a.m.	Voters Registered At The Polls	Total Ballots Cast	Percent Voter Turnout	Percent Registrations Increase	Number of Regular Absentee Ballots
Ward 4 Subtotals		7,014	6	702	10.00%	0.09%	58
0720	5-1	1,138	1	137	12.03%	0.09%	15
0725	5-2	1,509	1	298	19.74%	0.07%	38
0735	5-4	1,104	0	54	4.89%	0.00%	6
0740	5-5	1,449	2	214	14.75%	0.14%	37
0745	5-6	1,055	1	110	10.42%	0.09%	14
0750	5-7	830	1	113	13.60%	0.12%	12
0755	5-8	440	2	54	12.22%	0.45%	8
0770	5-11	1,864	1	367	19.68%	0.05%	54
0775	5-12	1,511	2	215	14.21%	0.13%	43
0780	5-13	1,254	5	187	14.85%	0.40%	28
0795	5-16	2,057	1	193	9.38%	0.05%	49
0800	5-17	988	0	104	10.53%	0.00%	9
0805	5-18	1,081	1	108	9.98%	0.09%	10
0810	5-19	685	0	38	5.55%	0.00%	2
Ward 5 Subtotals		16,965	18	2,192	12.91%	0.11%	325
St. Paul Totals		31,009	40	3,755	12.09%	0.13%	431
Final Totals		34,322	41	4,153	12.09%	0.12%	447

We, the legally constituted county canvassing board, certify that we have herein specified the names of the persons receiving votes and the number of votes received by each within the county at the Special General Election held on February 25, 1997.


As appears by the returns of said election in the several precincts in Ramsey County, duly returned to, filed, opened, and canvassed, and now remaining on file in the office of the county auditor. Witness our official signature at St. Paul in Ramsey County this 25th day of February, 1997.



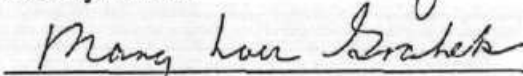
Member of the County Board




Member of the County Board



County Auditor



District Court Administrator


Mayor of St. Paul

State of Minnesota

County of Ramsey

I, Chris Samuel, deputy county auditor within and for
said county do hereby certify the within and foregoing pages
to be a full and correct copy of the original abstract and
return of the votes cast in the Special General Election for
county offices held in said county on the 25th day of February, 1997.

Witness my hand and official seal of said office at the county seat
in said county this 26th day of February, 1997.



Deputy County Auditor

