

Credit Card Transaction Report

Q2

2.54K

Q3

2.54K

Q1

2.53K

Q4

2.50K

F

739.0...

M

738.9...

Revenue

55M

Intrest

8M

Amount

45M

Count

656K

Week_Start_Date

All

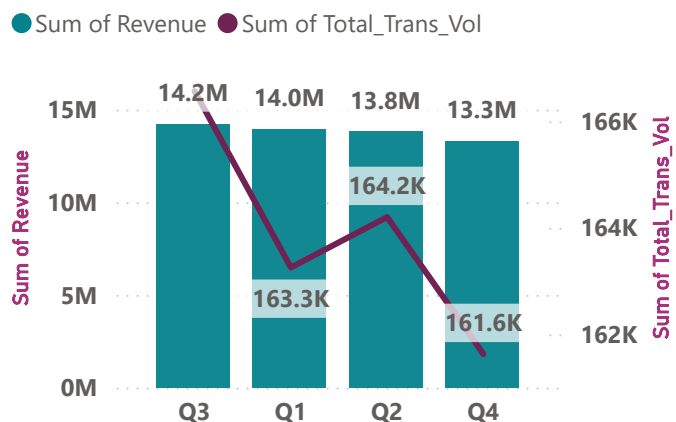
LOW

MED

HIGH

Card_Category	Sum of Revenue	Sum of Interest_Earned	Sum of Total_Trans_Amt
Platinum	11,35,608.05	1,61,629.05	953314
Gold	24,54,072.16	3,73,784.16	2024078
Silver	55,86,332.28	8,12,081.28	4586746
Blue	4,61,39,397.74	64,95,887.74	36957875
Total	5,53,15,410.23	78,43,382.23	44522013

Qtr Revenue and Total Transaction



Silver

740.41M

Blue

738.99M

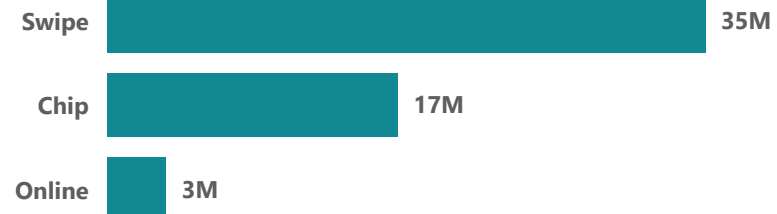
Gold

738.42M

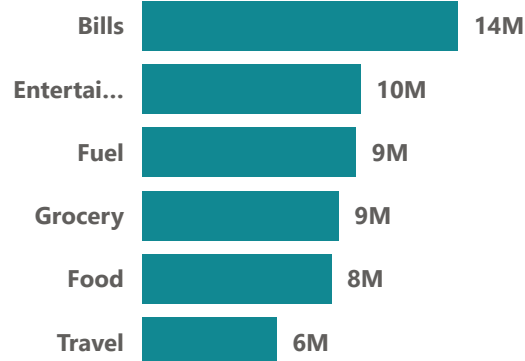
Platinum

729.88M

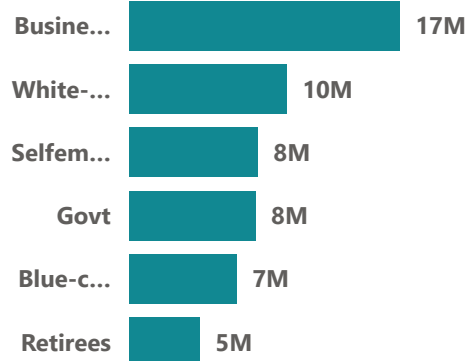
Revenue by Exp Type



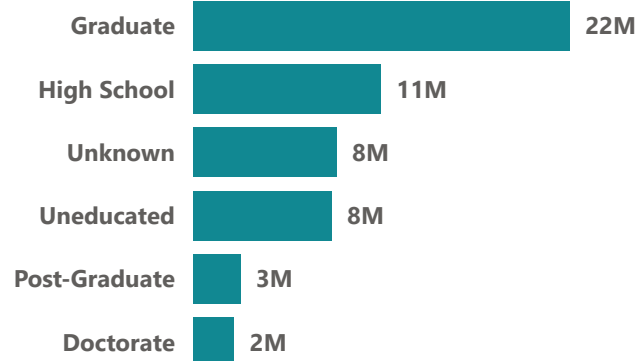
Revenue by Exp Type



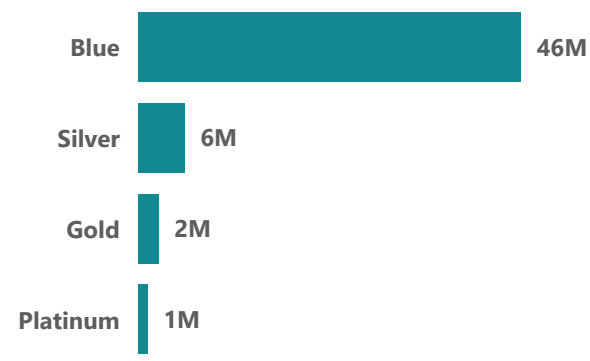
Revenue by Customer Job



Revenue by Education



Revenue by Card Category



Credit Card Customer Report

Revenue

55M

Intrest

8M

Amount

45M

CSS

10K

Q2

2.54K

Q3

2.54K

Q1

2.53K

Q4

2.50K

Week_Start_Date

All

M

30.22M

F

25.09M

Silver

740.41M

Blue

738.99M

Gold

738.42M

Platinum

729.88M

Swipe

739.89M

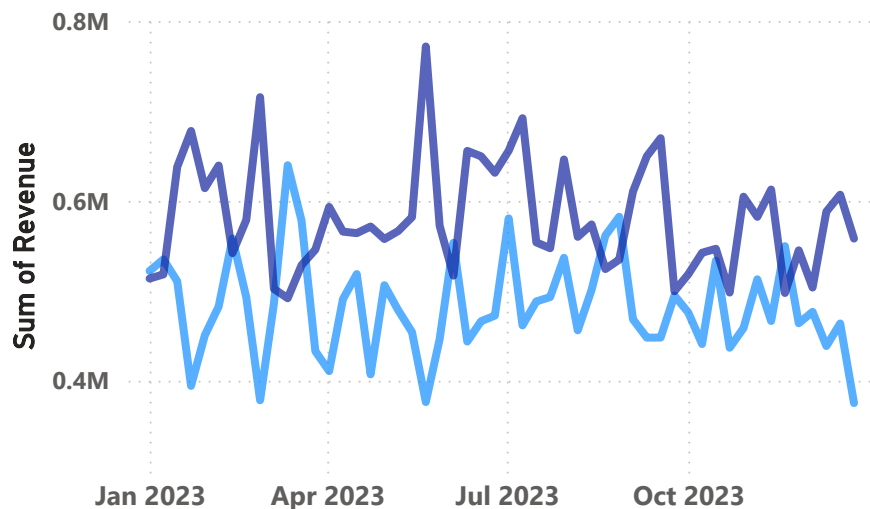
Online

737.14M

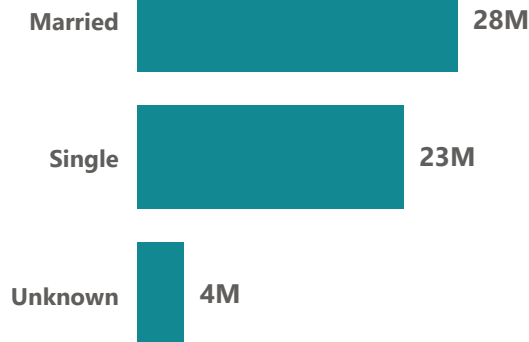
Chip

736.88M

Revenue by Week

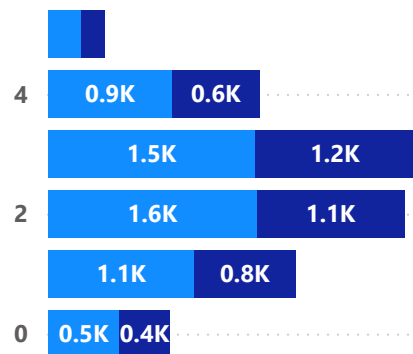


Revenue by Exp Type

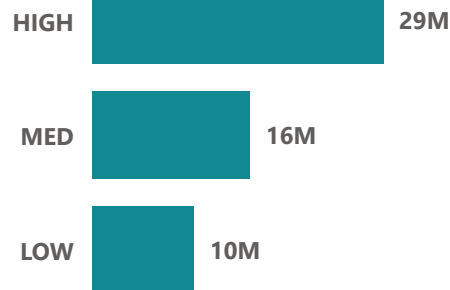


Revenue by Dependent

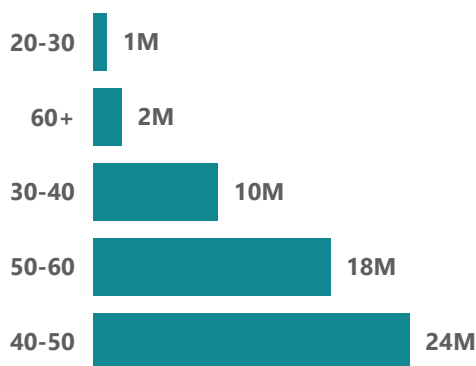
Gender ● F ● M



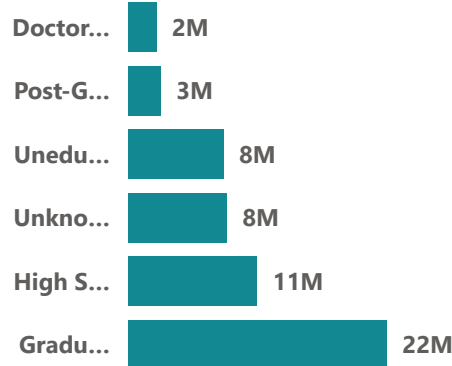
Revenue by Income Group



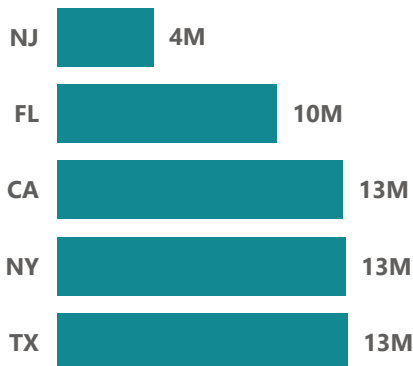
Revenue by Age - Group



Revenue by Education



Top 5 STATES



Customer_Job	Sum of Revenue	Sum of Interest_Earned	Sum of Income
Businessman	1,73,87,832.31	25,39,390.31	186959919
White-collar	1,01,14,655.93	14,41,073.93	103930055
Selfemployeed	82,61,757.81	11,19,741.81	75313288
Govt	81,11,701.37	11,60,016.37	88773989
Total	5,53,15,410.23	78,43,382.23	575914439