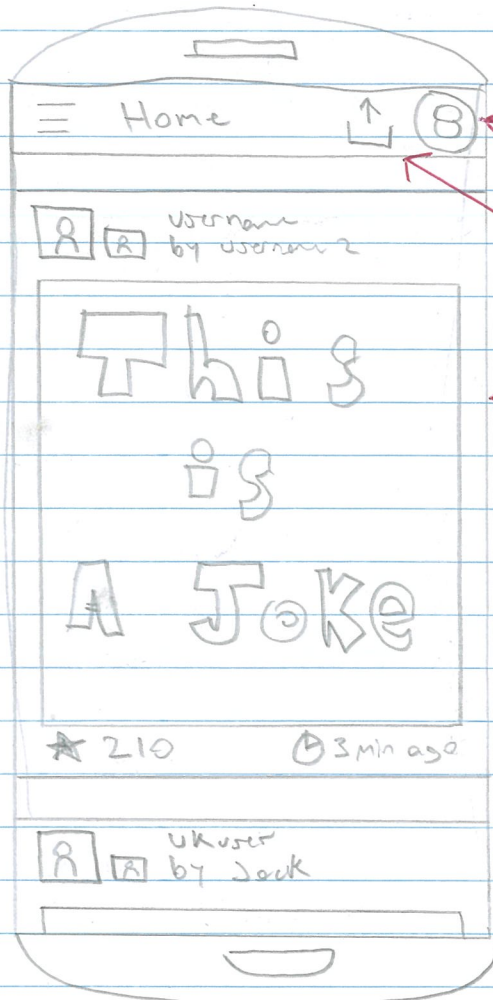


Meme App Sketches (1)

View

a)



"Main View" (Home)

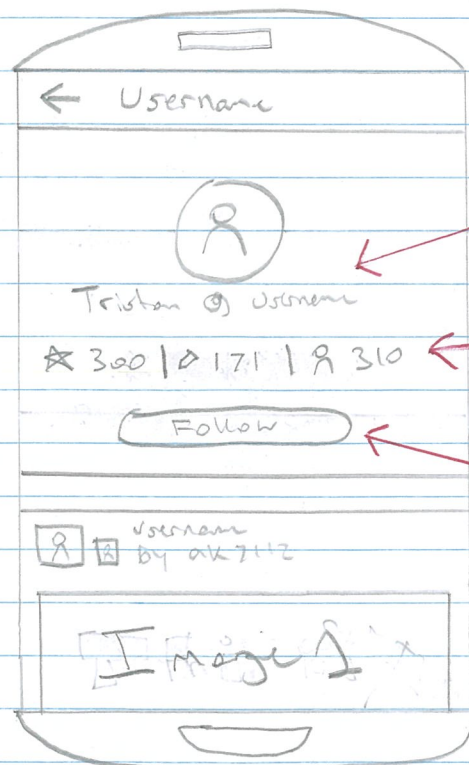
User Profile /
Sign In link

upload Image (media)
(might move)

Meme card, displays
original image with
user manipulation

One tap for "expand"
function, two tap to
award points
(might remain friendly)

b)



"Profile View"

Name should be first
name and username need
to be identifier for friend
(like snapchat)

statistics
★ points
📄 posts
👤 Followers

Follow Friends

A Followback considers
the two profiles
"Friends"

user posts

Meme App Sketches (3)

View

c)



"Side Menu option"


Settings & Account and notification settings

Edit → Simple profile
Profile image, username modification

Network & show users you are following / following you

Find Users & Find Friends
(Where FB comes in handy)

d)



"Alternate Navigation to view a"

↑↑ → Home

↑↑ → ~~Re~~ Trending Meme
conversations

⬆ → Upload Image
(will later implement
videos and standalone
memes)

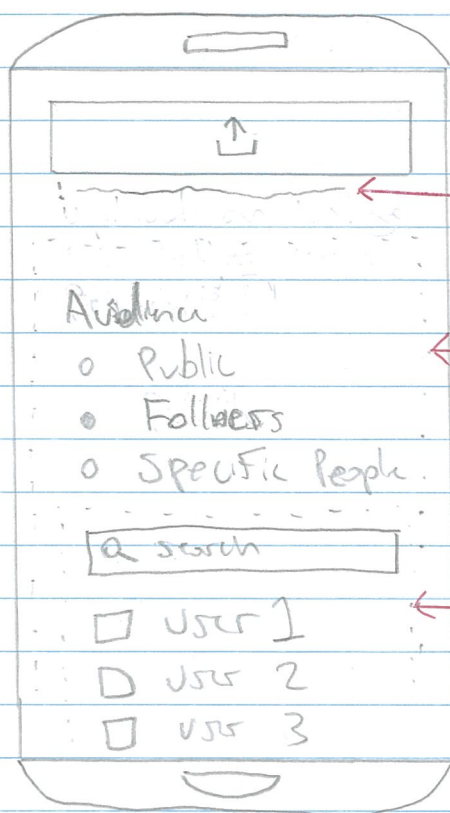
🔔 → Notifications

≡ → open's side menu

Meme App Sketches (4)

View

e)




"Media Upload"

← "Upload an image for other users to meme"

← show this interface when an image is successfully previewed

← show this interface if "specific people" is selected

f)



"Meme Focus"

← Forget stars and time

← show Meme it box if ~~the~~ time for meme has not expired

← show text input when format is selected

← List memes of other users/rate

Meme sketcher (2)

Site map

