

OUTPUT

File Edit Selection View Go Run Terminal Help stuti.c - EMPLOYEE - Visual Studio Code

EXPLORER

- EMPLOYEE
 - hii
 - a.exe
 - EMP.DAT
 - stuti employee mana...
 - stuti.c

PROBLEMS OUTPUT DEBUG CONSOLE TERMINAL

Windows PowerShell
Copyright (C) Microsoft Corporation. All rights reserved.

Install the latest PowerShell for new features and improvements! <https://aka.ms/PSWindows>

```
PS C:\Users\STUTI JUNEJA\OneDrive\Desktop\EMPLOYEE> gcc stuti.c
PS C:\Users\STUTI JUNEJA\OneDrive\Desktop\EMPLOYEE> .\a.exe
sh: cls: command not found
```

Welcome to Employee Management System

1. Add Record
2. List Records
3. Modify Records
4. Delete Records
5. Exit

Your Choice : 1

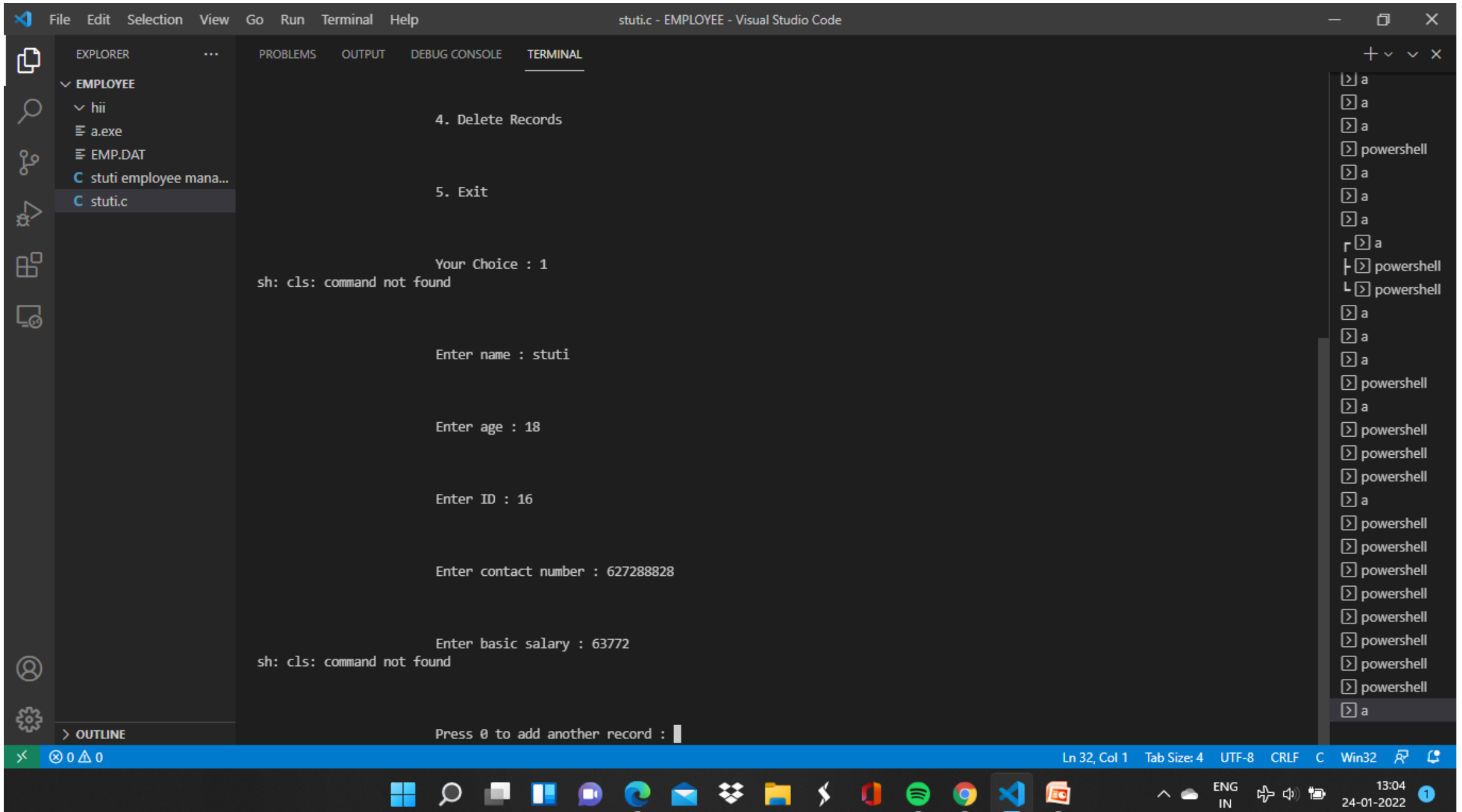
```
sh: cls: command not found
```

> OUTLINE

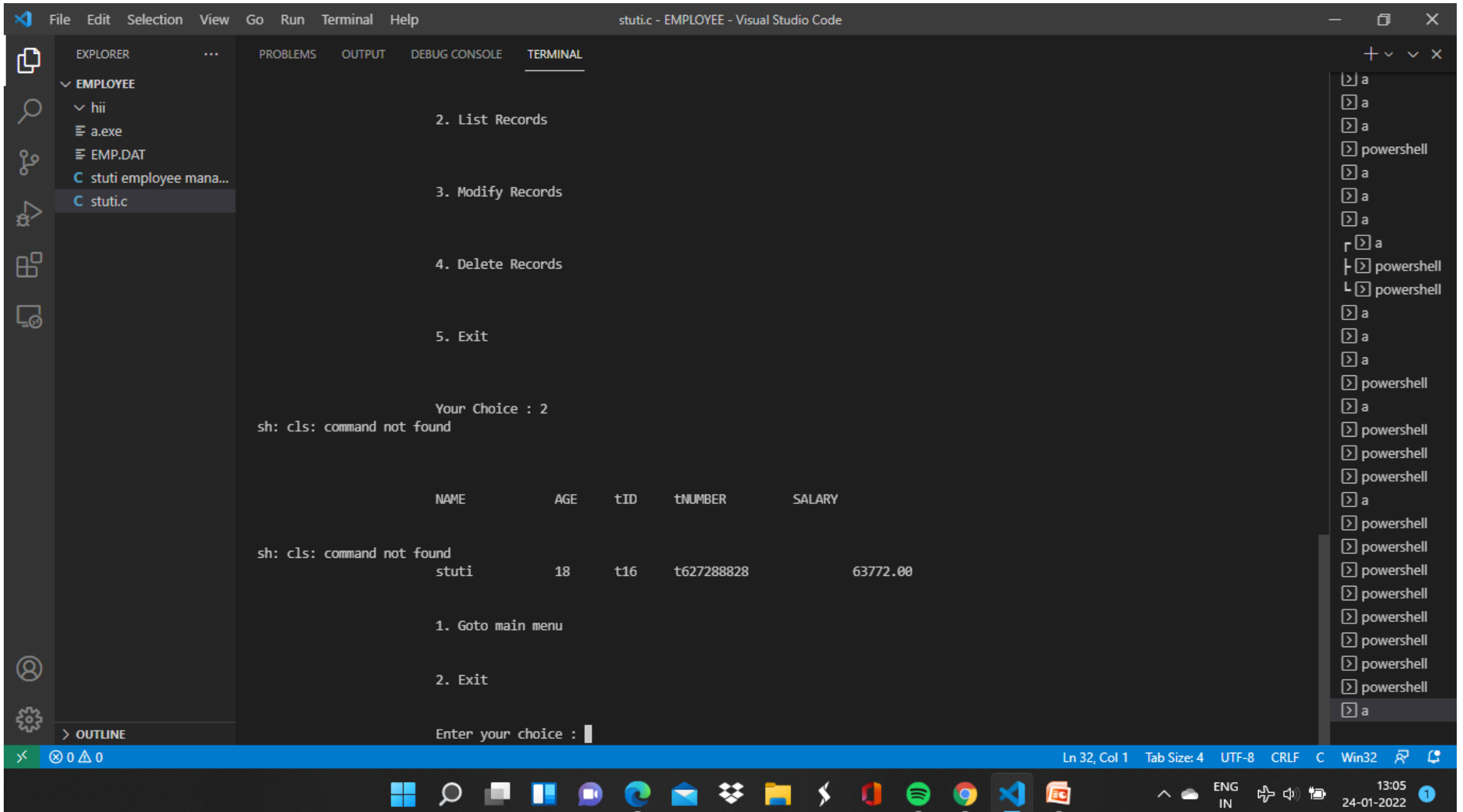
Ln 32, Col 1 Tab Size: 4 UTF-8 CRLF C Win32

13:10 24-01-2022

ADDING RECORD



VIEWING THE RECORD



MODIFYING THE RECORD

Visual Studio Code interface showing a C program for modifying employee records. The program prompts for choice, employee name, new name, new age, and new blood group. The terminal shows the execution of the program with inputs: choice 3, name 'stuti', new name 'animesh', new age 18, and new blood group 627722. The Explorer sidebar shows the project structure with files a.exe, EMP.DAT, stuti employee mana..., and stuti.c. The Outline sidebar shows the program's flow.

```
3. Modify Records

4. Delete Records

5. Exit

Your Choice : 3
sh: cls: command not found

Enter the employee name to modify : stuti

Enter new name : animesh

Enter new age : 18

Enter new bs : 627722

Press 0 to Modify another record : 1
```

Explorer: EMPLOYEE, hii, a.exe, EMP.DAT, stuti employee mana..., stuti.c

Outline: > OUTLINE

Status Bar: Ln 32, Col 1 Tab Size: 4 UTF-8 CRLF C Win32

Taskbar: Windows Start, Search, Task View, File Explorer, Edge, VS Code, Spotify, Chrome, Outlook, 13:06 24-01-2022

DELETING THE RECORD

The screenshot shows the Visual Studio Code interface with a C program named `stuti.c` open. The program is an employee management system with the following menu:

```
2. Exit

Enter your choice : 1
sh: cls: command not found

Welcome to Employee Management System

1. Add Record

2. List Records

3. Modify Records

4. Delete Records

5. Exit

Your Choice : 4
sh: cls: command not found

Enter name of employee to delete : animesh
```

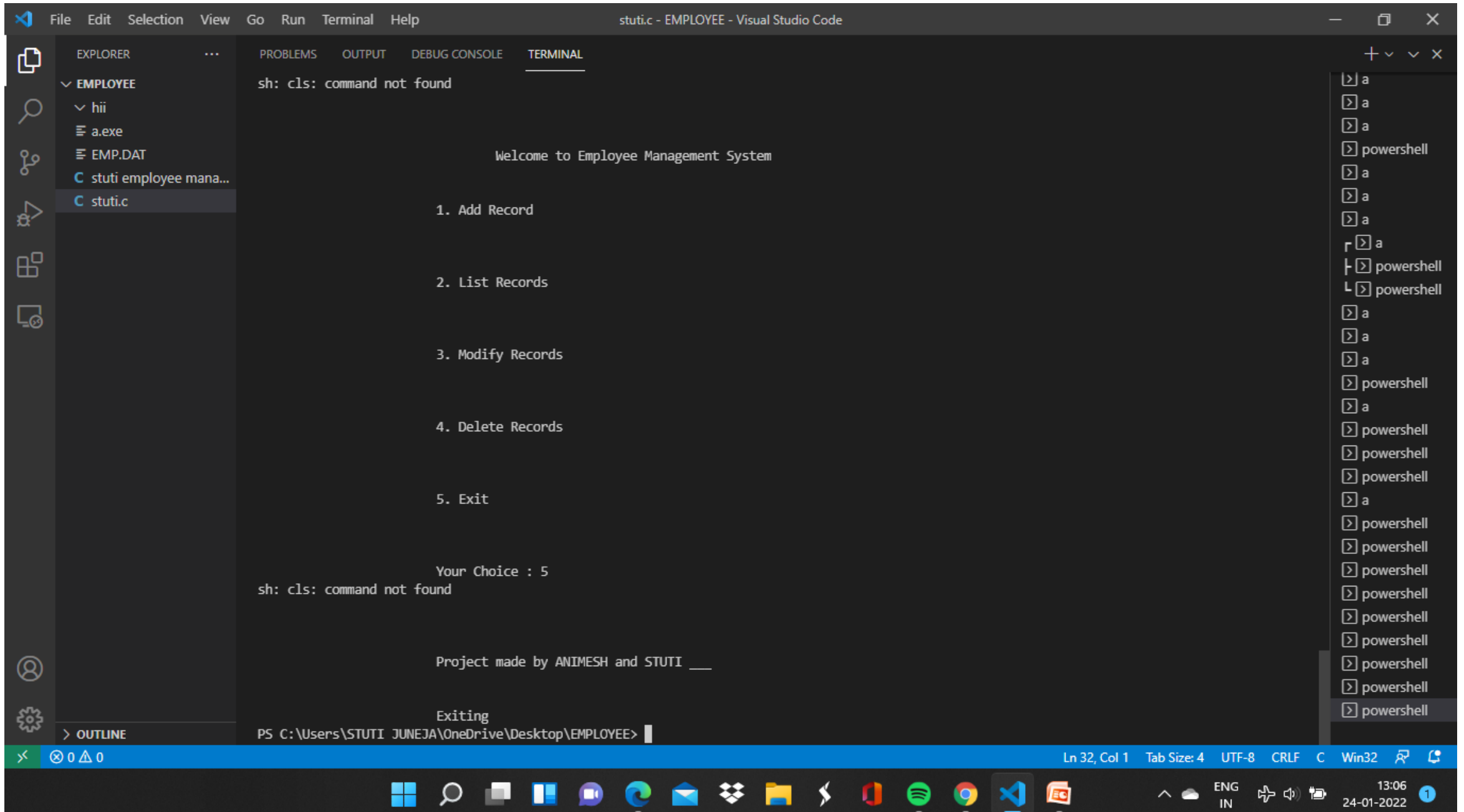
The Explorer sidebar on the left shows the project structure:

- EMPLOYEE
 - hii
 - a.exe
 - EMP.DAT
 - stuti employee mana...
 - stuti.c

The Output window on the right shows the execution of the program, with multiple instances of 'a' and 'powershell' being executed.

The status bar at the bottom indicates the current line and column: Ln 32, Col 1. The system tray shows the date and time: 13:06, 24-01-2022.

EXITING



```
File Edit Selection View Go Run Terminal Help
stuti.c - EMPLOYEE - Visual Studio Code

EXPLORER
EMPLOYEE
  hii
  a.exe
  EMP.DAT
  stuti employee mana...
  stuti.c

PROBLEMS OUTPUT DEBUG CONSOLE TERMINAL
sh: cls: command not found

Welcome to Employee Management System

1. Add Record

2. List Records

3. Modify Records

4. Delete Records

5. Exit

Your Choice : 5
sh: cls: command not found

Project made by ANIMESH and STUTI ____

Exiting

PS C:\Users\STUTI JUNEJA\OneDrive\Desktop\EMPLOYEE>
```

Ln 32, Col 1 Tab Size: 4 UTF-8 CRLF Win32

13:06 24-01-2022



Thank you