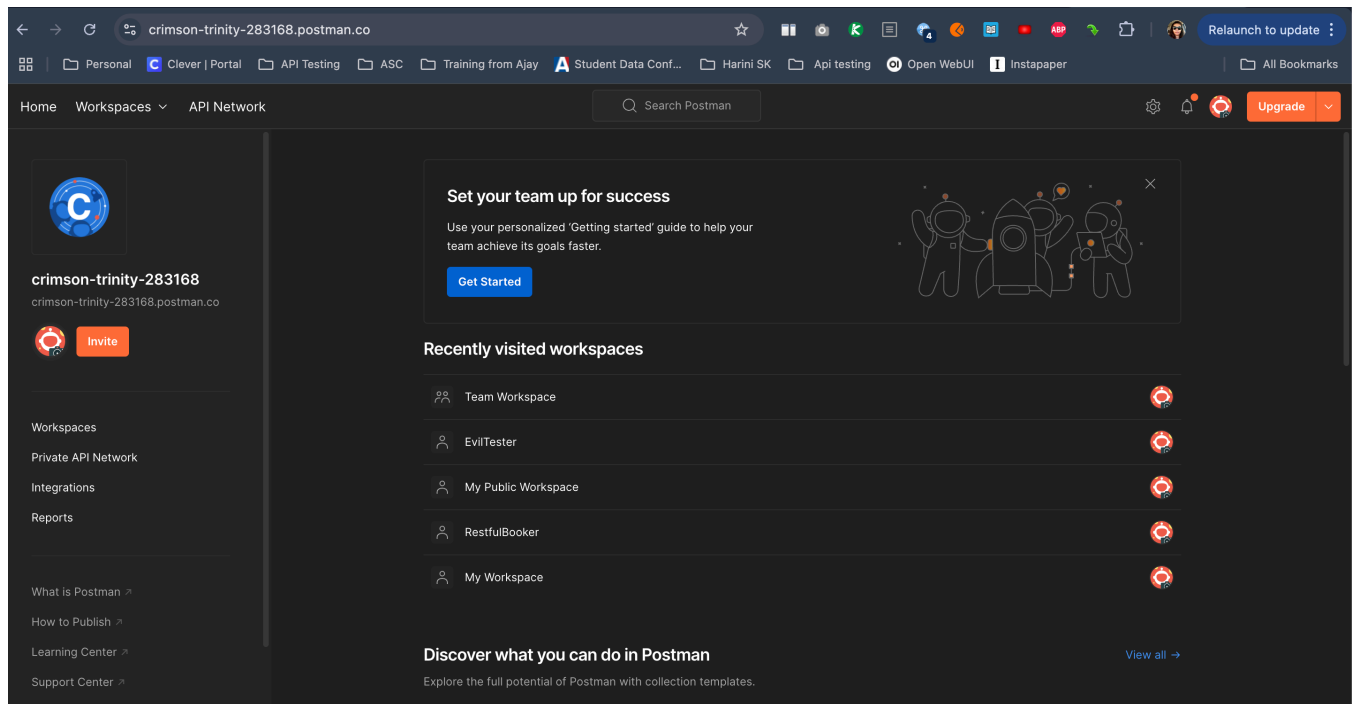


Postman Integration with GitHub

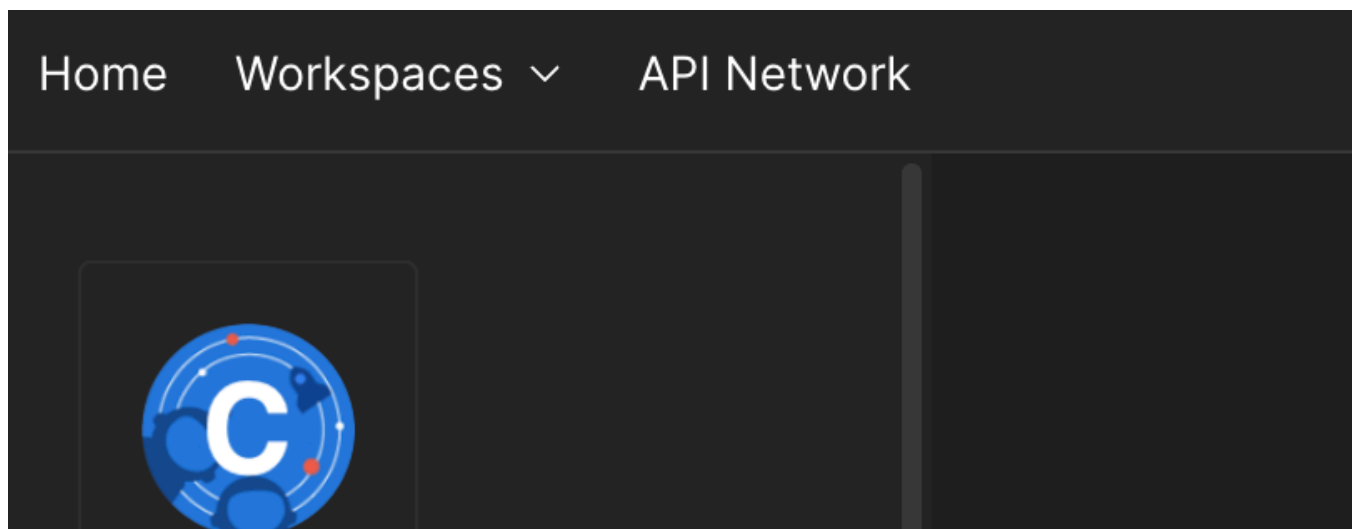
Github Access token: *****

For personal account, this can be done at the postman webportal not at the desktop app

Goto Postman home page at web portal:



Click on integrations



crimson-trinity-283168

crimson-trinity-283168.postman.co



Invite

Workspaces

Private API Network

Integrations

Reports

What is Postman ↗

How to Publish ↗

Learning Center ↗

Support Center ↗

Home

Workspaces ▾

API Network



crimson-trinity-283168

crimson-trinity-283168.postman.co



Invite

Workspaces

Private API Network

Integrations

Reports

What is Postman ↗

How to Publish ↗

Learning Center ↗

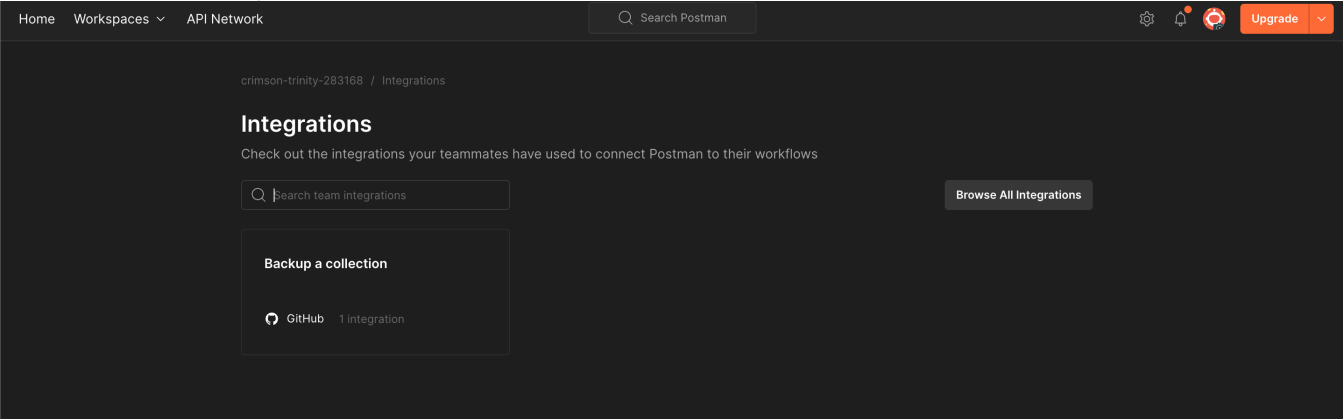
Support Center ↗

Re

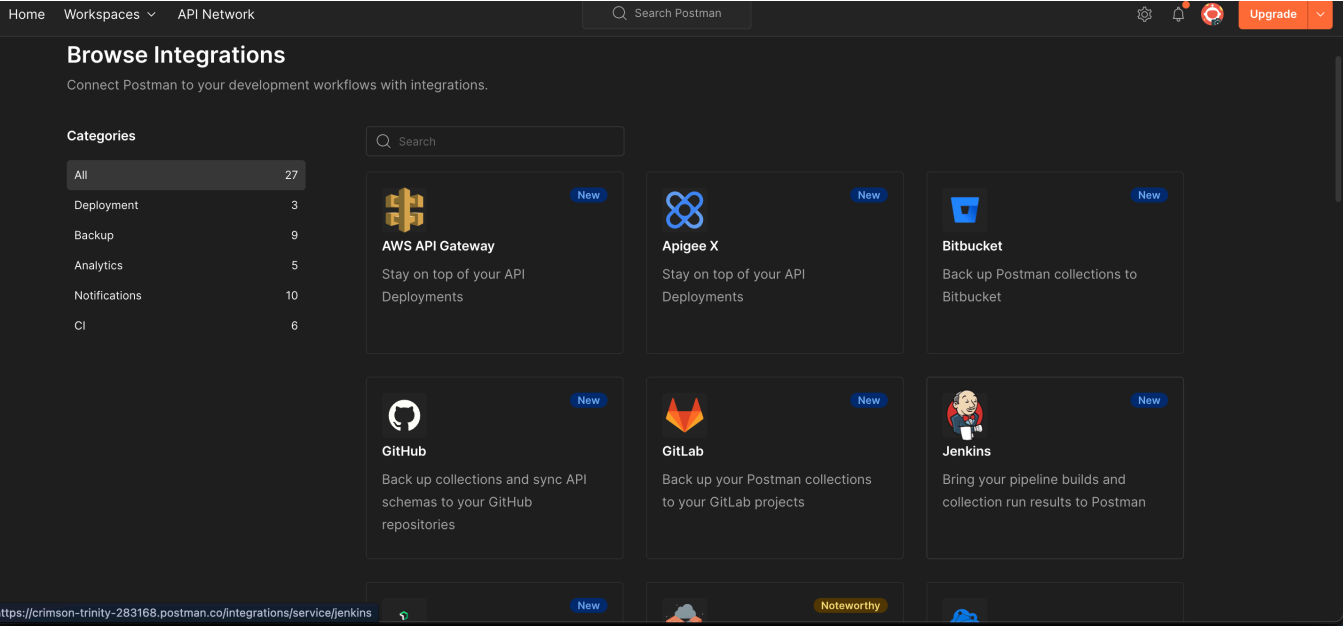
Dis

Exp

Click Browseall Integrations




Select Github



Select **Add Integration** next to **Back up a collection**

[Home](#) [Workspaces](#) [API Network](#)



GitHub
CI Backup

New

Backup and synchronize your Postman collections and API schemas on GitHub, the largest host of source code in the world. Your collections are all tucked in safe and sound with our latest Postman Pro to GitHub Integration.

GitHub Integrations

Sync API
Sync your API version between Postman and GitHub

Add Integration

Sync API Enterprise
Sync your API version between Postman and GitHub Enterprise

Upgrade

Backup a collection
Backup your Postman Collections to GitHub
1 integration added. [View](#)

Add Integration

Backup a collection (custom domain)
Backup your Postman Collections to GitHub on a custom domain

Add Integration

GitHub Actions
CI/CD integration with GitHub Actions for API builders

Add Integration

[Home](#) [Workspaces](#) [API Network](#)

Add integration

Backup your Postman Collections to GitHub

1. Authenticate

2. Configure

Personal Access Token
Enter your Personal Access Token provided by GitHub.

Cancel

Authenticate and Proceed

Enter the Personal token and Authenticate

Add integration

Backup your Postman Collections to GitHub

1. Authenticate  2. Configure

Authenticated as  suba-learning

Nickname

Helps in identifying the integrations.

Choose workspace

Select the workspace to which your collection belongs to

Choose Collection

The updates of the selected collection will be sent to GitHub

Choose Repository

The collection will be backed up to this repository

Enter Directory (optional)

The collection will be pushed to this directory in the repository

Fill out the form:

*create the repository first in Github before completing this step

HomeWorkspacesAPI Network

Search Postman


Upgrade

Add integration

Backup your Postman Collections to GitHub

1. Authenticate

2. Configure

Authenticated as  suba-learning

Nickname

Helps in identifying the integrations.

Postman EvilTester collection

Choose workspace

Select the workspace to which your collection belongs to

Team Workspace

Choose Collection

The updates of the selected collection will be sent to GitHub

Challenges

Choose Repository

The collection will be backed up to this repository

suba-learning/Postman_EvilTester_Challenges

Enter Directory (optional)

The collection will be pushed to this directory in the repository

Postman Collections

Enter filename

This will be the name of the collection in the repository

EvilTester_Challenges

Choose Branch

The collection will be pushed to selected branch in the repository

master

Cancel


Add Integration

HomeWorkspacesAPI Network

Search Postman

Upgrade

crimson-trinity-283168 / Integrations / Backup a collection



Backup a collection

View every instance of this integration on your team.

Search

Created by

Sort by Relevance

Add Integration

Postman EvilTester collection

Challenges

Created by: You

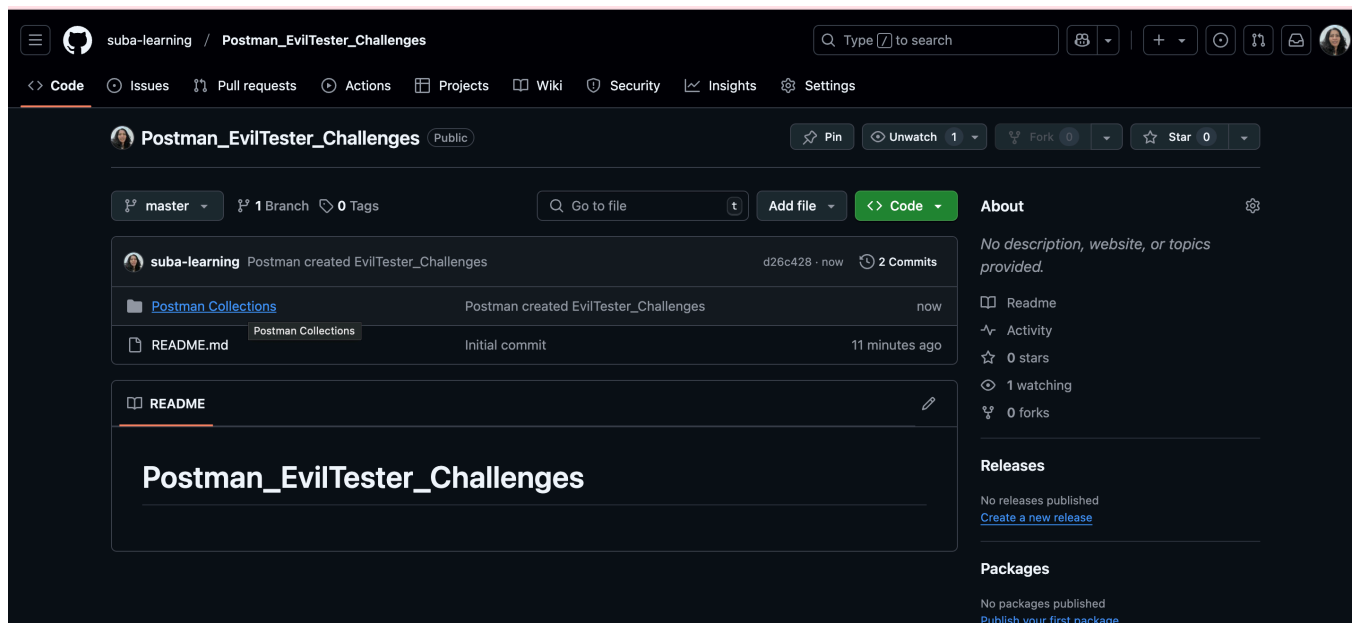
Trello API

Trello

Created by: You

Last Run: 1 day

Check Github to confirm if integration is successful



Observed that,

--eny updates to the collection done from the webportal is reflecteing in GitHub

—eny updates to the collection done from the desktop postman app is **NOT** reflecteing in GitHub