



INTERN CAREER



# COVID 19 DAILY CASES - OVERVIEW



Maharashtra reported the highest COVID-19 cases, surpassing Bihar by a significant 748.13% and constituting 23.43% of total cases at 1,121,491,467. Over 2.20 months from June 5, 2021, total deaths increased by a worrisome 24.73%, totaling 85,097. The positive correlation between total vaccine doses and individuals vaccinated was evident, with Uttar Pradesh displaying a notable gap of 2,142,270,988 more doses than individuals vaccinated. Across the five states, total doses administered ranged from 2,382,596,869 to 3,497,245,417, while individuals vaccinated ranged from 925,022,706 to 1,403,075,494. These disparities underscore the need for comprehensive vaccination strategies, emphasizing the diverse challenges in pandemic management across regions.



# COVID-19 DAILY CASE



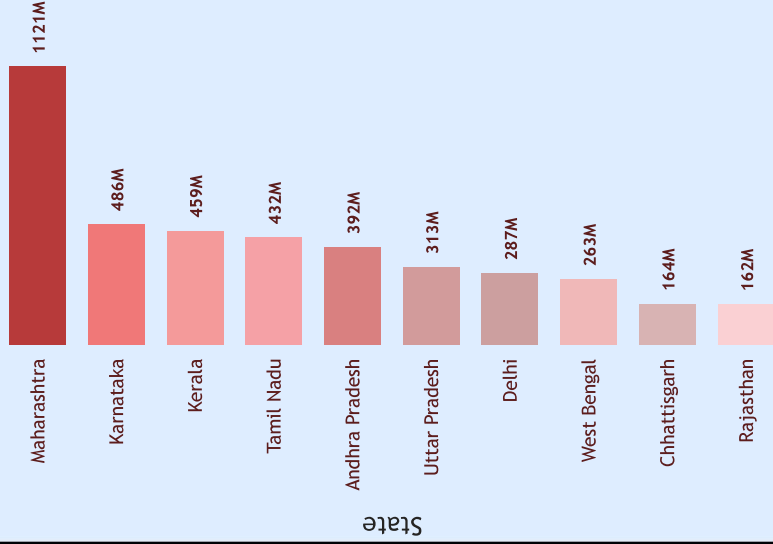
State

Year

Month



Total Case by State



✓ 5.45bn  
Total Confirmed


💉 5.05bn  
Total Cured

💀 73.39M  
Total Deaths

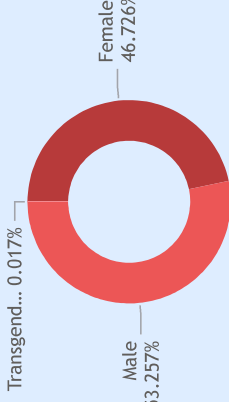
🇮🇳 Maharashtra  
Most Confirm

Total Confirmed, Total Cured and Total Deaths by Date

◆ Total Confirmed ◆ Total Cured ◆ Total Deaths

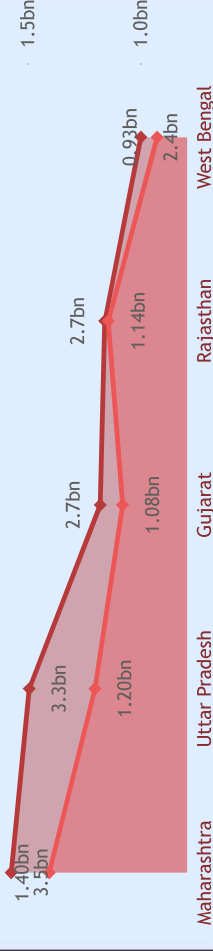


Total Female, Male and Transgender Doses Administered

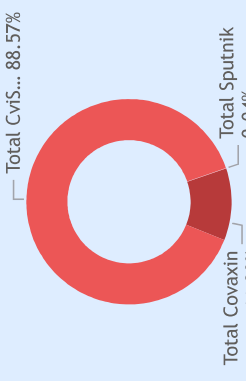


Total Doses Administered and Total Individuals Vaccinated by State

◆ Total Doses Administered ◆ Total Individuals Vaccinated



Total Covaxin, Total CviShield and Total Sputnik



Positive and Negative by State

# COVID-19 DAILY CASE



State

All



Year

All

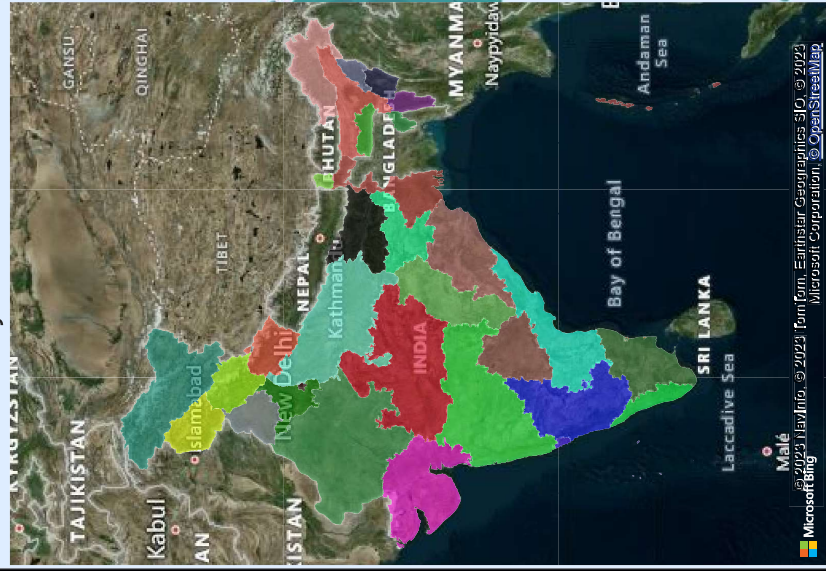


Month

All



Total Confirmed by State



5.45bn  
Total Confirmed



5.05bn  
Total Cured



73.39M  
Total Deaths



Maharashtra

Most Confirm

State	Total Samples	Total Positive	Total Negative
Maharashtra	7334573816	96901583	383680847
Kerala	4269005575	702375	3219804
Jharkhand	2053512277	51696495	1975274423
Tamil Nadu	6711188664	12772604	32180448
Tripura	246733344	12630766	233419859
Madhya Pradesh	2298457773	9584080	1211881437
Gujarat	4623914093	8009517	41432659
Delhi	4310596458	6848173	443105
Puducherry	238398612	6287323	197436005
Karnataka	6773247936	4701197	35609721
Andhra Pradesh	4967773349	3859260	3991599843
Telangana	342977368	3855373	2475974
West Bengal	3051636203	3487431	568
Haryana	2056735954	2830153	712426421
Uttar Pradesh	11388181502	2743971	16231602
Rajasthan	2520540153	2445076	535500271
Odisha	2965651379	2214458	64160
Assam	2853509355	2065991	2163110
Bihar	7392796357	1859345	2299
Andaman and ...	87470077	1763591	1210
Jammu and K...	1960284034	977615	197371782
Total	87829949447	320053246	13022365332

State	Total Covaxin	Total CoviShield	Total Covaxin
Maharashtra	407481575	3084927597	2013538
Uttar Pradesh	381441691	2955198559	369784
Gujarat	307771021	2420791163	262837
West Bengal	279383416	2099640463	1000343
Andhra Pradesh	263695249	1323987110	1412491
Karnataka	260352181	2035227559	1186887
Rajasthan	246809265	2442166197	228872
Madhya Pradesh	242969922	1867868439	253360
Tamil Nadu	240280582	1337448910	775724
Delhi	218692040	592068871	1017693
Telangana	191325530	881185368	3601207
Bihar	156807520	1582599853	61096
Odisha	144665930	1136848204	88324
Haryana	129521424	782914023	1001912
Kerala	121110027	1434197931	582603
Assam	118720291	597082285	37342
Jharkhand	101754584	623347104	100747
Punjab	73123941	631604429	172288
Chhattisgarh	57309565	909554256	108656
Uttarakhand	21899227	440878712	0
Jammu and Kash...	10689044	485074945	0
Total	3980450783	30963371665	14459217

Positive and Negative by State