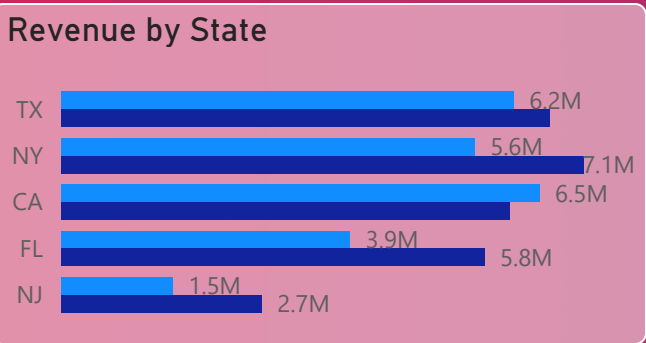
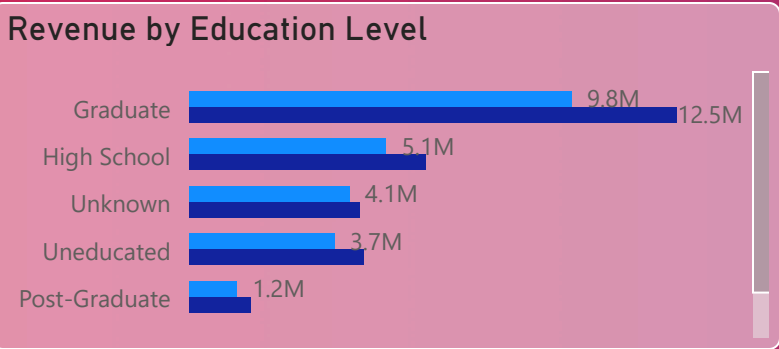
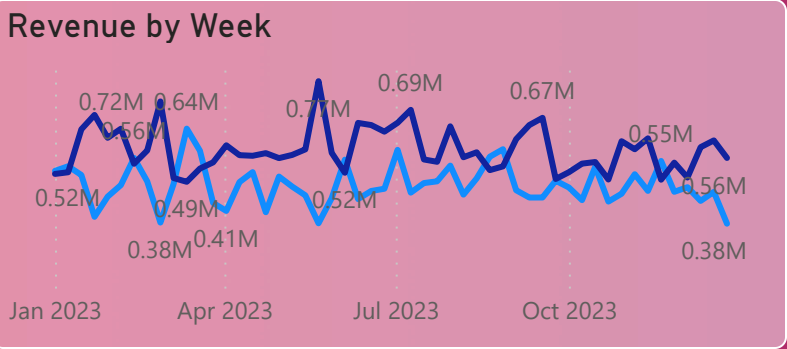
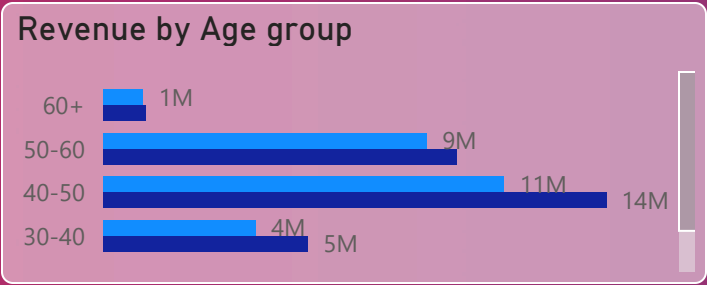


Credit Card Customer Report

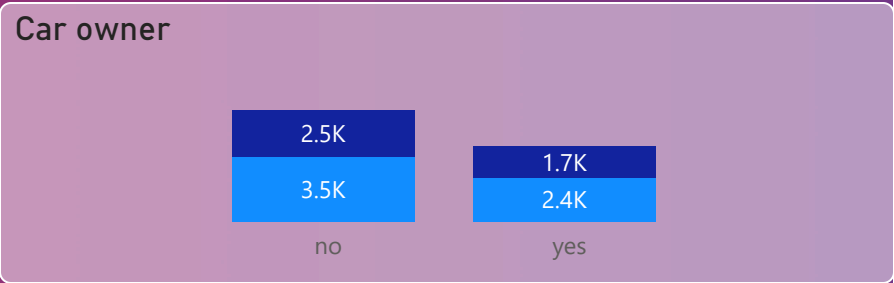


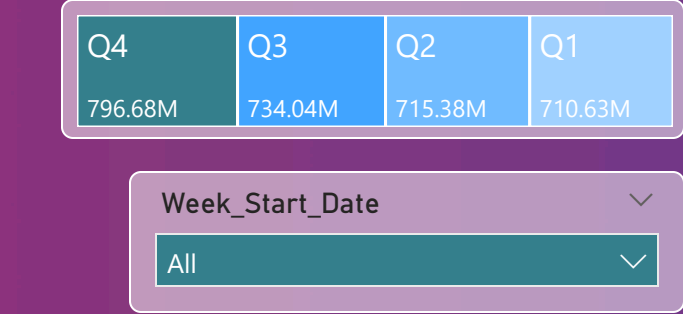


Silver	Blue	Gold	Platinum
740.41M	738.99M	738.42M	729.88M

Customer_Job	Sum of Revenue	Sum of Income	Sum of Interest_Earned
Retirees	4535184	48675030	6,30,359.24
Blue-collar	6904279	72262158	9,52,800.57
Govt	8111701	88773989	11,60,016.37
Selfemployed	8261758	75313288	11,19,741.81
White-collar	10114656	103930055	14,41,073.93
Total	55315410	575914439	78,43,382.23



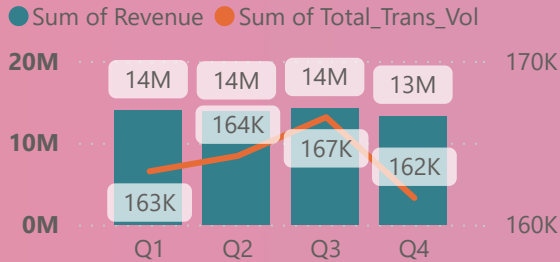
M	F
30M	25M



Swipe	Online	Chip
739.89M	737.14M	736.88M

Credit Card Transaction Report

QTR Revenue and Total Trans Count



Average of Client_Num by Gender



Revenue

55M

Amount

45M

Total Interest

7.84M

Count

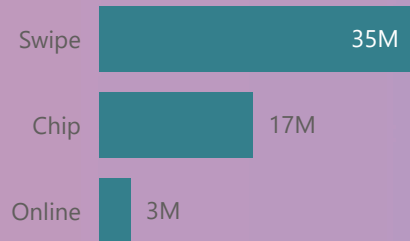
656K

Card_Category	Sum of Revenue	Sum of Total_Trans_Amt	Sum of Interest_Earned
Blue	46139398	36957875	64,95,887.74
Silver	5586332	4586746	8,12,081.28
Gold	2454072	2024078	3,73,784.16
Platinum	1135608	953314	1,61,629.05
Total	55315410	44522013	78,43,382.23

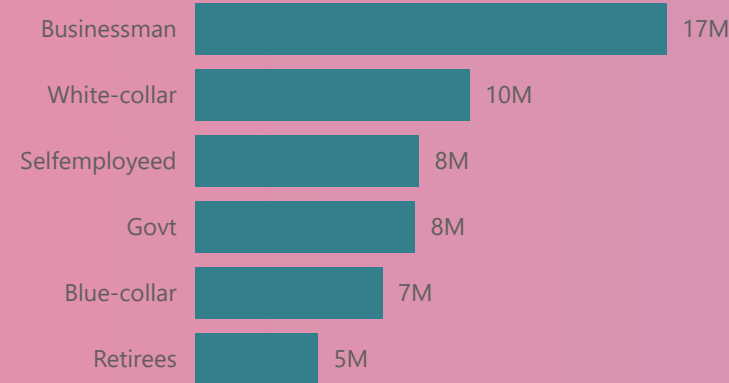
Week_Start_Date

All

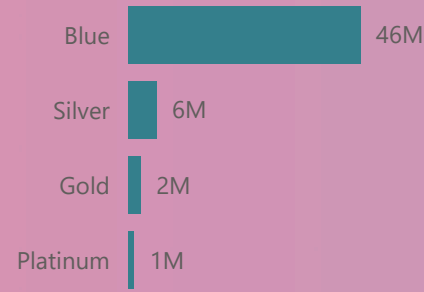
Revenue by Use of Chip



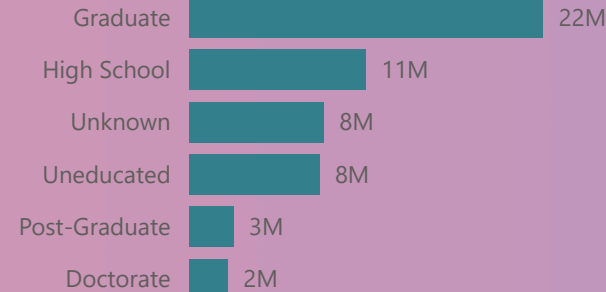
Revenue by Customer Job



Revenue by Card Category



Revenue by Education Level




Average of Client_Num by Card_Category



Revenue by Expenditure Type



Average of Client_Num by IncomeGroup



Average of Client_Num by Qtr

