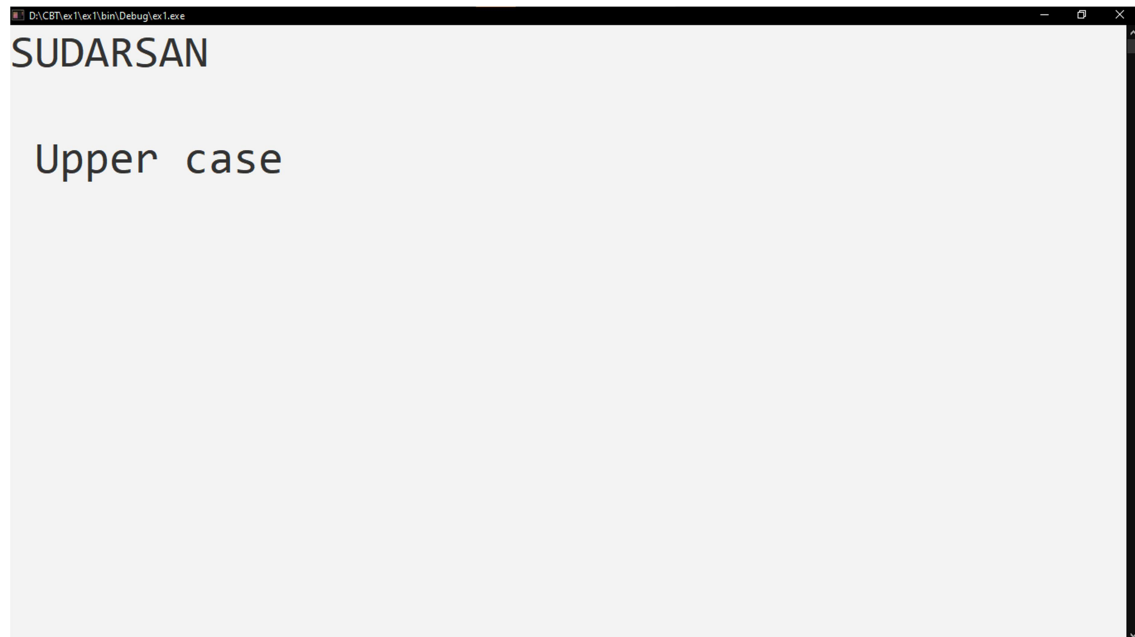
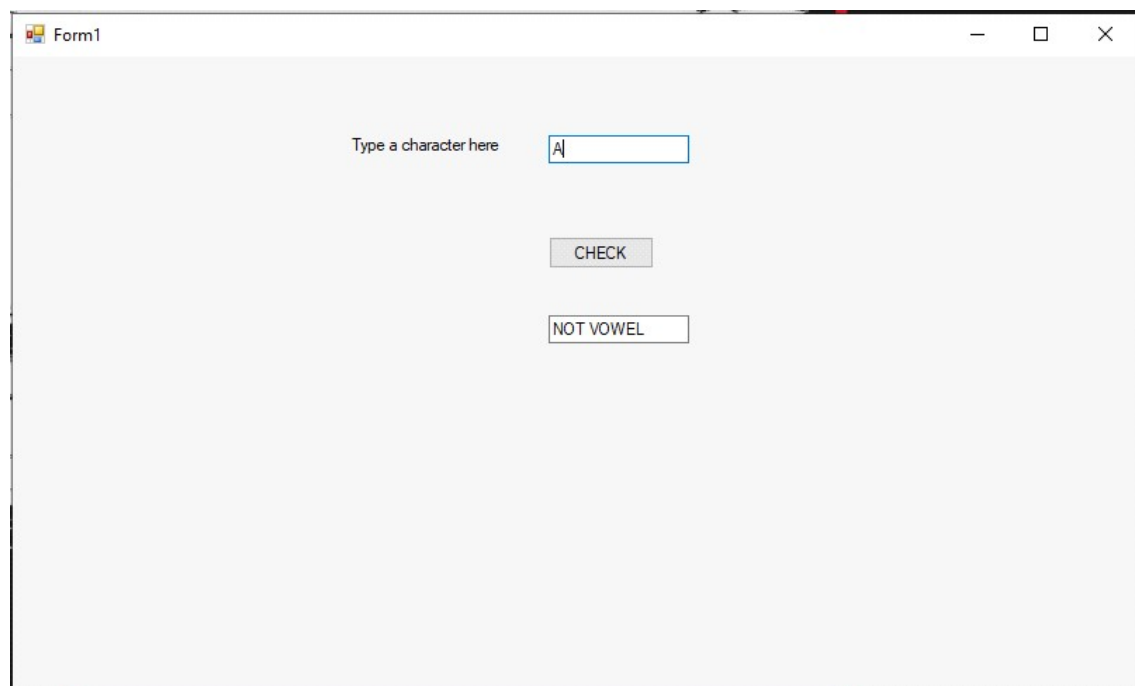


PART A

EX-1



EX 2



EX 3

PVS_LAB

50

Cancel Memory Recall

1 2 3 4 5

6 7 8 9 0

+ - x / =

EX 4

PVS_LAB

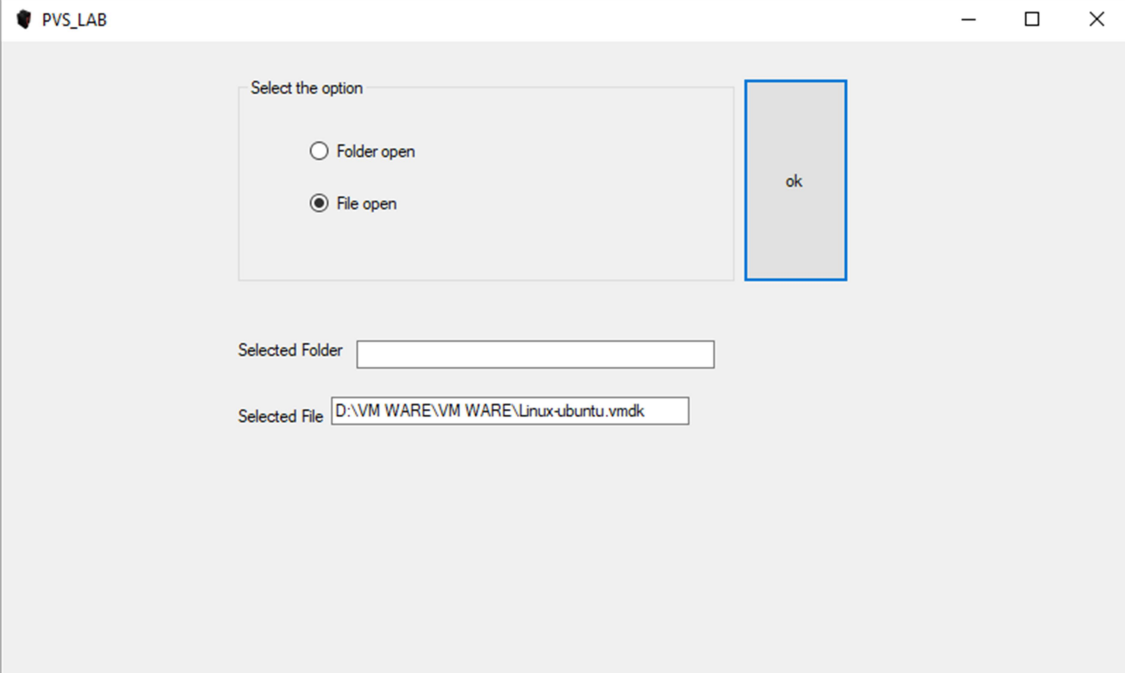
27 September 2022

Day 27

Month 9

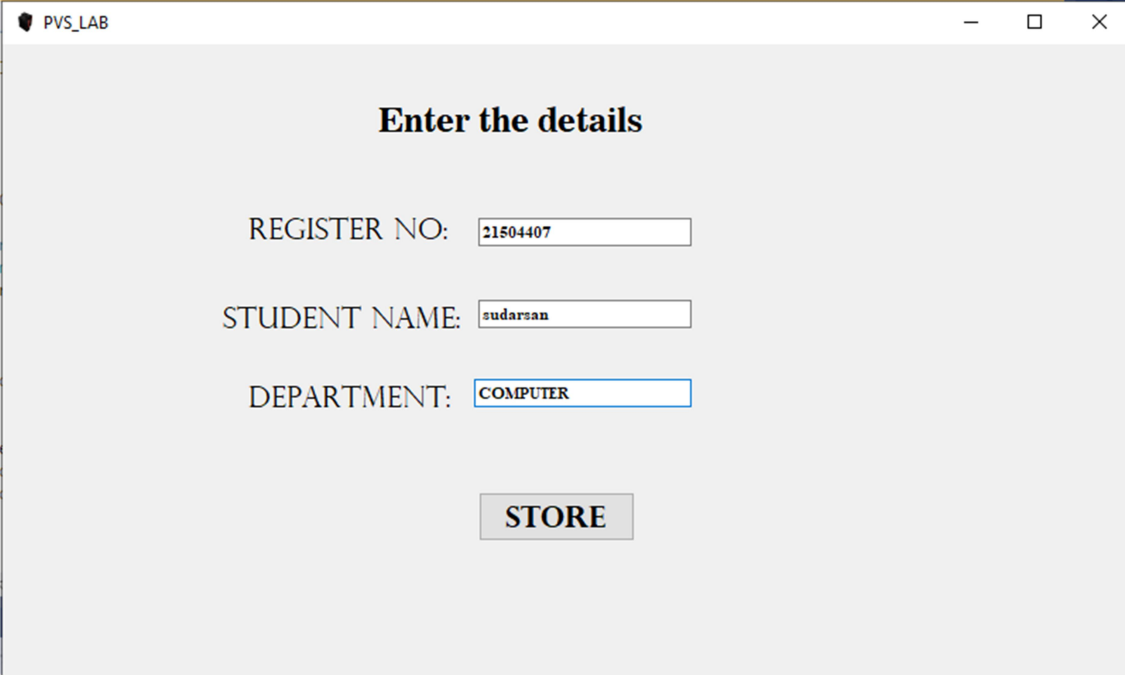
Year 2022

EX 5



The screenshot shows a window titled "PVS_LAB" with a standard Windows-style title bar (minimize, maximize, close buttons). The main content area has a light gray background. A dialog box is open, titled "Select the option". It contains two radio buttons: "Folder open" (unselected) and "File open" (selected). To the right of the radio buttons is a vertical gray bar with the text "ok" inside it. Below the dialog box, there are two text input fields. The first is labeled "Selected Folder" and is empty. The second is labeled "Selected File" and contains the text "D:\VM WARE\VM WARE\Linux-ubuntu.vmdk".

EX 6(i)



The screenshot shows a window titled "PVS_LAB" with a standard Windows-style title bar. The main content area has a light gray background. At the top, the text "Enter the details" is displayed in a bold, black font. Below this, there are three text input fields. The first is labeled "REGISTER NO:" and contains the text "21504407". The second is labeled "STUDENT NAME:" and contains the text "sudarsan". The third is labeled "DEPARTMENT:" and contains the text "COMPUTER". Below these fields is a gray button with the text "STORE" in bold, black font.

EX 6(ii)

PVS_LAB

Enter the details

REGISTER NO:

STUDENT NAME:

DEPARTMENT:

STORE

1 record is stored successfully

OK

PART B

EX 1

Form1

File Edit Exit

Cut Ctrl+X

Copy Ctrl+C

Paste Ctrl+V

This is the demo text for cop pase save exerciese

Save As

Save

EX 2

PVS_LAB

Question

Tsunami hit India on_____

Answer

☐ 24-12-2006

☐ 26-12-2004

☒ 27-09-2001

Result

4 Marks

OK

EX 5

https://localhost:44394/WebForm1 x

localhost:44394/WebForm1

ENTER YOUR NAME

sudarsan

ENTER YOUR AGE

20

Submit

One Record inserted!!!

EX 6

PVS_LAB

	name	subject	mark	year
▶	DharunKumar J	Web	700	2020
	SUDARSAN P	RDBMS	700	2020
	KavinKumar	Finding	700	2020
*				

SHOW TABLES

EX 7 (i)

PVS_LAB

Generate XML

EX 7(ii)

