



Overall



Vehicle Type



Revenue

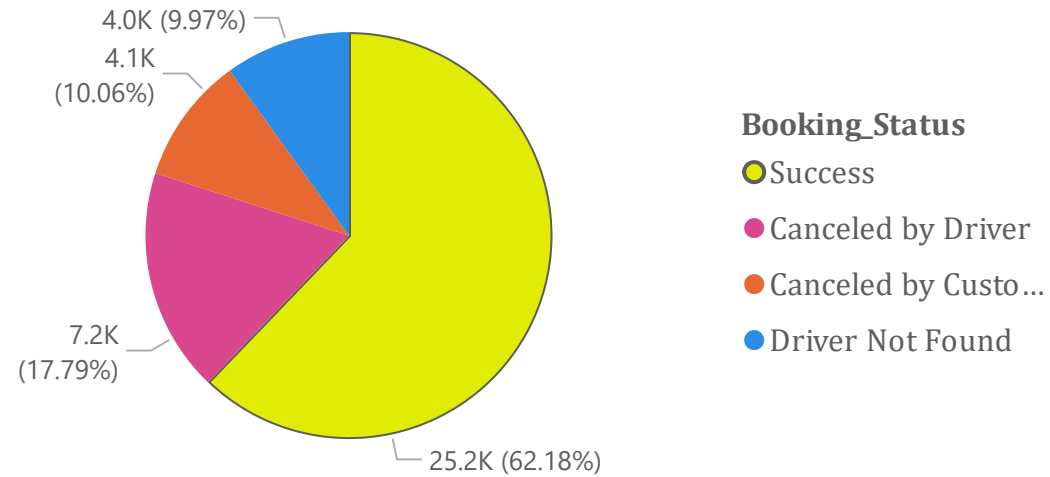


Cancellation



Ratings

### Booking Status Breakdown



### DATE

01-07-2024



30-07-2024



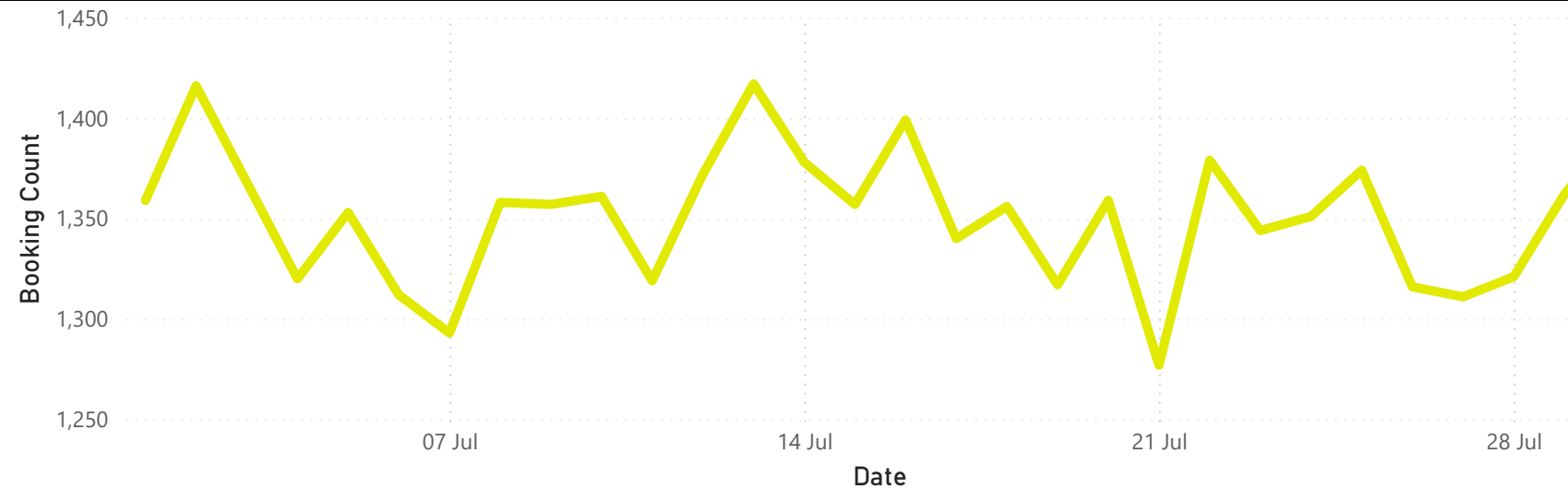
Total Booking

40539

Total Booking

22182680

### Ride Volume Over Time





# OLA



Overall



Vehicle Type



Revenue










Cancellation



Ratings

01-07-2024

30-07-2024

Vehicle Type	Total Booking Value	Success Booking Value	Avg. Distance Travelled	Total Distance Travelled
 Prime Sedan	3.28M	2.05M	24.77	91.0K
 Prime SUV	6.45M	4.00M	24.91	180.7K
 Prime Plus	6.39M	3.96M	24.84	177.4K
 Mini	6.36M	3.96M	24.85	178.4K
 Auto	6.41M	1.97M	10.01	35.9K
 Bike	6.48M	4.05M	24.99	184.3K
 E-Bike	6.49M	4.02M	24.95	183.6K



OLA



Overall



Vehicle Type



Revenue

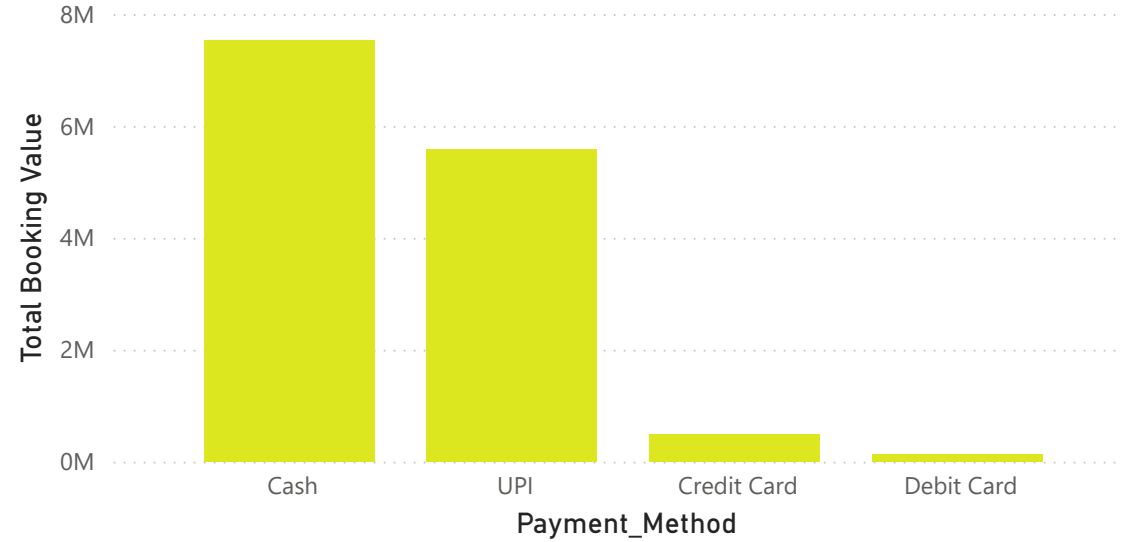


Cancellation



Ratings

Revenue by Payment Meathod



DATE

01-07-2024



30-07-2024



Top 5 customer

Customer_ID	Sum of Booking_Value
CID159493	3748
CID219102	3783
CID688426	3760
CID792698	4457
CID836942	3757
Total	19505

Revenue by Payment Meathod





# OLA



Overall



Vehicle Type



Revenue



Cancellation



Ratings

DATE

01-07-2024



30-07-2024



Total Bookings

40539

Succeeded Bookings

25207

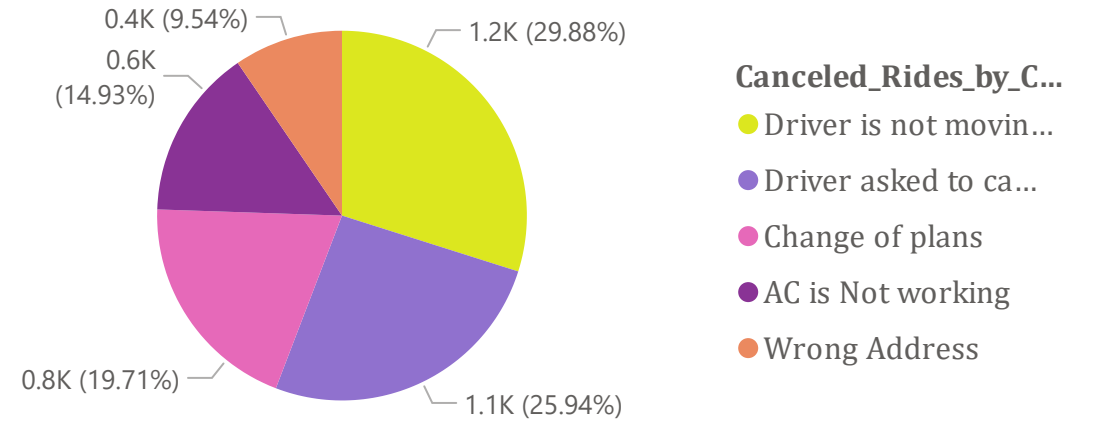
Canceled Bookings

11291

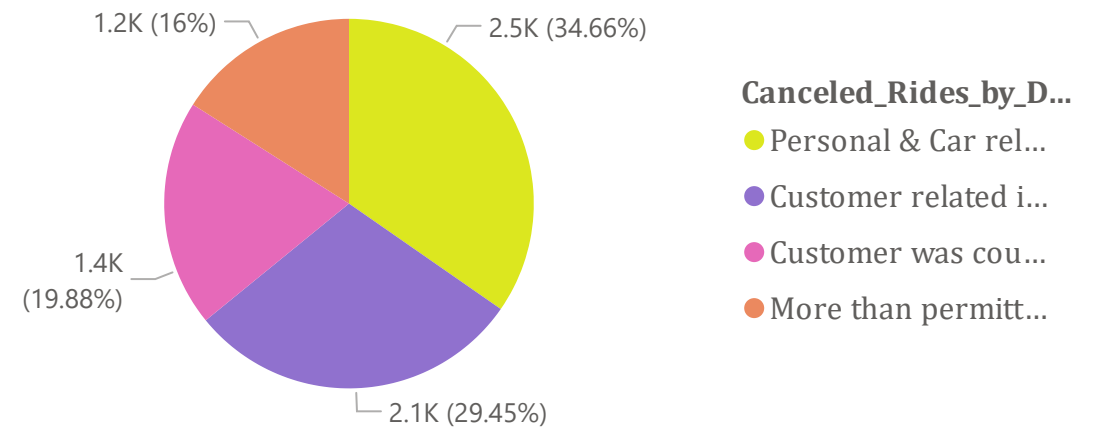
Canceled Bookings

27.85

## Canceled Ride by Customers



## Canceled Ride by Driver





Overall



Vehicle Type



Revenue



Cancellation



Ratings

DATE








01-07-2024










30-07-2024



### Average Driver Rating

 Prime Sedan	 Prime SUV	 Prime Plus	 Mini	 Auto	 Bike	 E-Bike
4.00	4.01	4.01	3.99	3.99	4.02	4.02

### Average Customer Rating

 Prime Sedan	 Prime SUV	 Prime Plus	 Mini	 Auto	 Bike	 E-Bike
3.99	3.99	4.00	4.01	4.00	3.99	3.99