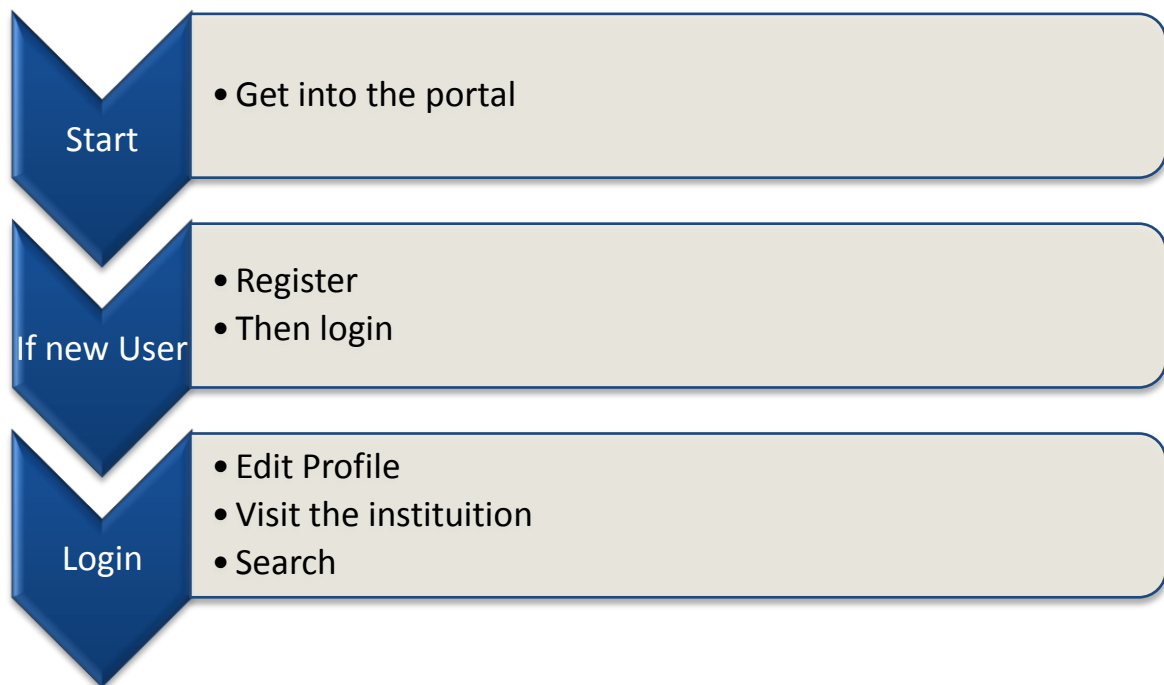


Alumni Portal

Objective:

This portal is aimed at developing a repository for the alumni of the college, which is of importance to a college.

Flow of the website created:



Alumni Portal

Homepage:

- The Homepage contains the introduction to the portal.
- The Vision and Mission.
- The chapters of the TCE Alumni Association.
- The menu and options are listed on the right side of the homepage.



Alumni Portal

Option 1: Register

- The register page allows the alumni to register themselves in the portal created.
- The users are allowed to register their Personal , Qualifications and Work details in the form provided.
- The forms are of basic form and can be easily handled with many select options and not to be typed.
- The users will be validated and are then allowed to be an instance of the alumni database.
- The validation is done with the help of their roll/register no, department , batch of their

The screenshot shows a web browser window displaying the 'Sign Up' form for the Thiagarajar College of Engineering Alumni Portal. The browser's address bar shows 'localhost/alumni/signup.php'. The form is titled 'Sign Up' and includes the following fields and options:

- NAME :** * (Required) Text input field.
- REGISTER NUMBER :** * (Required) Text input field. A note below states: * As per your degree marksheet (IN CAPITAL LETTERS)
- BATCH :** * (Required) Text input field.
- BRANCH :** * (Required) Dropdown menu with the option: ---Select your department---
- DEGREE (At TCE) :** * (Required) Radio buttons for Under Graduate and Post Graduate.
- HIGHER EDUCATION :** * (Required) Dropdown menu with the option: ---None---
- MOBILE NUMBER :** * (Required) Text input field.
- EMAIL ID :** * (Required) Text input field.

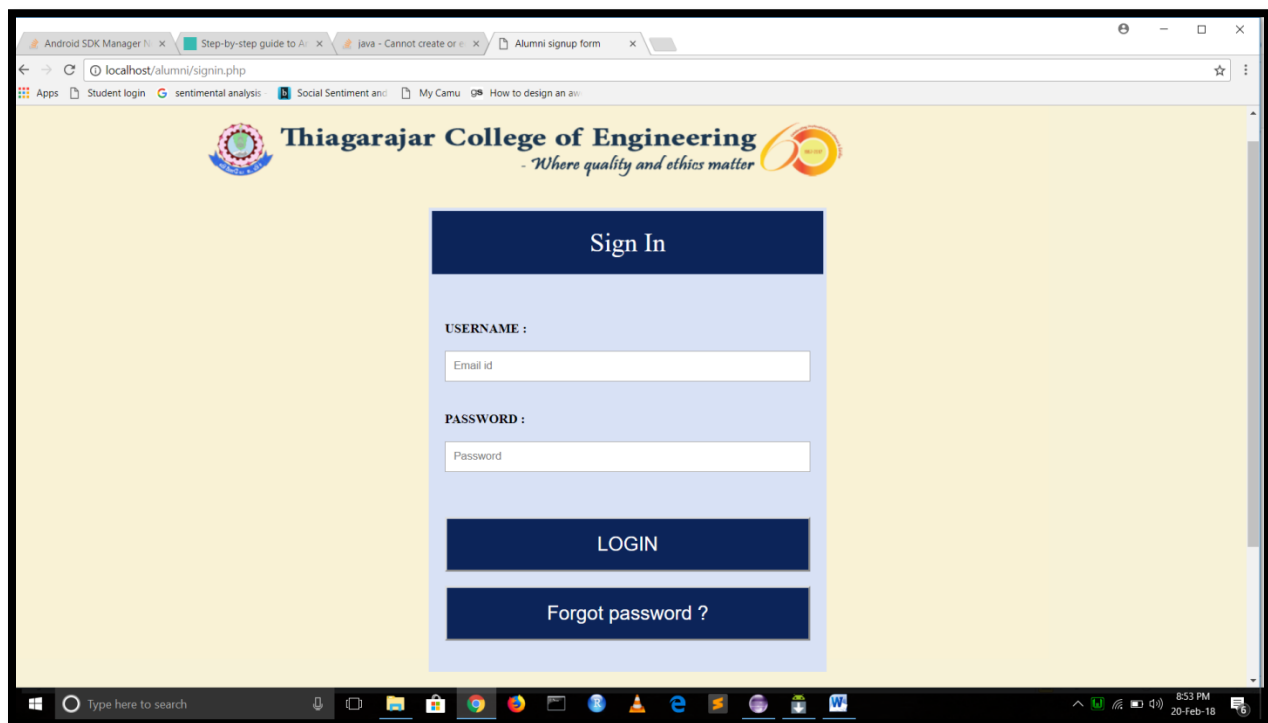
The form is displayed on a yellow background with the Thiagarajar College of Engineering logo and tagline 'Where quality and ethics matter' at the top. The Windows taskbar is visible at the bottom, showing the time as 8:52 PM on 20-Feb-18.

study.

Alumni Portal

Option 2: Login

- Only a registered user can login into the portal.
- It is validated with their email and password provided by them during registering.
- Then he/she enters into their own specific login and then can access the complete features of the portal created.





The screenshot shows a web browser window displaying the 'Sign In' page of the Thiagarajar College of Engineering Alumni Portal. The page has a yellow background. At the top, the college's logo and name are displayed, along with the tagline 'Where quality and ethics matter'. The main content area is a light blue box containing the 'Sign In' form. The form includes fields for 'USERNAME : Email id' and 'PASSWORD : Password', followed by a 'LOGIN' button and a 'Forgot password ?' link. The browser's address bar shows 'localhost/alumni/signin.php'. The Windows taskbar at the bottom indicates the time is 8:53 PM on 20-Feb-18.

Android SDK Manager x Step-by-step guide to Ai x java - Cannot create or e x Alumni signup form x

localhost/alumni/signin.php

Apps Student login sentimental analysis Social Sentiment and My Camu How to design an a

 **Thiagarajar College of Engineering**
- Where quality and ethics matter 

Sign In

USERNAME :

Email id

PASSWORD :

Password

LOGIN

Forgot password ?

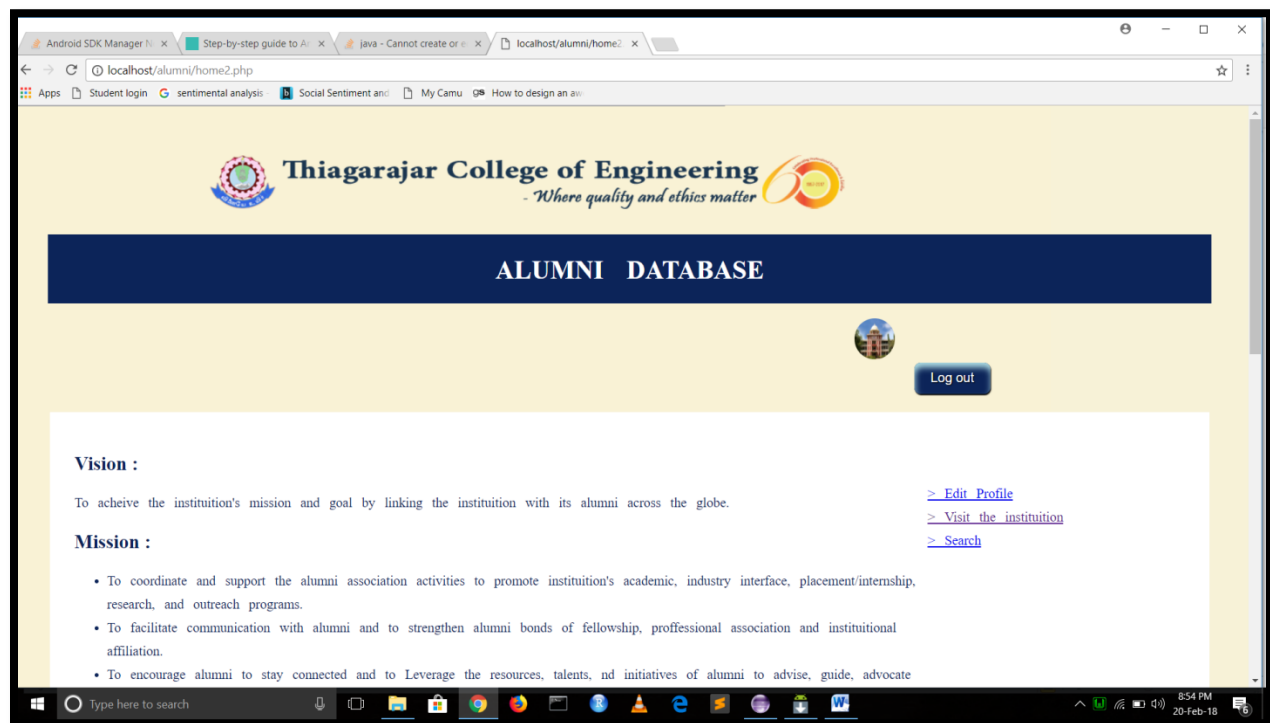
Type here to search

8:53 PM
20-Feb-18

Alumni Portal

Option 2.1: Registered Users

- After a successful login, the user is then allowed to access specific features of the portal which are listed in this page.
- The user name is their mail Id and default password is alumni@tce2k18.
- Once you logged in, you can change the password.
- They can edit their profile and can change their details whenever required.
- He/She can fill up the “Visit Form” and can contact the college anytime.

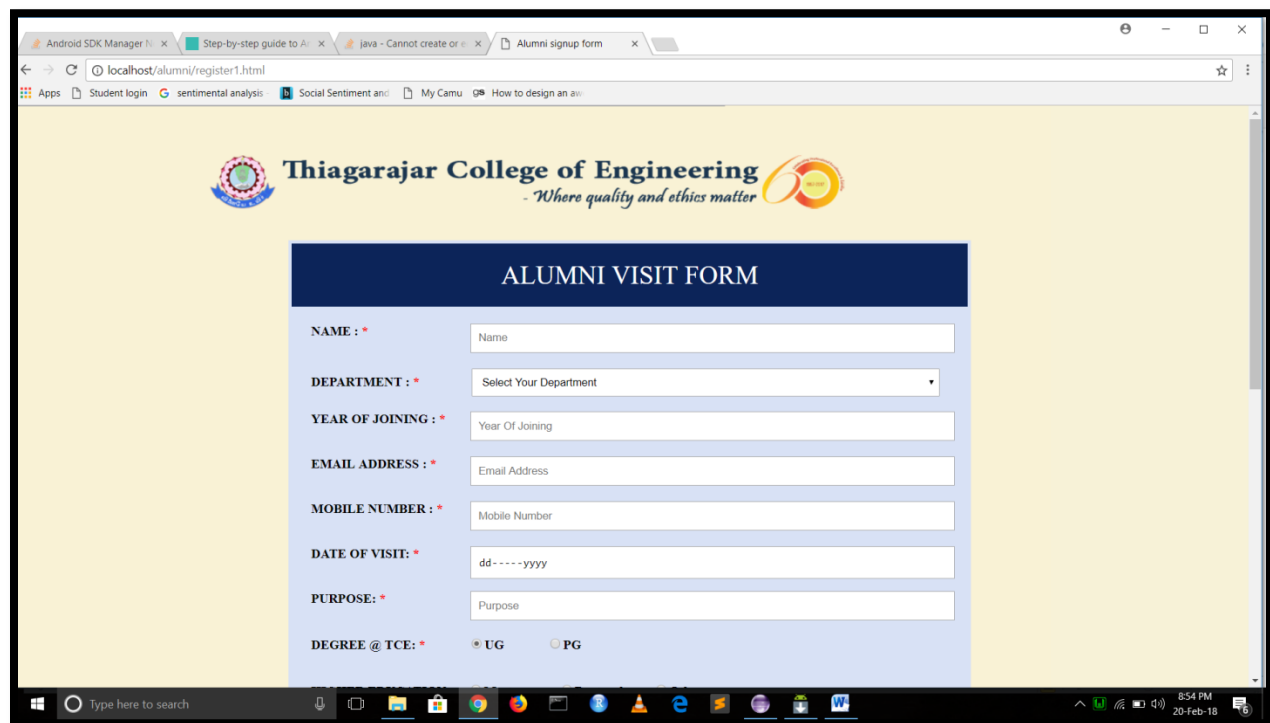


- He/She can view the alumni database anytime.

Alumni Portal

Option 2.2: Visit Form

- After a successful login, the user is then allowed to fill up the “Visit Form” and can contact the collage anytime.
- The visit form asks for the basic needs of the visit and other details.



The screenshot shows a web browser window displaying the Alumni Visit Form for Thiagarajar College of Engineering. The browser's address bar shows the URL `localhost/alumni/register1.html`. The page header features the college's logo and name, "Thiagarajar College of Engineering", with the tagline "Where quality and ethics matter". The form itself is titled "ALUMNI VISIT FORM" and is set against a light blue background. It contains several input fields: "NAME" (text), "DEPARTMENT" (dropdown menu), "YEAR OF JOINING" (text), "EMAIL ADDRESS" (text), "MOBILE NUMBER" (text), "DATE OF VISIT" (text with a date mask "dd- ---- -yyyy"), "PURPOSE" (text), and "DEGREE @ TCE" (radio buttons for "UG" and "PG"). The browser's taskbar at the bottom shows various application icons and the system clock indicating 8:54 PM on 20-Feb-18.

Thiagarajar College of Engineering
Where quality and ethics matter

ALUMNI VISIT FORM

NAME : *

DEPARTMENT : *

YEAR OF JOINING : *

EMAIL ADDRESS : *

MOBILE NUMBER : *

DATE OF VISIT : *

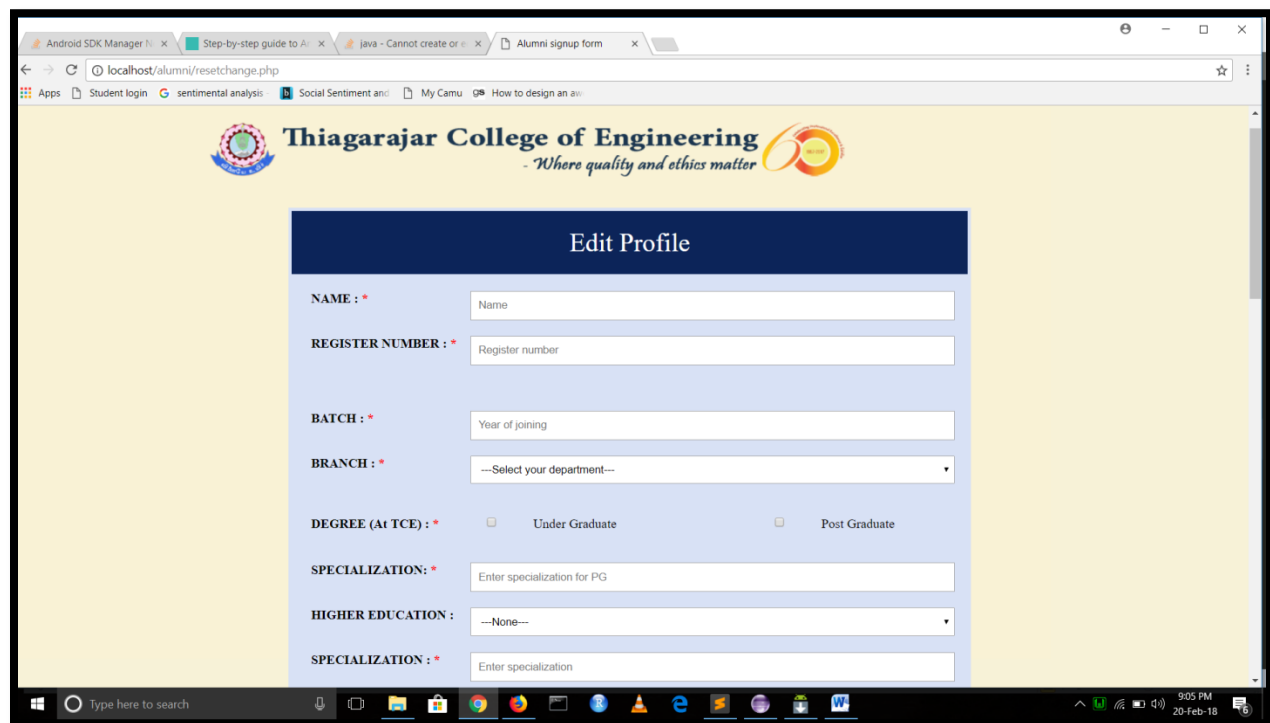
PURPOSE : *

DEGREE @ TCE : * ☐ UG ☐ PG

Alumni Portal

Option 2.3: Edit Profile

- After a successful login, the user is then he/she is allowed edit their profile and can change their details whenever required.
- It automatically fills up certain details from the previous database so that it becomes easier for the user.
- The name and roll number in this form is non-editable to prevent fraudulence.





The screenshot shows a web browser window displaying the 'Edit Profile' form of the Thiagarajar College of Engineering Alumni Portal. The browser's address bar shows 'localhost/alumni/resetchange.php'. The page header features the college's logo and name, 'Thiagarajar College of Engineering', with the tagline '- Where quality and ethics matter'. The form itself is titled 'Edit Profile' and contains several input fields and checkboxes. The fields are: 'NAME' (with a red asterisk), 'REGISTER NUMBER' (with a red asterisk), 'BATCH' (with a red asterisk), 'BRANCH' (with a red asterisk), 'DEGREE (At TCE)' (with a red asterisk), 'SPECIALIZATION' (with a red asterisk), 'HIGHER EDUCATION' (with a red asterisk), and another 'SPECIALIZATION' field (with a red asterisk). The 'DEGREE' field has two radio button options: 'Under Graduate' and 'Post Graduate'. The 'BRANCH' field is a dropdown menu with the text '---Select your department---'. The 'HIGHER EDUCATION' field is a dropdown menu with the text '---None---'. The 'SPECIALIZATION' fields are text input boxes with placeholder text 'Enter specialization for PG' and 'Enter specialization'. The browser's taskbar at the bottom shows various application icons and the system clock indicating 9:05 PM on 20-Feb-18.

Android SDK Manager x Step-by-step guide to Ai x java - Cannot create or e x Alumni signup form x

localhost/alumni/resetchange.php

Apps Student login sentimental analysis Social Sentiment and My Camu How to design an a

 **Thiagarajar College of Engineering**
- Where quality and ethics matter 

Edit Profile

NAME : *

REGISTER NUMBER : *

BATCH : *

BRANCH : *

DEGREE (At TCE) : * ☐ Under Graduate ☐ Post Graduate

SPECIALIZATION : *

HIGHER EDUCATION : *

SPECIALIZATION : *

Type here to search

9:05 PM
20-Feb-18

Alumni Portal

Option 2.4: Search Database

- After a successful login, the user is then allowed to the alumni database anytime.
- Filters and specific subfilters are provided so that it becomes easier for the user to handle searches efficiently.

The screenshot shows a web browser window displaying the 'ALUMNI DATABASE' search interface for Thiagarajar College of Engineering. The page has a yellow header with the college's logo and name, and a dark blue banner with the title 'ALUMNI DATABASE'. Below the banner is a search form with two columns of input fields. The left column contains text input fields for Name, Mobile Number, Email, Designation, Location, and Employer/Sector. The right column contains dropdown menus for Work, Domain, Qualification, Department, Batch, and Willingness. To the right of these fields are radio buttons for 'No Filter' and 'Display all', and a 'Display' button at the bottom right. The browser's address bar shows the URL 'localhost/alumni/database1.php'. The Windows taskbar at the bottom shows the time as 12:02 AM on 21-Feb-18.

Name	Work
<input type="text"/>	<input type="text"/>
Mobile Number	Domain
<input type="text"/>	<input type="text"/>
Email	Qualification
<input type="text"/>	<input type="text"/>
Designation	Department
<input type="text"/>	<input type="text"/>
Location	Batch
<input type="text"/>	<input type="text"/>
Employer/Sector	Willingness
<input type="text"/>	<input type="text"/>

No Filter
☒ Display all
Display

Alumni Portal
