



# HOSPITAL EMERGENCY ROOM DASHBOARD

MONTHLY VIEW

Feb 2024

YEAR

2024

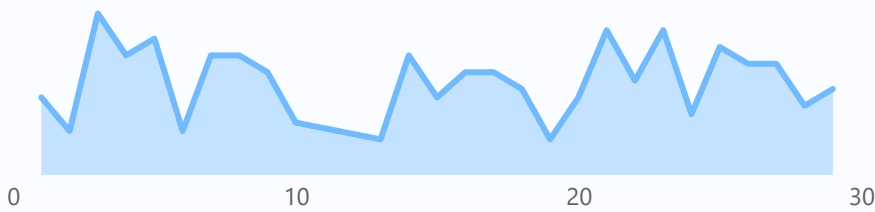
Month Name

Feb

No. of Patients



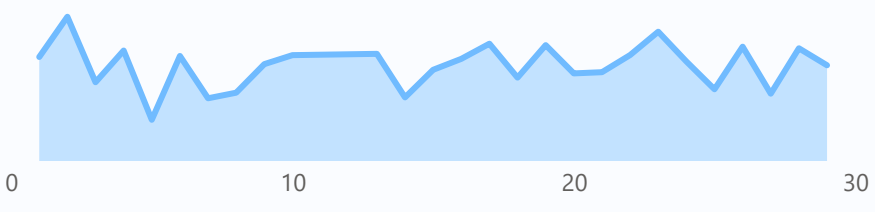
434



Avg Wait Time



36.1 Min



Patient Satisfaction Score



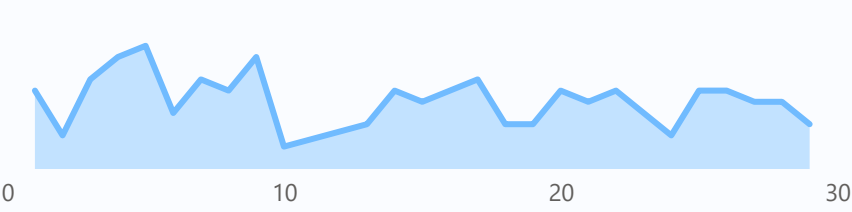
1.26



No of Patients Referred



169



Menu

Monthly View

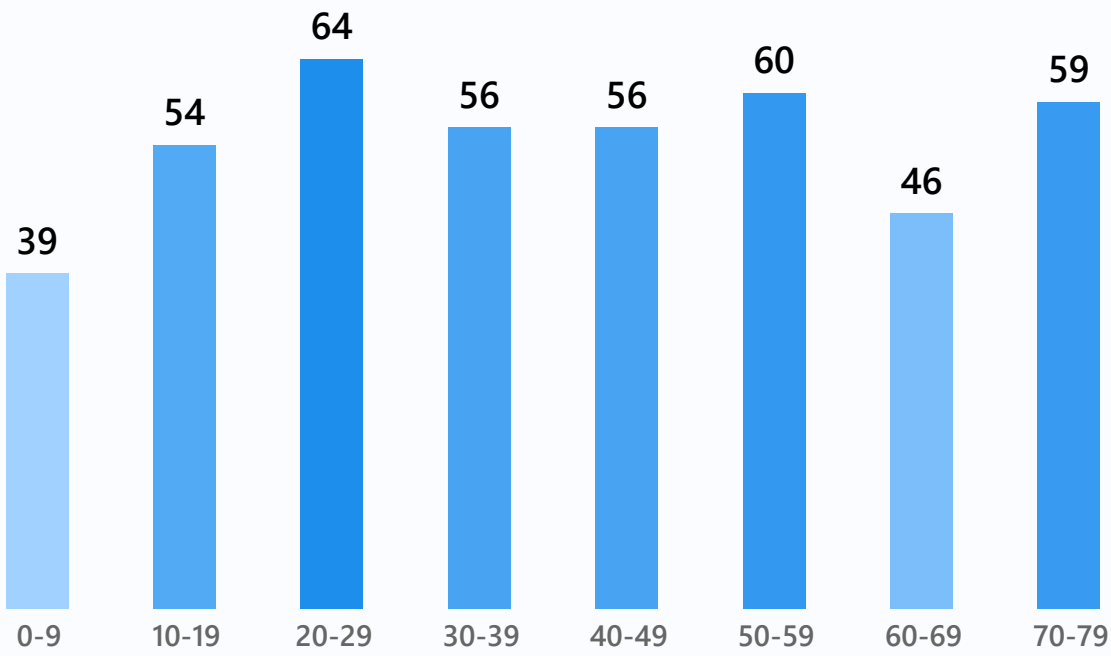
Consolidated View

Patient Details

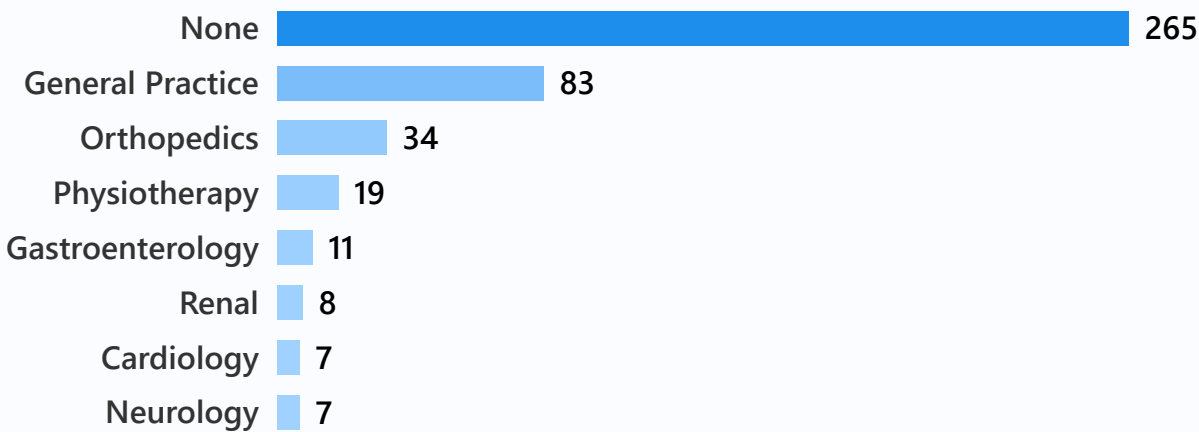
Patient Admission Status

Admission Status	Patients	% of Total	
Admitted	224	51.61%	<div></div>
Not Admitted	210	48.39%	<div></div>

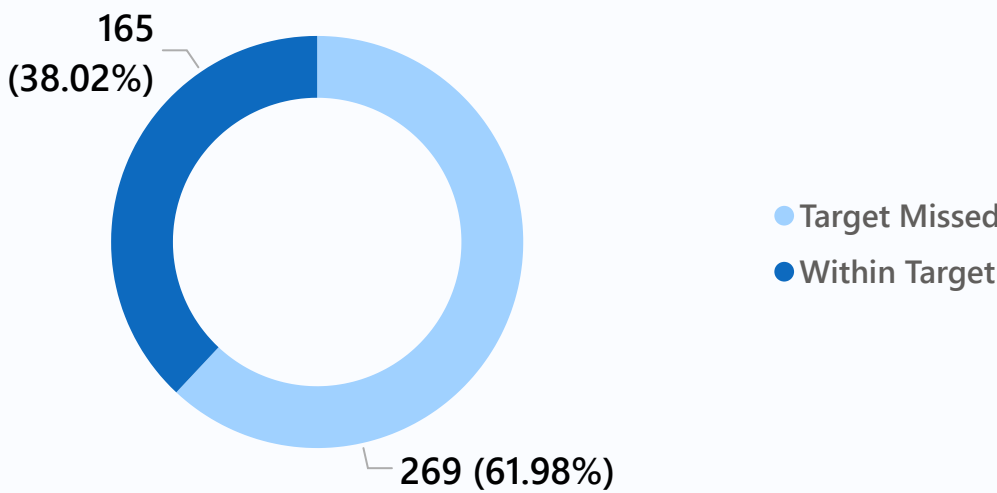
No Of Patients by Age Group



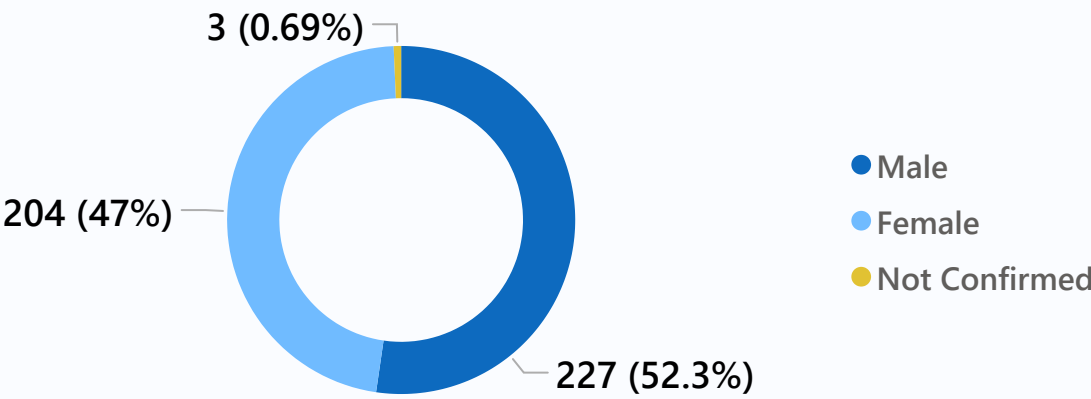
No Of Patients by Department Referral



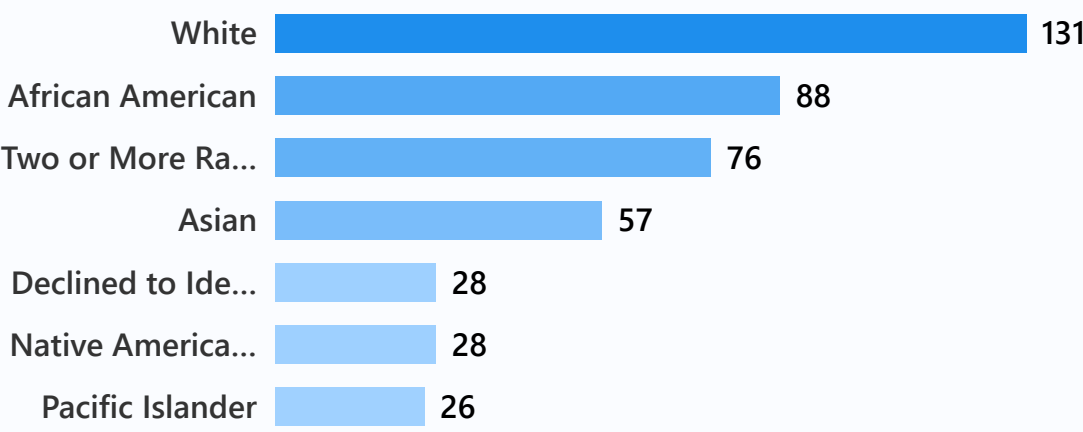
% of Patients Seen Within 30 Min



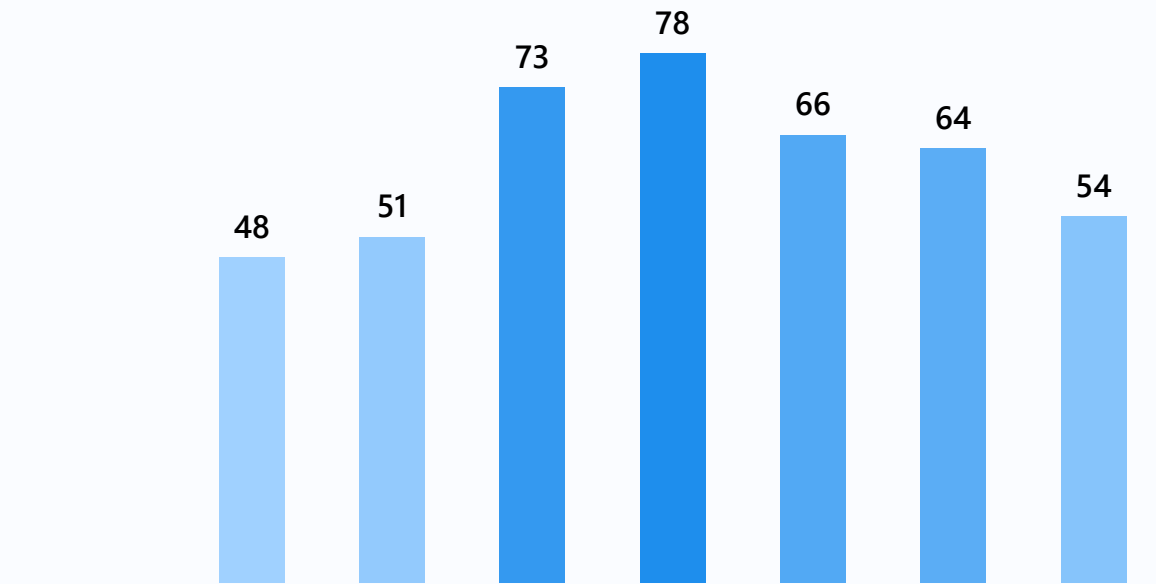
No of Patients By Gender



No Of Patients by Patient Race



No of Patients By Day and Hour



Hour	Mon	Tue	Wed	Thu	Fri	Sat	Sun
00-02	5	3	6	6	7	3	5
03-04	4	3	4	9	5	4	
05-06	4	8	7	4	6	6	7
07-08	5	5	5	5	2	7	2
09-10	1	3	6	9	2	7	2
11-12	4	4	4	3	6	3	8
13-14	4	6	7	7	3	4	3
15-16	5	2	9	5	4	6	9
17-18	3	3	5	12	6	6	3
19-20	5	3	5	7	7	5	4
21-22	4	5	8	5	9	6	4
23-24	4	6	7	6	9	7	7



# HOSPITAL EMERGENCY ROOM DASHBOARD

## CONSOLIDATED VIEW

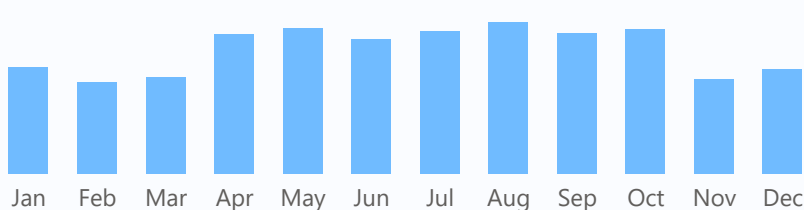
1/4/2023

12/10/2024

No. of Patients



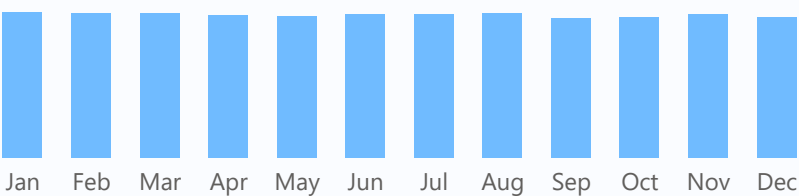
9216



Avg Wait Time



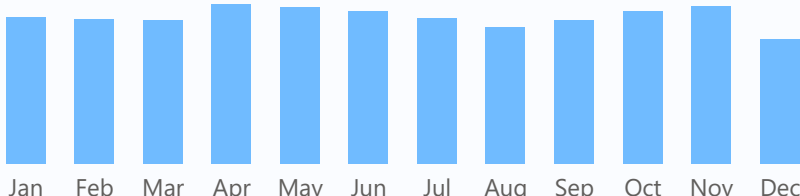
35.3 Min



Patient Satisfaction Score



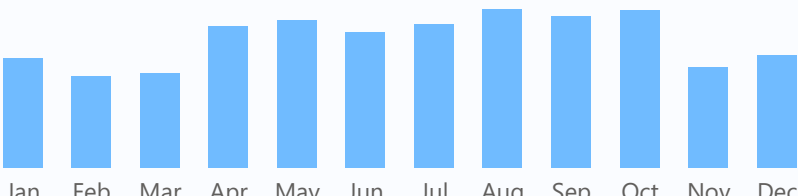
1.36



No of Patients Referred



3816



### Menu

Monthly View

Consolidated View

Patient Details

### Patient Admission Status

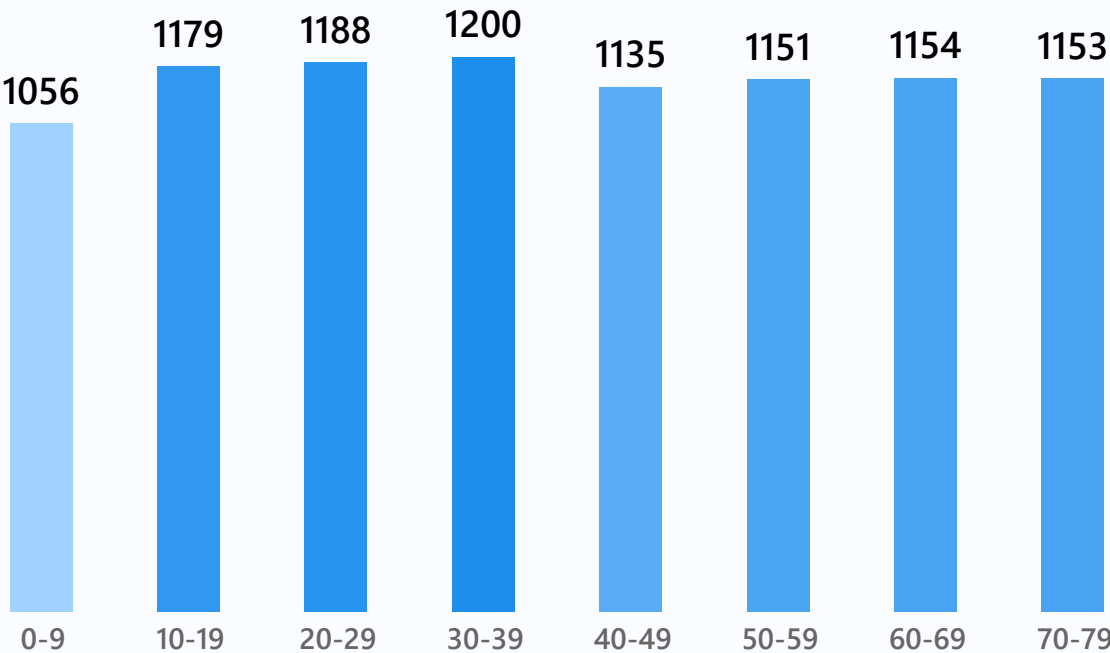
Admission Status	Patients	% of Total
------------------	----------	------------

Admitted	4612	50.04%
----------	------	--------

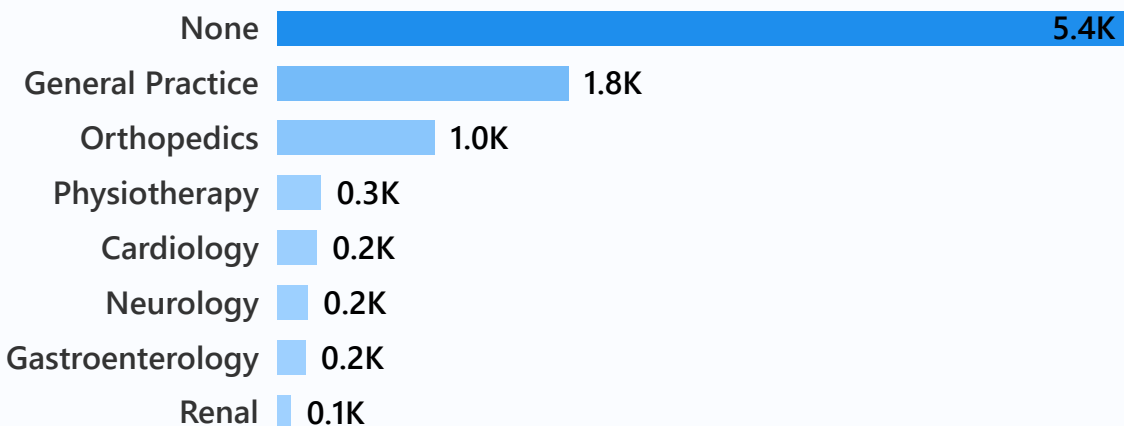
Not Admitted	4604	49.96%
--------------	------	--------



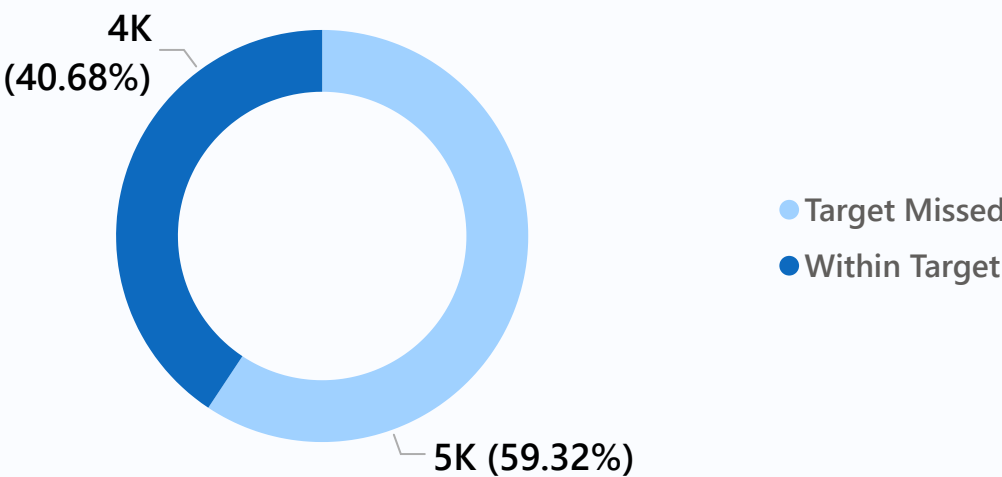
### No Of Patients by Age Group



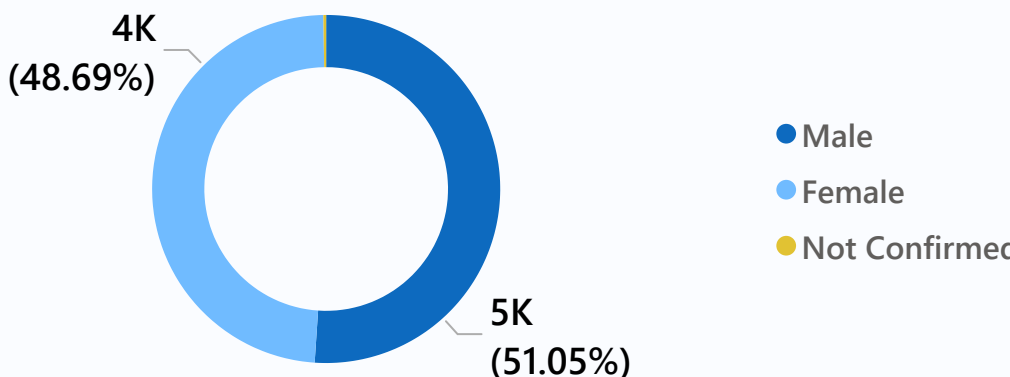
### No Of Patients by Department Referral



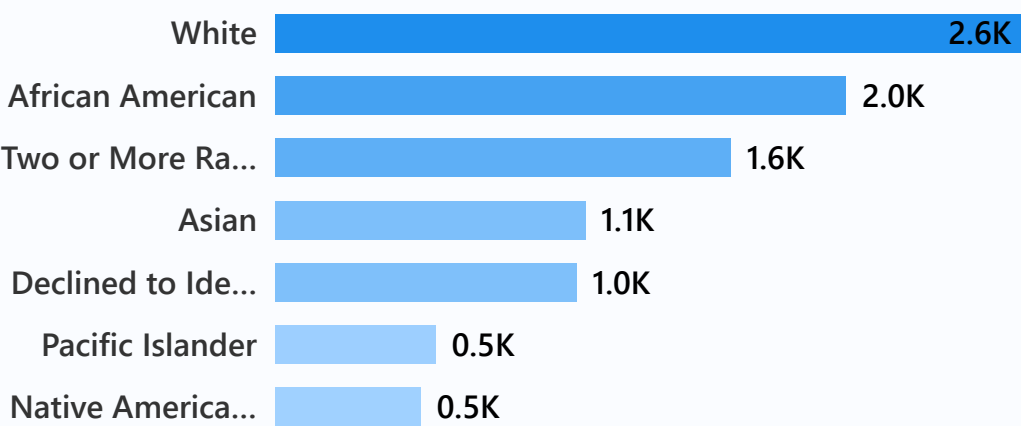
### % of Patients Seen Within 30 Min



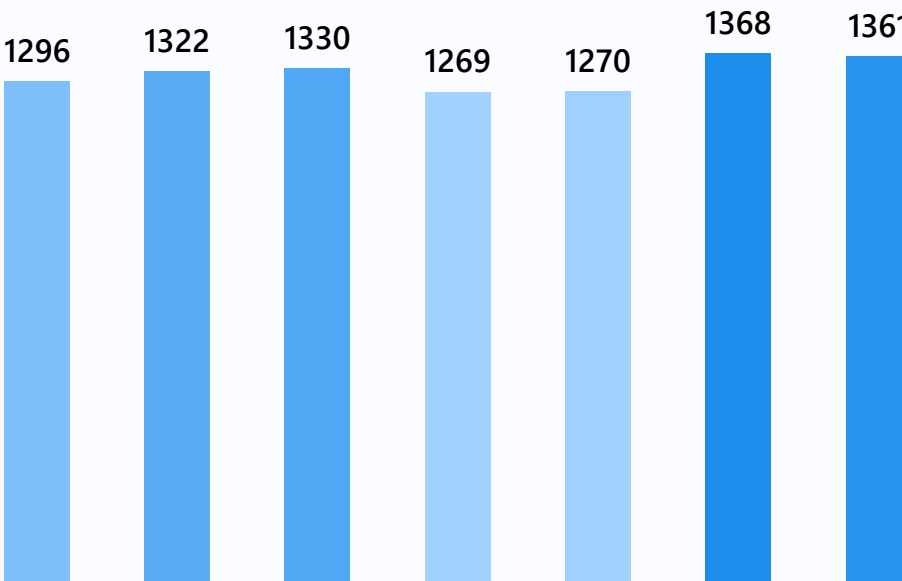
### No of Patients By Gender




### No Of Patients by Patient Race



### No of Patients By Day and Hour



Hour	Mon	Tue	Wed	Thu	Fri	Sat	Sun
00-02	109	109	112	92	123	114	119
03-04	106	115	104	97	111	128	100
05-06	122	121	107	107	92	118	110
07-08	102	120	127	123	115	95	108
09-10	104	119	117	109	91	120	114
11-12	110	105	114	104	99	120	100
13-14	118	108	112	94	109	133	102
15-16	103	95	114	92	106	113	139
17-18	110	112	88	114	108	95	110
19-20	101	93	99	116	112	113	119
21-22	115	100	101	113	93	99	127
23-24	96	125	135	108	111	120	113



Menu

Monthly View

Consolidated View

Patient Details

# HOSPITAL EMERGENCY ROOM DASHBOARD

1/4/2023

12/10/2024

## PATIENT DETAILS

Patient Id	Patient Name	Patient Gender	Patient Age	Patient Admit Date	Patient Race	Patient Wait-time	Department Referral	Admission Status
100-04-3993	M St Ange	Female	29	04/04/2023	White	16	None	Not Admitted
100-17-5081	V Flicker	Male	67	14/01/2024	African American	60	None	Not Admitted
100-21-9648	W Marran	Female	39	17/01/2024	Pacific Islander	22	None	Admitted
100-34-6753	B Paulus	Male	43	13/05/2024	Pacific Islander	25	General Practice	Admitted
100-34-9587	U Lamburn	Male	20	04/01/2024	Declined to Identify	24	Neurology	Not Admitted
100-40-2709	O Cammack	Male	77	05/08/2024	White	48	None	Not Admitted
100-66-0896	I Prickett	Male	2	26/03/2024	African American	23	Orthopedics	Admitted
100-66-8222	F Mullane	Female	65	23/12/2023	Asian	17	General Practice	Not Admitted
100-67-1276	S Hallbird	Male	55	11/03/2023	White	11	Orthopedics	Admitted
100-70-0071	R Downham	Male	38	14/01/2024	African American	57	None	Not Admitted
100-72-5705	N Dudny	Female	60	19/06/2024	African American	45	None	Admitted
100-74-3943	M Hallard	Female	3	17/09/2023	White	14	None	Admitted
100-74-5636	A Warwicker	Female	47	13/08/2024	Declined to Identify	25	None	Not Admitted
100-79-0109	P Ulyatt	Female	19	27/02/2024	Pacific Islander	36	Neurology	Admitted
100-81-9769	Y Moncaster	Male	28	03/09/2024	White	59	None	Admitted
100-84-7203	K Ybarra	Female	37	13/06/2023	White	55	None	Not Admitted
101-08-8798	L Willeson	Female	72	31/07/2024	Two or More Races	48	None	Admitted
101-13-4808	V Gowdridge	Female	30	25/04/2023	Declined to Identify	30	None	Admitted
101-35-3930	W Andreotti	Female	30	24/01/2024	White	25	None	Admitted
101-35-7039	T Ganter	Male	26	02/08/2024	White	56	General Practice	Admitted
101-38-5868	J Saddington	Male	14	10/08/2024	White	20	None	Admitted
101-50-7359	D Sabey	Female	50	13/10/2023	White	56	None	Admitted
101-56-3319	M Kilduff	Female	44	10/08/2023	Asian	55	None	Admitted
101-60-5189	G Georger	Female	45	08/04/2024	White	43	None	Not Admitted
101-63-3628	P Quest	Male	38	29/07/2023	Two or More Races	53	None	Not Admitted
101-66-4553	R Odd	Female	14	30/03/2024	Two or More Races	57	General Practice	Admitted