

# ABC Group

## Business Data & Analytics

96.48%

Percentage by Total Spend per Year

3.94M

Total Spend

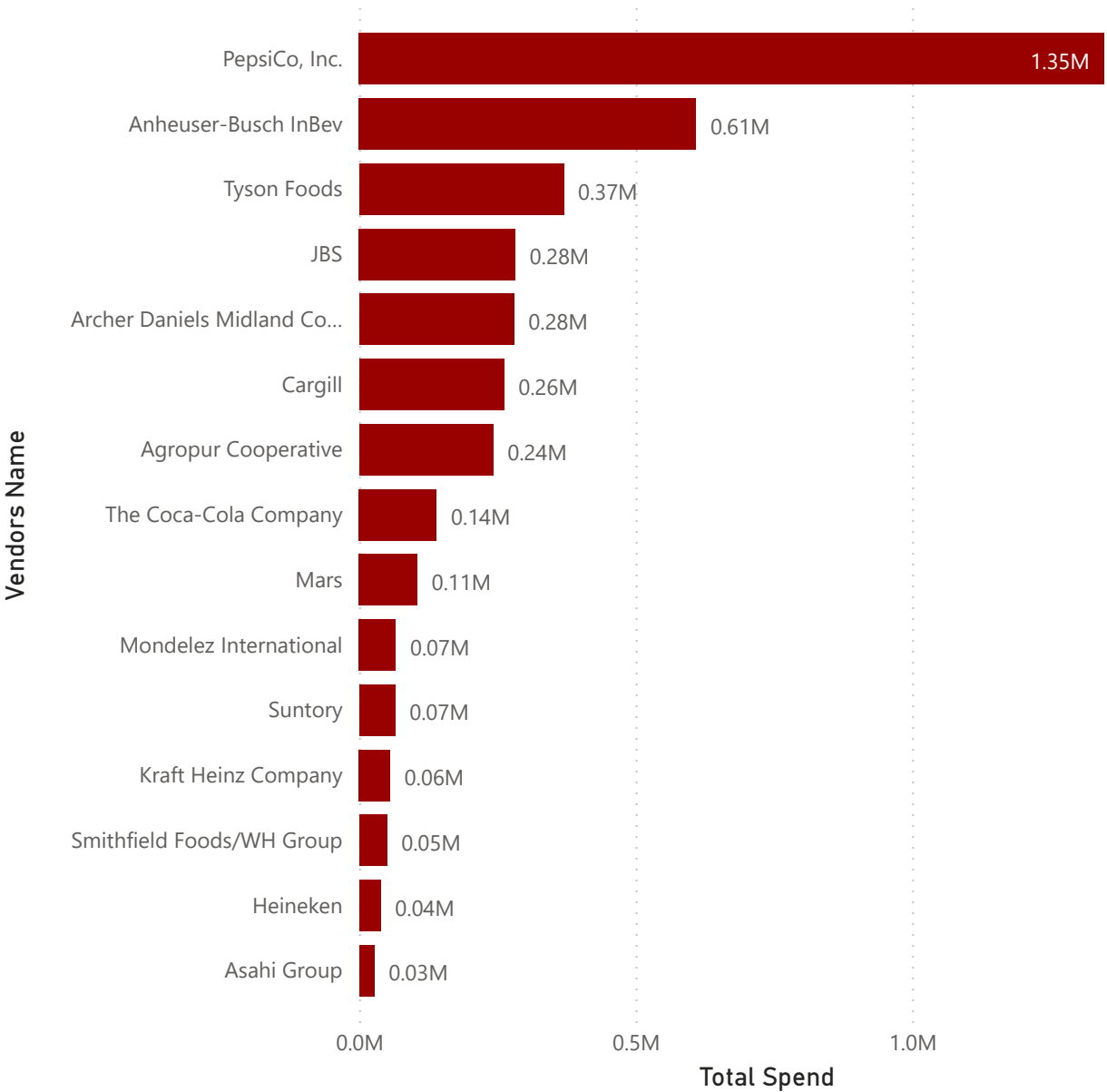
### Fiscal Year by Quarter

- 2021
  - Q1
    - July
    - August
    - September
  - Q2
    - October
    - November
    - December
  - Q3
    - January
    - February
    - March
  - Q4
    - April
    - May
    - June
- 2022
  - Q1
  - Q2
  - Q3
    - January
    - February
    - March

### Vendors

- Top 15
  - Agropur Cooperative
  - Anheuser-Busch InBev
  - Archer Daniels Midland Company
  - Asahi Group
  - Cargill
  - Heineken
  - JBS
  - Kraft Heinz Company
  - Mars
  - Mondelez International
  - PepsiCo, Inc.
  - Smithfield Foods/WH Group
  - Suntory
  - The Coca-Cola Company
  - Tyson Foods
- Others
  - Ajinomoto
  - Arla Foods
  - Associated British Foods
  - Bacardi
  - Barry Callebaut
  - Brf Brasil Foods
  - Bunge

### Vendors Total Spend Ranking



# ABC Group

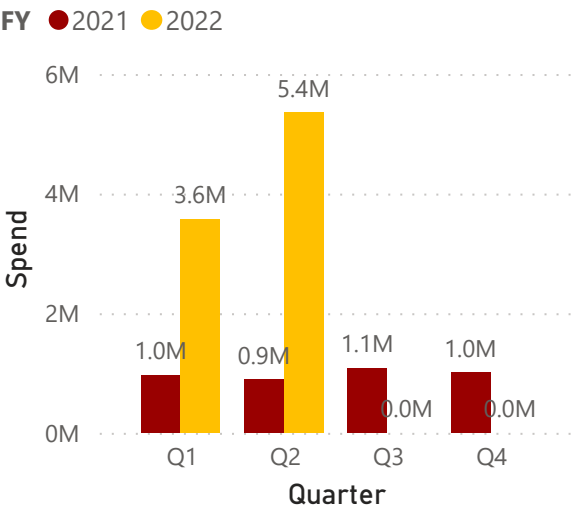
## Business Data & Analytics

### Fiscal Year by Quarter

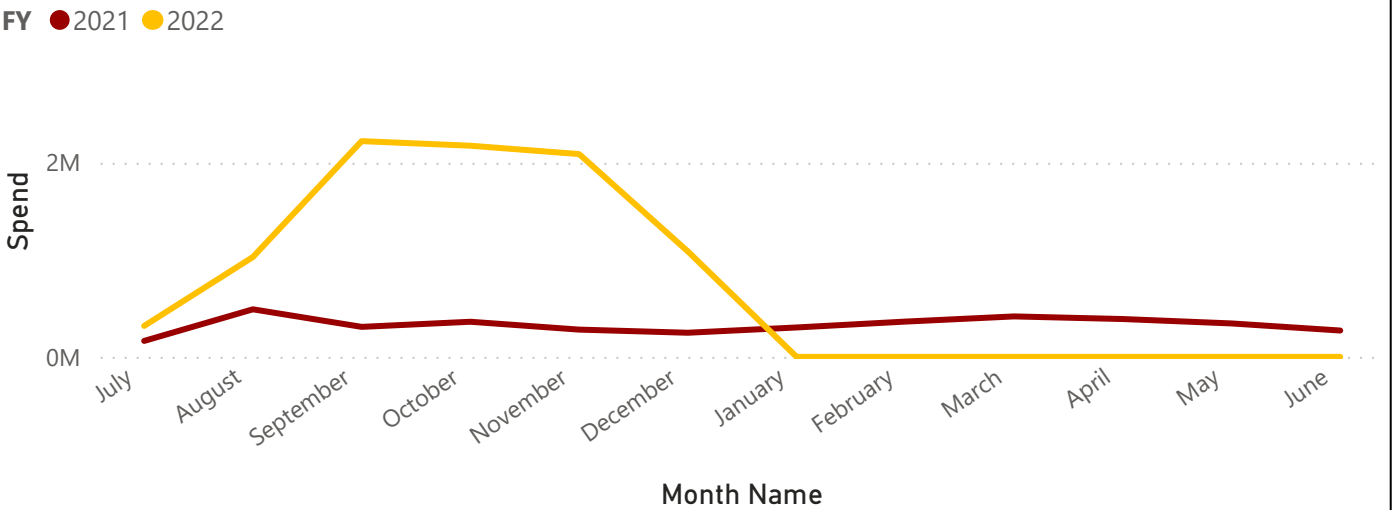
- 2021
  - Q1
    - July
    - August
    - September
  - Q2
    - October
    - November
    - December
  - Q3
    - January
    - February
    - March
  - Q4

- ### Vendors
- Top 15
    - Agropur Cooperative
    - Anheuser-Busch InBev
    - Archer Daniels Midland Comp...
    - Arla Foods
    - Asahi Group
    - Cargill
    - Conagra Brands
    - Constellation Brands
    - Femsa
    - Heineken
    - Hormel Foods Corporation
    - JBS
    - Kraft Heinz Company
    - Mars
    - McCain Foods Ltd
    - Milkmaid

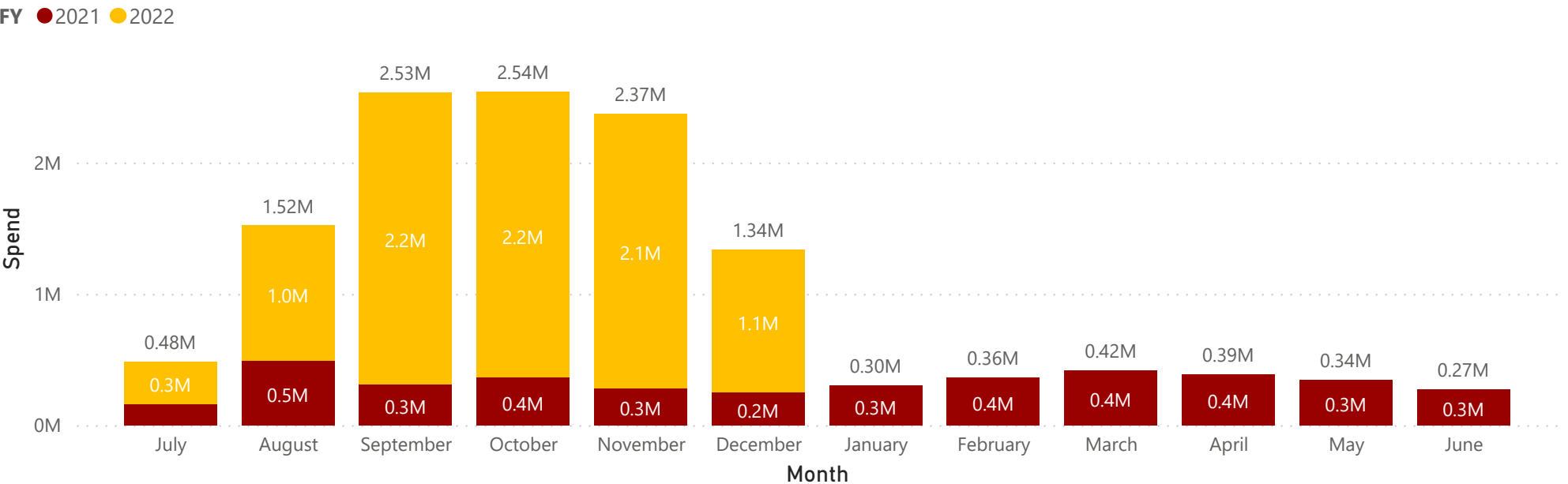
### Total Spend by Quarter



### Total Spend by Month



### Spend by Month and FY



# ABC Group

## Business Data & Analytics

### Fiscal Year by Quarter

- ☒ 2021
  - ☒ Q1 July -Sep
  - ☒ Q2 Oct-Dec
  - ☒ Q3 Jan -Mar
  - ☒ Q4 Apr- Jun

### Category, Commodity

- ☐ \*\*Beer Item Rollup\*\* 07990
  - ☐ Beer
- ☒ \*\*Food Item Rollup\*\* 07920
  - ☒ Bakery
  - ☒ Beef / Lamb
  - ☒ Beverages Non-Alcoholic
  - ☒ Dairy
  - ☒ Fresh Produce
  - ☒ Groceries & Staples
  - ☒ Pork
  - ☒ Poultry
  - ☒ Seafood
  - ☒ Tax/ CRV/ Other Charges
- ☐ \*\*Janitorial Item Rollup\*\* 15102
- ☐ \*\*Liquor Item Rollup\*\* 07922
- ☐ \*\*Paper Item Rollup\*\* 07927
- ☐ \*\*Resale Item Rollup\*\* 07923
  - ☐ Resale
- ☐ \*\*Wine Item Rollup\*\* 07991
  - ☐ Wine
- ☐ [No Rollup Product Group Spe...]
- ☐ [Unlinked Vendor Items]

6.00M

Total Spend

91.60%

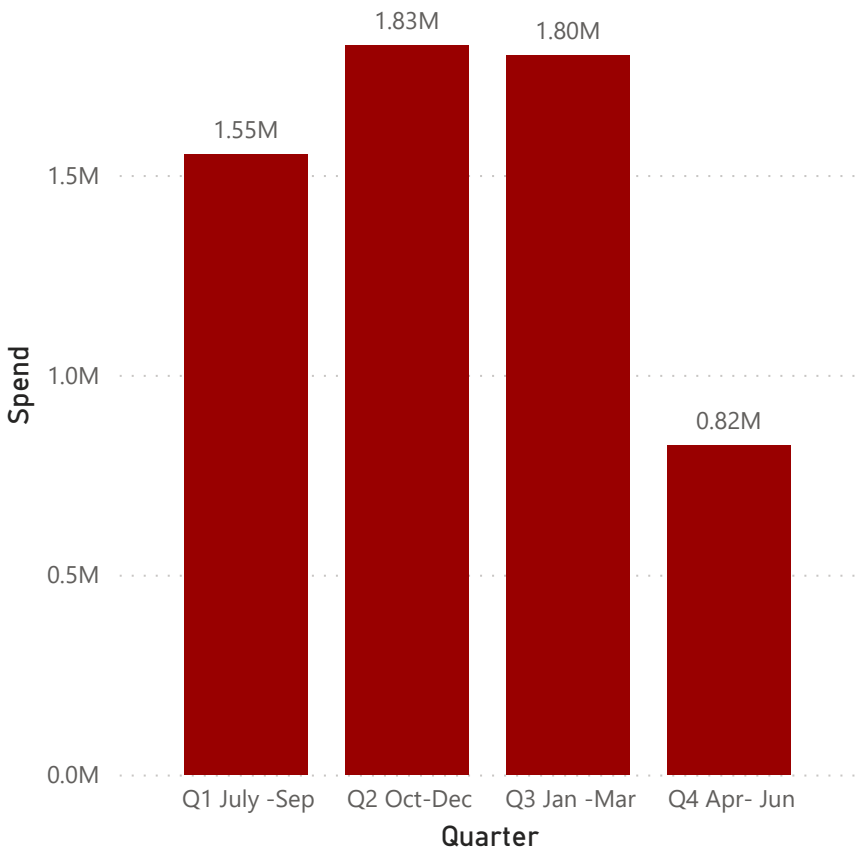
YTD Total Spend %

100.00%

% in Rollup Group

### Total Spend by Quarter

FY ● 2021



### Total Spend by Commodity

FY ● 2021

