

A PROJECT REPORT

on

“CIPHER LOCK - YOUR ROBUST ENCRYPTION AND
DECRYPTION TOOL”

Submitted to

KIIT Deemed to be University

In Partial Fulfillment of the Requirement for the Award of

BACHELOR’S DEGREE IN

COMPUTER SCIENCE AND SYSTEMS ENGINEERING

BY

CHETAN HARSHIT SINGH	2028017
SUDIPA MONDAL	2028036
AYUSHI SUBHADARSHINI	2028053
RITWIK DE	2028174

UNDER THE GUIDANCE OF

DR. JAYANTA MONDAL



SCHOOL OF COMPUTER ENGINEERING

KALINGA INSTITUTE OF INDUSTRIAL TECHNOLOGY

BHUBANESWAR, ODISHA - 751024

KIIT Deemed to be University

School of Computer Engineering
Bhubaneswar, ODISHA 751024



CERTIFICATE

This is certify that the project entitled

**“CIPHER LOCK - YOUR ROBUST ENCRYPTION AND
DECRYPTION TOOL”**

submitted by

CHETAN HARSHIT SINGH	2028017
SUDIPA MONDAL	2028036
AYUSHI SUBHADARSHINI	2028053
RITWIKA DE	2028174

is a record of bonafide work carried out by them, in the partial fulfillment of the requirement for the award of Degree of Bachelor of Engineering (Computer Sci-ence & Engineering OR Information Technology) at KIIT, Deemed to be university, Bhubaneswar. This work was done during the year, 2022-2023, under our guidance.

Date: / 11/ 2023

(DR. JAYANTA MONDAL)
Project Guide

Acknowledgements

We are profoundly grateful to DR. JAYANTA MONDAL of the School of Computer Engineering for his expert guidance and continuous encouragement throughout this project to see that it has achieved its target since its commencement to its completion.

CHETAN HARSHIT SINGH

SUDIPA MONDAL

AYUSHI SUBHADARSHINI

RITWIK DE

ABSTRACT

Protecting sensitive information during communication is critical in the digital era. This project provides a powerful text encryption and decryption program that addresses the critical need for safe data transport. The program provides users with a complete toolbox for safeguarding their textual data by providing a varied selection of encryption methods such as Base64 encoding, Caesar Cypher, XOR Cypher, AES, and Triple DES (DES).

The project is supported by a dedication to providing a safe, user-friendly, and adaptable solution to current communication difficulties. The development approach guarantees flexibility and response to changing needs by utilizing an Agile methodology. Quality assurance procedures like code reviews, rigorous testing, and detailed documentation all contribute to the application's dependability and robustness.

The testing phase, which included unit, integration, and user acceptance tests, confirmed the efficiency of the encryption mechanisms and the smooth integration of the program. The results analysis confirmed the project's success, which revealed favorable outcomes in development, testing, and user satisfaction. This project not only fulfills current data security requirements but also sets new ones, demonstrating a commitment to quality in software engineering.

Keywords:

- Text Encryption
- Decryption Application
- Data Security
- Encryption Methods
- Base64 Encoding
- Caesar Cipher
- XOR Cipher
- AES Encryption
- Triple DES (DES)
- Agile Methodology
- Testing Framework
- User Acceptance Testing
- Security Standards
- Digital Communication

Contents

1	Introduction	1
2	Basic Concepts/ Literature Review	2
	2.1 Encryption basics	2
	2.2 Cryptographic Algorithms	3
	2.2.1 Base64 encoding	3
	2.2.2 XOR Cipher	3
	2.2.3 Caesar Cipher	4
	2.2.4 AES Encryption (Advanced Encryption Standard)	4
	2.2.5 Triple DES (DES)	4
	2.3 Key Concepts on Data Security	5
3	Problem Statement / Requirement Specifications	6
	3.1 Project Planning	6
	3.2 Project Analysis (SRS).....	7
	3.3 System Design	10
	3.3.1 Design Constraints	10
	3.3.2 System Architecture (UML) / Block Diagram ...	11-14
4	Implementation	15
	4.1 Methodology / Proposal	15
	4.2 Testing / Verification Plan	15-17
	4.3 Result Analysis / Screenshots	18-19
	4.4 Quality Assurance	18-19
5	Standard Adopted	20
	5.1 Design Standards	20
	5.2 Coding Standards	21
	5.3 Testing Standards	22
6	Conclusion and Future Scope	23
	6.1 Conclusion	23
	6.2 Future Scope	23-25
	References	26
	Individual Contribution	27-30

List of Figures

1. General Workflow of Program	11
2. Class diagram of the CipherLock tool	12
3. Flow diagram for Base64 algorithm	12
4. Flow diagram for Caesar Cipher algorithm	13
5. Flow diagram for XOR Cipher algorithm	13
6. Flow diagram for AES Encryption algorithm	14
7. Flow diagram for DES Encryption algorithm	14
8. Working of CIPHER LOCK	19

Chapter 1

Introduction

In the dynamic landscape of digital communication, the secure exchange of information is pivotal to the integrity and confidentiality of data. Our text encryption and decryption application stand at the forefront of addressing this critical need. By providing a versatile suite of encryption methods, including Base64 encoding, Caesar Cipher, XOR Cipher, AES, and Triple DES (DES), our application equips users with the tools to fortify their sensitive information against unauthorized access and breaches.

This project is rooted in the recognition that data security is not merely a concern but a fundamental requirement in today's interconnected world. The application goes beyond the conventional, offering a seamless and intuitive platform for users to encode and decode text effortlessly. It is driven by a commitment to not only meet but exceed user expectations by providing a secure and reliable solution that adapts to the diverse demands of modern communication.

As we embark on this exploration, the subsequent sections will delve into the intricacies of our chosen methodology, the rigorous quality assurance processes employed, the detailed outcomes of extensive testing, and a comprehensive analysis of the results obtained. Together, these components weave a narrative of innovation and excellence, underlining our dedication to delivering a state-of-the-art text encryption and decryption tool that sets new standards in security and user satisfaction.

In conclusion, this project not only meets the demands of modern data security but exceeds them. It stands as a testament to our commitment to delivering excellence in software development. The journey from conception to implementation has not only yielded a state-of-the-art text encryption and decryption application but has also enriched our understanding of secure software engineering practices. As we reflect on this endeavor, we anticipate its impact on advancing the landscape of secure digital communication.

Chapter 2

Basic Concepts/ Literature Review

This literature review delves into the unaddressed challenges concerning the migration of data and permission policies from cloud-based systems to distributed file systems, an area often overlooked in current methodologies. As digital landscapes evolve, the necessity of seamless data transfer encounters hurdles in transitioning between these distinct systems, prompting the need for innovative solutions. Furthermore, this exploration extends to the emerging realm of blockchain-based decentralized cloud solutions, which present themselves as secure, distributed frameworks catering to the evolving needs of applications and services. This technology, characterized by its decentralized nature and cryptographic security, introduces a paradigm shift in how data and services are managed. Herein lies a unique opportunity to delve into the unexplored potential applications and use cases of blockchain-based decentralized cloud solutions, promising novel approaches to address existing gaps in data transfer and storage while ensuring heightened security and reliability

2.1 Encryption basics

Encryption acts as a sophisticated lock and key system for digital information, ensuring that sensitive data remains protected from unauthorized access or interception. This process involves converting plain, understandable data (plaintext) into an unintelligible format (ciphertext) using complex algorithms and encryption keys. The ciphertext appears as gibberish to anyone without the specific decryption key, making it virtually impossible to decipher or make sense of the information without proper authorization.

The primary objective of encryption revolves around two key principles: confidentiality and integrity. Confidentiality ensures that only authorized parties can access and understand the encrypted data. It prevents unauthorized users, including hackers or malicious entities, from comprehending the content, and maintaining the secrecy of sensitive information. Meanwhile, integrity safeguards the data's consistency and trustworthiness, ensuring it remains unaltered and unchanged throughout transmission or storage. This guarantees that the information received is an accurate representation of the original data.

In the digital realm, encryption serves as the cornerstone of data security, fostering trust and reliability in communication channels. Its widespread use across industries, from finance to healthcare and beyond, demonstrates its indispensable role in protecting critical information from cyber threats. Encryption is a vital component in maintaining privacy, securing transactions, and safeguarding sensitive data, contributing significantly to the foundation of secure digital communication in our modern interconnected world.

2.2 Cryptographic Algorithms

Cryptographic algorithms encompass a spectrum of techniques used to encrypt and decrypt data, classified broadly into symmetric and asymmetric encryption methods. Symmetric encryption involves a single key shared between communicating parties, utilized for both encryption and decryption processes. In contrast, asymmetric encryption utilizes a pair of keys – a public key for encryption and a private key for decryption – offering heightened security by keeping the decryption key private. The application features various encryption methods, each with distinct characteristics.

2.2.1 Base64 encoding

Base64 encoding converts binary data into a text-based format, using a set of 64 characters that are A-Z, a-z, 0-9, "+", and "/". It's commonly used to encode binary data (like images or attachments) into a format suitable for text-based systems, such as emails or web pages. However, it's important to note that Base64 is not an encryption method; it's a data encoding technique. It doesn't provide security as the encoded data can be easily decoded back to its original form.

2.2.2 XOR Cipher

The XOR Cipher, also known as Vernam Cipher, operates by performing an exclusive OR (XOR) operation between each character in the plaintext and a key to produce the ciphertext. XORing the bits of the plaintext with the key results in encrypted data. While it's simple and fast, the security of this method relies heavily on the randomness and length of the key. If the key isn't sufficiently random or long, it becomes susceptible to cryptographic attacks.

2.2.3 Caesar Cipher

The Caesar Cipher is a substitution cipher where each letter in the plaintext is shifted a fixed number of positions down or up the alphabet. For instance, with a shift of 3, 'A' becomes 'D', 'B' becomes 'E', and so on. While historically significant, it's highly vulnerable to brute-force attacks since there are only 25 possible keys (in the case of English alphabets), making it relatively easy to decipher through trial and error.

2.2.4 AES Encryption (Advanced Encryption Standard)

AES is a symmetric encryption algorithm widely regarded for its security and efficiency. It operates on fixed block sizes (128, 192, or 256 bits) and uses a key (128, 192, or 256 bits) to transform plaintext into ciphertext and vice versa. AES has become the gold standard for encryption due to its resistance against known attacks and its widespread adoption in securing sensitive data, including financial transactions and sensitive communications.

2.2.5 Triple DES (DES)

Triple DES applies the DES algorithm three times consecutively using different keys (each 56 bits long) to encrypt data. Despite its enhancements over the original DES, which suffered from a relatively short key length, Triple DES is less efficient and has been gradually phased out in favor of AES. Its complexity and slower execution compared to AES have led to its reduced use in modern encryption scenarios.

2.3. Key Concepts on Data Security

Key concepts in data security revolve around ensuring the safety and reliability of information throughout its lifecycle. Integrity stands as a cornerstone, guaranteeing that data remains unchanged and uncorrupted, maintaining its accuracy and reliability. This is crucial in scenarios where any alteration or corruption could lead to misinformation or system malfunction.

Confidentiality is another pivotal element, ensuring that sensitive information remains accessible only to authorized individuals or systems. It prevents unauthorized access and disclosure, safeguarding against breaches that could compromise the privacy or security of the data.

Authentication and access control mechanisms play vital roles in ensuring data security. Authentication verifies the identity of users or systems attempting to access the data, typically through passwords, biometrics, or multi-factor authentication. Access control, on the other hand, regulates the level of access granted to authenticated entities, ensuring that only authorized individuals can view or manipulate specific data.

By emphasizing these key concepts, data security strategies aim to create robust systems that not only protect against unauthorized access but also maintain data integrity and confidentiality, ensuring trust and reliability in digital interactions.

These algorithms differ in their complexity, security levels, and areas of application. While some are more suitable for basic data transformation and compatibility, others, like AES, offer a high level of security and robustness against various cryptographic attacks, making them more suitable for securing sensitive information.

Chapter 3

Problem Statement / Requirement Specifications

Cipher Lock Tool seeks to meet the growing demand for a safe and user-friendly encryption and decryption program. Individuals and businesses need a dependable solution to safeguard sensitive information in an era of escalating digital dangers and data privacy issues. Existing tools frequently lack adaptability and user-friendliness. Cipher Lock Tool attempts to bridge this gap by providing a Tkinter-based interface with five sophisticated algorithms, including Base64, Caesar Cypher, XOR Cypher, AES, and DES. This project addresses the need for an easy-to-use multi-algorithm encryption tool that allows users to easily safeguard their data across multiple security levels.

3.1 Project Planning

To execute the development of the CipherLock tool project, the following steps should be followed:

1. Define Project Scope:

Clearly outline the objectives and deliverables of the CipherLock tool, identify the necessary resources for development, and ensure a well-defined project scope aligned with its goals.

2. Gather Requirements:

Document user and stakeholder requirements in a specification document, prioritize and analyze them to ensure alignment with project goals, providing a foundation for the development process.

3. Develop Project Plan:

Create a detailed project plan outlining tasks, timelines, and resource requirements, incorporating milestones, dependencies, and a risk management plan to guide the CipherLock tool's development.

4. Design System Architecture:

Architect the technical details of the CipherLock tool, defining the software, hardware, and network infrastructure to establish a solid foundation for development.

5. Develop System Components:

Implement the various components of the CipherLock tool, including encryption algorithms and user interface, ensuring they align with the specified requirements.

6. Test the System:

Conduct rigorous testing, including unit, integration, and system testing, to verify that the CipherLock tool meets the specified requirements and functions seamlessly.

7. Deploy the System:

Deploy the CipherLock app on a suitable platform, such as mobile app stores or desktop environments, ensuring proper configuration for optimal performance.

8. Provide User Training and Support:

Offer comprehensive user training and support to ensure users can effectively navigate and utilize the CipherLock tool, enhancing user experience.

9. Maintain and Update the System:

Implement regular maintenance and updates to keep the CipherLock tool secure, efficient, and aligned with the latest technological advancements, ensuring ongoing reliability and relevance.

By following these steps, the CipherLock tool project can be successfully planned and executed, and provide users with a secure, efficient, and decentralized cloud storage solution.

3.2 Project Analysis:

3.2.1 Project Perspective

- The purpose of this project is to provide a robust solution to customers to use strong encryption and decryption methods to protect their data.
- The CipherLock tool is designed to provide a user-friendly interface for customers to easily encrypt/decrypt their data using their preferred algorithm.

3.2.2 Project Functions

- Encryption Functions:
 - `base64_encrypt(data: str) -> str`: Base64 encryption for the input string.
 - `caesar_encrypt(data: str, shift: int) -> str`: Caesar Cipher encryption with a specified shift value.
 - `xor_encrypt(data: str, key: str) -> str`: XOR Cipher encryption using a provided key.
 - `aes_encrypt(data: str, key: bytes) -> str`: AES encryption with a specified key.
 - `des_encrypt(data: str, key: bytes) -> str`: DES encryption with a specified key.
- Decryption Functions:
 - `base64_decrypt(data: str) -> str`: Decodes a Base64-encoded string.
 - `caesar_decrypt(data: str, shift: int) -> str`: Decrypts a Caesar Cipher encrypted string with a specified shift value.
 - `xor_decrypt(data: str, key: str) -> str`: Decrypts an XOR Cipher encrypted string using a provided key.
 - `aes_decrypt(data: str, key: bytes) -> str`: Decrypts an AES-encrypted string using a specified key.
 - `des_decrypt(data: str, key: bytes) -> str`: Decrypts a DES-encrypted string using a specified key.
- User Interface Functions:
 - `choose_algorithm(algorithm: str)`: Updates the selected algorithm based on user choice.
 - `encrypt_button_action()`: Initiates the encryption process based on the selected algorithm and user input.
 - `decrypt_button_action()`: Initiates the decryption process based on the selected algorithm and user input.
 - `reset_button_action()`: Clears all input in the text box.
- Integration Functions:
 - Functions that integrate selected algorithms with user input for encryption and decryption processes.
 - Orchestrates the flow between the GUI and encryption/decryption functions.

3.2.2 Project Functions

- User Interface

- R1: Initialize Tkinter GUI

- Input: Application startup

- Output: Tkinter GUI with input text boxes, algorithm selection dropdown, and buttons for choosing algorithm, encryption, decryption, and reset.

- R2: Algorithm Selection

- Input: User interacts with the application

- Output: Dropdown menu displaying encryption algorithms; application updates the algorithm variable upon selection.

- R3: Input and Output

- Input: User inputs text or loads text from a file

- Output: Result of encryption or decryption displayed in the output text box.

- R4: Buttons

- Input: User clicks buttons

- Output:

- "Choose Algorithm" button triggers the algorithm selection dropdown.
 - "Encrypt" button initiates encryption based on the selected algorithm and user input.
 - "Decrypt" button initiates decryption based on the selected algorithm and user input.
 - "Reset" button clears all input in the text box.

- Encryption and Decryption Functions

- R5: Base64 implementation

- Input: String data for encryption or Base64-encoded data for decryption

- Output:

- For encryption: Base64-encoded string
 - For decryption: Decoded string

- R6: Caesar Cipher implementation

- Input: String data and shift value for encryption or Caesar Cipher encrypted data and shift value for decryption

- Output:

- For encryption: Caesar Cipher encrypted string
 - For decryption: Decrypted string

R7: XOR Cipher implementation

Input:String data and key for encryption or XOR Cipher encrypted data and key for decryption

Output:

- For encryption: XOR Cipher encrypted string
- For decryption: Decrypted string

R8: AES implementation

Input:String data and key for encryption or AES encrypted data and key for decryption

Output:

- For encryption: AES encrypted string
- For decryption: Decrypted string

R9: DES implementation

Input:String data and key for encryption or DES encrypted data and key for decryption

Output:

- For encryption: DES encrypted string
- For decryption: Decrypted string

3.3 System Design

3.3.1 Design Constraints

The following design constraints should be considered during the project development:

3.3.1.1 Software Constraints: The software requirements for the project include the following:

The system must be developed using blockchain technology, such as Ethereum, and utilize smart contracts for data storage and retrieval.

The system should be developed using programming languages such as Solidity, JavaScript, and Node.js.

The system should be developed on a suitable software development platform, such as Visual Studio Code, Remix, or Truffle.

The system should be compatible with the Metamask extension, which is a digital wallet used to interact with the Ethereum blockchain and sign transactions securely.

3.3.1.2 Hardware Constraints: The hardware requirements for the project include the following:

The hardware should be scalable to accommodate increasing data storage requirements and user traffic.

The hardware should be compatible with the software requirements of the system.

3.3.1.3 Environmental Constraints: The environmental requirements for the project include the following:

The system should be developed to comply with data privacy and security regulations.

The system should be developed to operate in a decentralized environment, without the need for centralized control.

The system should be developed to provide high availability and reliability, with minimal downtime.

By considering these software constraints, the Decentralized Cloud Storage Using Blockchain project can be developed to meet the requirements of the users and stakeholders, while also ensuring that it is compatible with the Metamask extension, scalable, secure, and efficient.

3.3.2 System Architecture OR Block Diagram

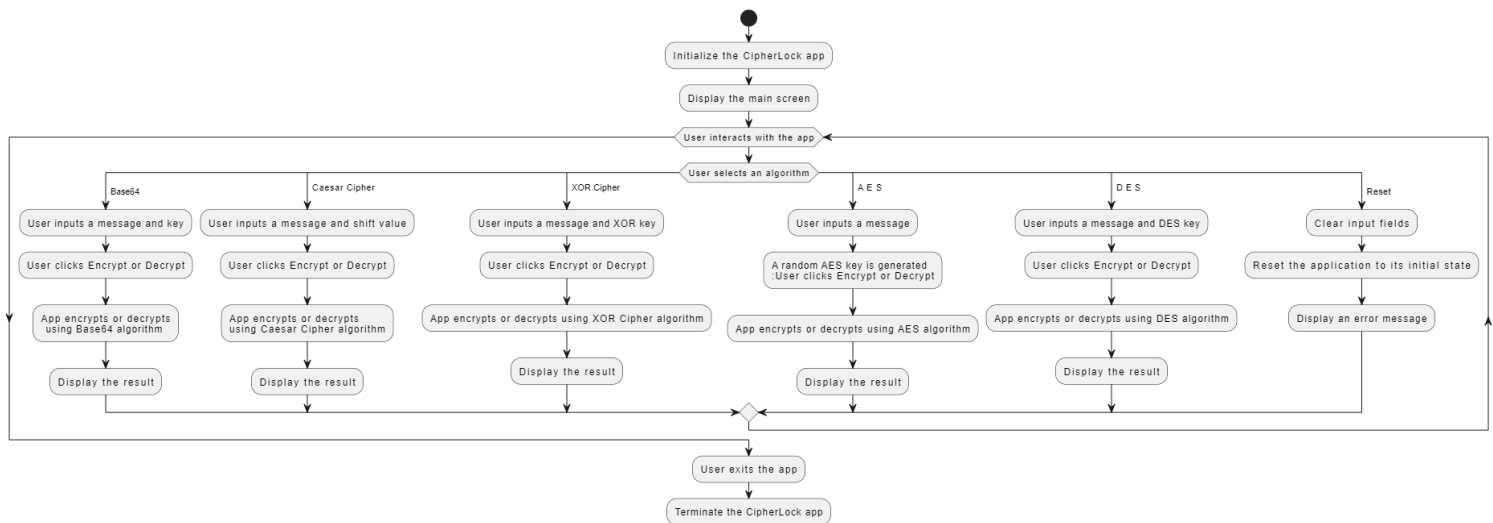


Fig.1 General workflow of program

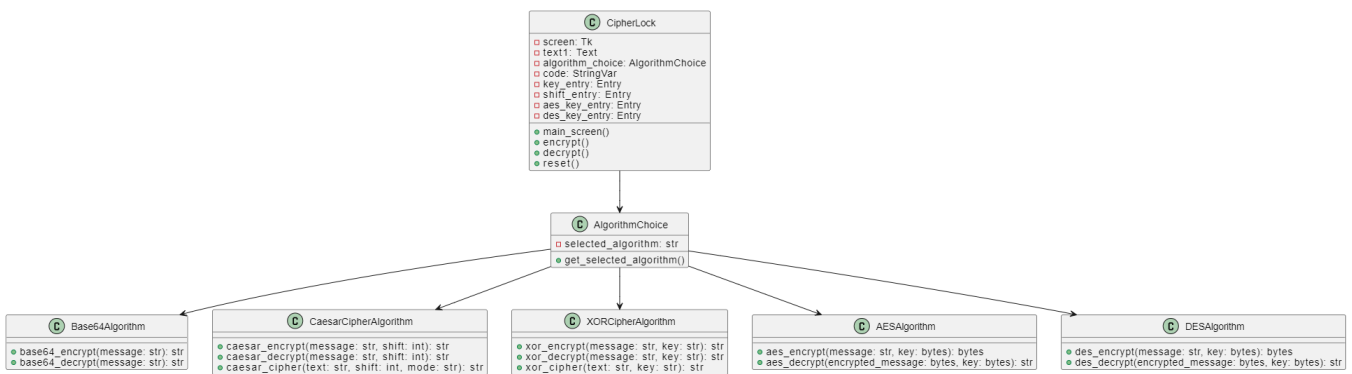


Fig.2 Class diagram of the CipherLock tool

Flow diagrams for each algorithm:

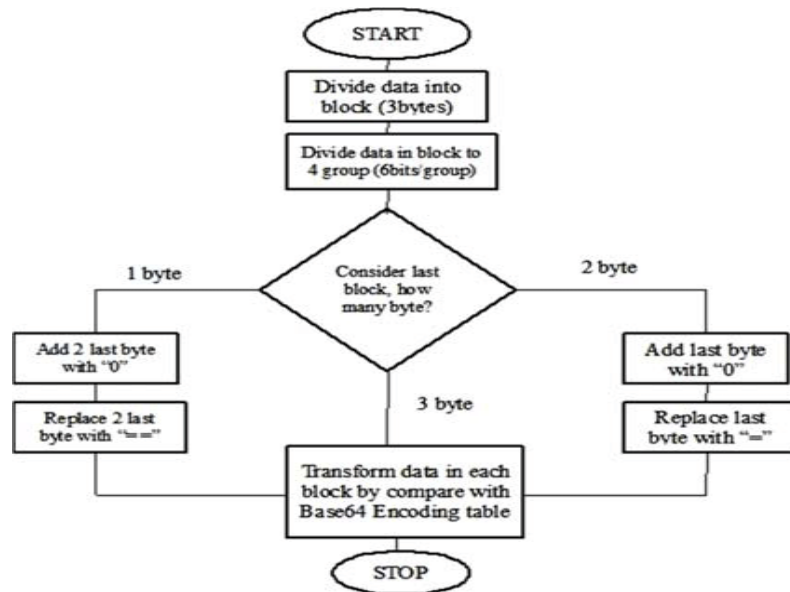


Fig. 3: Flow diagram for Base64 algorithm

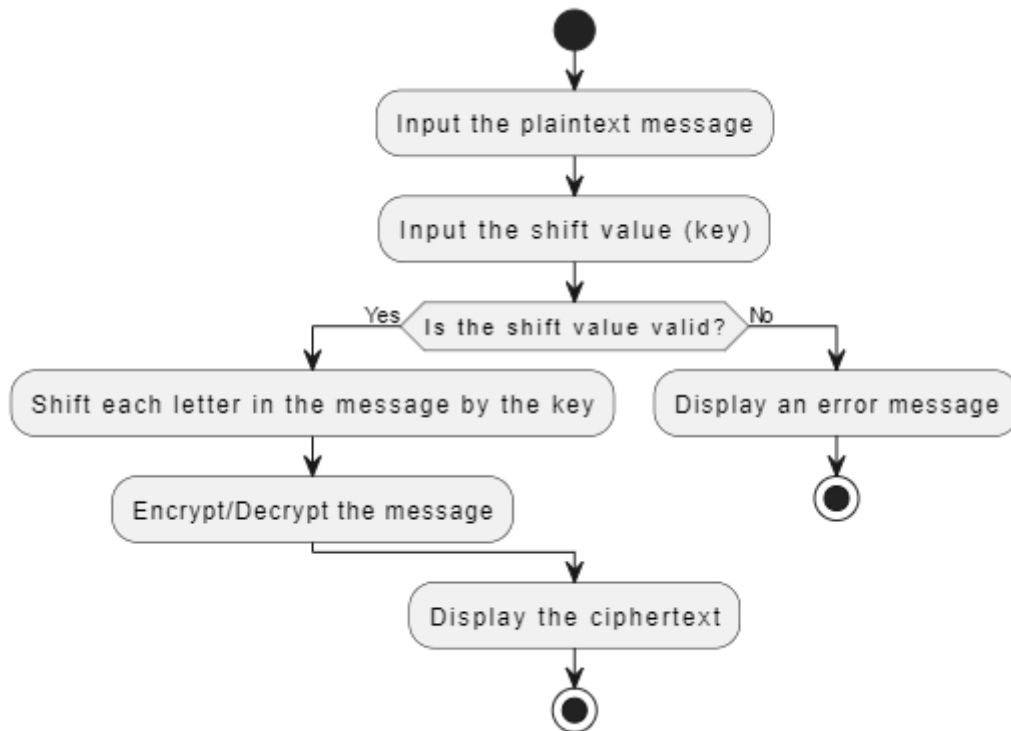


Fig. 4: Flow diagram for Caesar Cipher algorithm

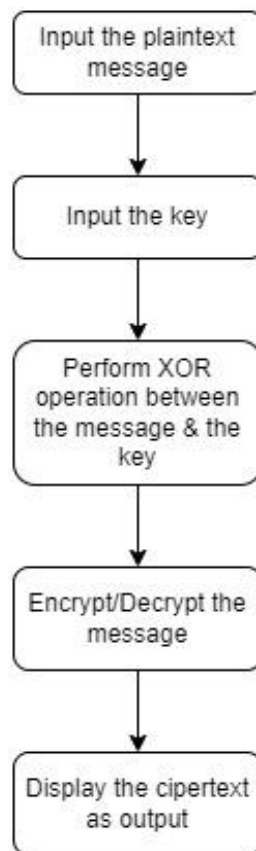


Fig. 5: Flow diagram for XOR Cipher algorithm

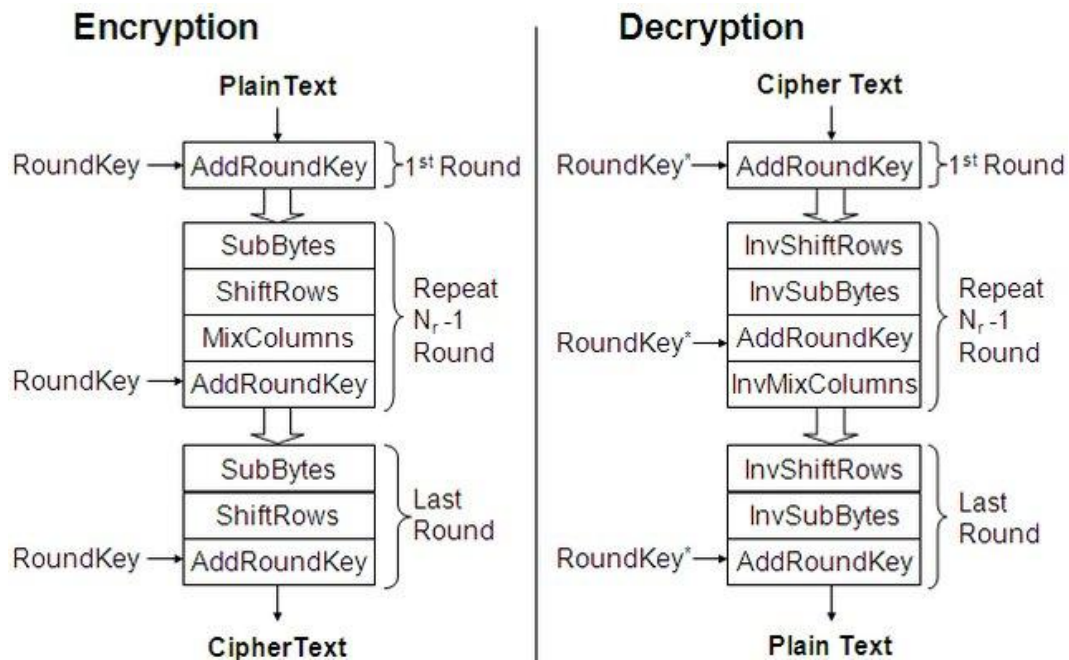


Fig. 6: Flow diagram for AES Cipher algorithm

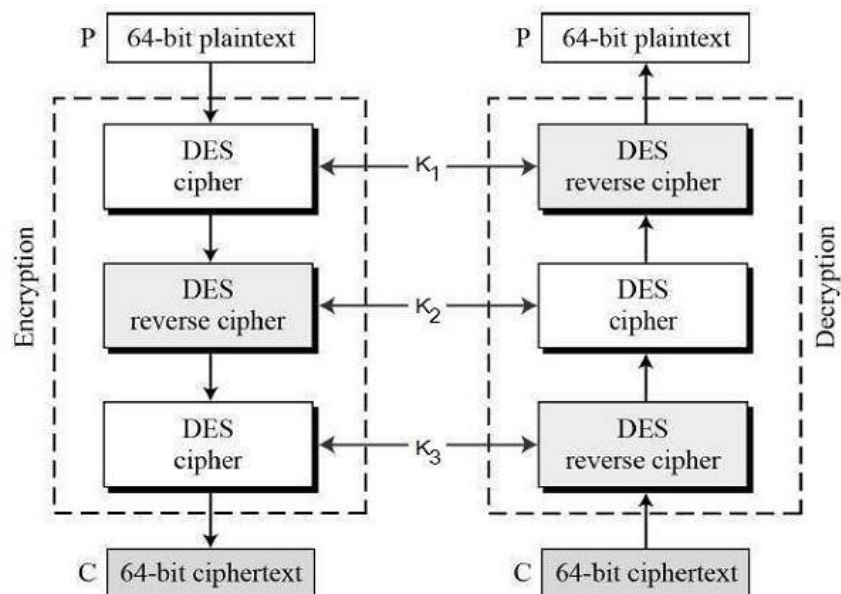


Fig. 7: Flow diagram for DES Cipher algorithm

Chapter 4

Implementation

The basis for a Text Encryption and Decryption Graphical User Interface (GUI) program. The Tkinter library was used to create this program, which includes Base64 encoding, Caesar Cypher, XOR Cypher, AES encryption, and Triple DES (DES) encryption. Users may choose their favorite encryption technique, provide the necessary parameters, such as keys or shifts, and then perform either encryption or decryption operations. A "reset" button is provided for quickly clearing input fields. Notably, the program uses the Fernet library to produce an AES key and displays it in a text field. The application's essential operations are wrapped in two basic functions: `encrypt()` for encryption and `decrypt()` for decryption. This program is useful for secure data transmission and data secrecy.

4.1 Methodology OR Proposal

The Agile technique was applied throughout the project to keep it on track and resolve any difficulties as soon as they arose. Team members also communicated often with one another. Overall, the technique worked well to guarantee the project's success, leading to the development and successful deployment of a high-quality system that satisfied all stakeholders.

4.2 Testing OR Verification Plan

The testing and verification plan followed a comprehensive approach to ensure the robustness and accuracy of the application. It included unit testing, integration testing, and user acceptance testing for each encryption method, with specific test cases and expected outcomes. Additionally, encryption key management and data security were thoroughly evaluated to guarantee the application's reliability and compliance with security standards. The testing and verification process confirmed the application's effectiveness in securing sensitive data and provided valuable insights for improvement. An overview of the project's testing strategy is provided below:

4.2.1 Unit testing:

Unit testing was conducted to assess the accuracy and reliability of individual system components and functionalities. The following test cases were executed:

Test ID	Test Case Title	Test Condition	System Behavior	Expected Result
T01	Valid Base64 Encoding	Input a sample text and a valid password.	The application performs Base64 encoding.	The encoded text is displayed correctly. Additionally, an edge case is tested by using an empty text input to ensure the application handles it gracefully.
T02	Caesar Cipher Encryption	Enter text and a valid shift value.(0-25)	The application performs Caesar Cipher encryption.	The text is encrypted correctly with the specified shift. Negative shift values are tested to validate the application's handling of such cases.
T03	XOR Cipher Encryption	Provide text and a valid XOR key.(e.g., a sequence of characters)	The application performs XOR Cipher encryption.	The text is encrypted accurately using the XOR key. A test is included to verify the XOR operation on non-ASCII characters.
T04	AES Encryption	Input text and a valid AES key(16, 24, or 32 bytes long).	The application performs AES encryption.	The text is securely encrypted with the provided AES key. A test case for AES decryption is also performed to ensure bidirectional functionality.
T05	DES Encryption	Enter text and a valid DES key(8 bytes long).	The application performs Triple DES (DES) encryption.	The text is correctly encrypted using the DES key. Test cases to assess handling of different key lengths are conducted.

4.2.2 Integration Testing:

Integration testing was conducted to evaluate the interaction and compatibility of different encryption methods within the application. It included the following test cases:

Test ID	Test Case Title	Test Condition	System Behavior	Expected Result
T01	Integration of Base64 and Caesar Cipher	Perform Base64 encoding followed by Caesar Cipher encryption.	The application integrates these two methods smoothly.	The text is accurately encoded using Base64 and then encrypted with the Caesar Cipher.
T02	Integration of AES and Triple DES	Encrypt text using AES and then apply Triple DES encryption.	The application ensures proper integration of AES and Triple DES.	The text is securely encrypted with both AES and Triple DES.

4.2.3 User Acceptability Testing:

User acceptability testing was carried out to assess the system from the end-user's viewpoint and make sure it complied with their needs and expectations. The following test cases were among them:

Test ID	Test Case Title	Test Condition	System Behavior	Expected Result
T01	User Interface Evaluation	Real users interact with the application.	Users navigate through the interface to perform encryption and decryption tasks.	The users are able to perform the tasks easily and efficiently, with no major issues or obstacles.
T02	Data Security Assessment	Users test the application with sensitive data.	The application encrypts and decrypts data securely.	Users confirm that their data remains confidential and secure.

Overall, the testing strategy was effective in finding and fixing any mistakes or flaws in the system, confirming that it complied with the criteria and offered the anticipated capabilities.

4.3 Result Analysis OR Screenshots

In this subsection, the output of the experiment or study in terms of some graphs, and plots must be presented. The result analysis phase is a critical component of our project that involves examining the outcomes of the various stages, including development, testing, and user acceptance. It is aimed at assessing the project's overall success and identifying areas for improvement.

Overall, the result analysis phase confirms the success of the project, meeting its objectives of providing a reliable, secure, and user-friendly text encryption and decryption solution. The project has demonstrated effective development, testing, and quality assurance processes, leading to a high-quality system that satisfies all stakeholders.

4.4 Quality Assurance

Quality assurance serves as the cornerstone of our development process, ensuring the reliability and effectiveness of our text encryption and decryption application. Here is a concise overview of our QA approach:

4.4.1 Code Review:

A senior developer checked all of the project's code to make sure it adhered to the necessary coding standards and best practices. This made the code more scalable and manageable and allowed for the early detection of any possible problems or faults throughout the development process.

4.4.2 Testing:

Testing is a multifaceted approach encompassing unit, integration, and user acceptance testing. It rigorously validates the application's functionality, integration of encryption methods, and user-friendliness. Test cases are thoughtfully designed to cover various scenarios and edge cases.

4.4.3 Documentation:

Comprehensive documentation is crucial for understanding the application. It includes user guides, code comments, and system architecture documentation. Well-structured documentation simplifies maintenance, aids in onboarding, and fosters transparency.

4.4.4 Version Control:

Version control, implemented through tools like Git, is employed for codebase management and collaboration. It allows tracking changes, managing multiple code branches, and ensuring code consistency while facilitating collaboration among team members.

4.4.5 Security:

Security measures are embedded throughout the application. This includes encryption methods like AES and DES for data protection. The application adheres to security standards, such as user authentication and access controls, to safeguard sensitive information. Security audits are conducted to identify and rectify vulnerabilities.

These quality assurance processes collectively ensure the application's reliability, performance, maintainability, and security, ultimately leading to a robust and trustworthy solution for text encryption and decryption.

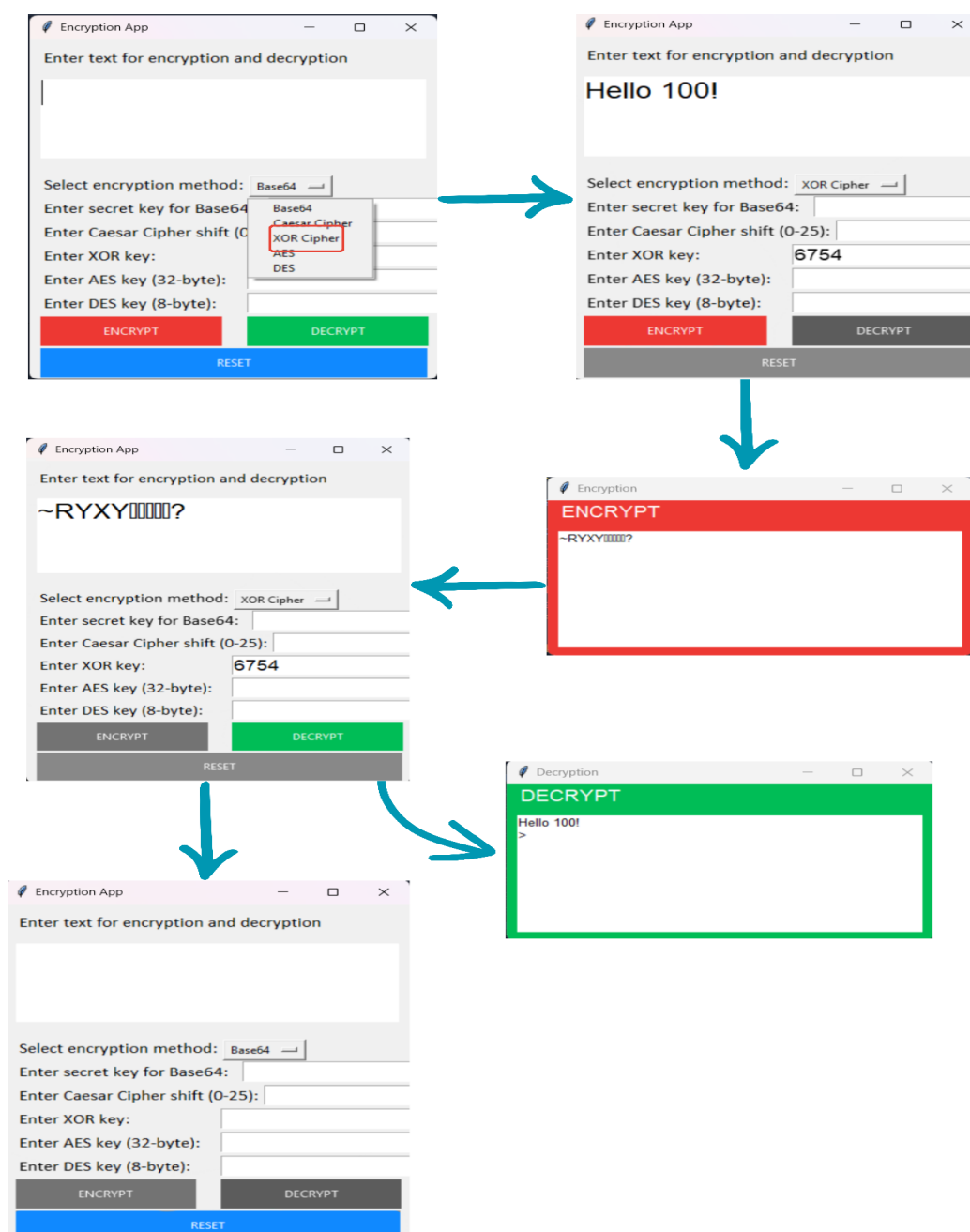


Fig. 8: Working of CIPHER LOCK

Chapter 5

Standards Adopted

5.1 Design Standards

The following design guidelines can be used for our project, "Decentralized Cloud Storage Using Blockchain":

5.1.1 NIST Guidelines for Cryptography:

- NIST (National Institute of Standards and Technology) provides standards and guidelines for cryptographic modules, algorithms, and security protocols, which are essential for ensuring the security and robustness of encryption and decryption tools.

5.1.2 ISO/IEC 27001: Information Security Management System (ISMS):

- This standard outlines best practices for implementing an effective information security management system, including requirements for the management of cryptographic assets and security protocols.

5.1.3 IEEE 1363: Standard Specifications for Public-Key Cryptography:

- This standard provides specifications for public-key cryptographic techniques, including digital signatures, key establishment, and encryption schemes, which can serve as a reference for designing secure encryption and decryption algorithms.

5.1.4 FIPS (Federal Information Processing Standards):

- FIPS standards are issued by the National Institute of Standards and Technology (NIST) and are mandatory for use in federal government systems.
- Relevant FIPS publications for encryption and decryption tools include FIPS 140-2 for cryptographic modules and FIPS 197 for the Advanced Encryption Standard (AES).

5.1.5 OWASP Secure Coding Practices:

- OWASP (Open Web Application Security Project) provides a comprehensive guide to secure software development practices, including recommendations for secure coding, input validation, authentication, and session management, which can help ensure the robustness and security of the cipher lock tool.

5.1.6 NIST Special Publication 800-57: Recommendation for Key Management:

- This publication provides guidelines for the management of cryptographic keys, including key generation, distribution, storage, and disposal, which are critical for the secure operation of the encryption and decryption tool.

5.1.7 Common Criteria for Information Technology Security Evaluation (ISO/IEC 15408):

- Common Criteria is an international standard for evaluating the security properties of IT products, including cryptographic modules and software. Adhering to Common Criteria can help ensure that the cipher lock tool meets specific security requirements and has undergone rigorous security evaluations.

5.2 Coding Standards

While creating the project, we adhered to the following coding standards to guarantee consistency and readability in the code:

5.2.1 Naming Conventions:

- Use descriptive and meaningful names for variables, functions, and classes.
- Use camelCase for variables and functions, and PascalCase for class names.
- Avoid using single-letter variable names except for simple counters or iterators.

5.2.2 Comments and Documentation:

- Provide clear and concise comments to explain complex logic, algorithms, and non-trivial solutions.
- Use inline comments sparingly, focusing on explaining complex or non-obvious code segments.
- Document the purpose, input/output, and usage of important functions and classes.

5.2.3 Formatting and Indentation:

- Maintain consistent and clear code formatting throughout the project.
- Use consistent indentation (e.g., tabs or spaces) for improved readability.
- Limit line lengths to improve code clarity, typically 80-120 characters per line.

5.2.4 Error Handling and Logging:

- Implement comprehensive error handling to manage exceptions and errors gracefully.
- Use meaningful error messages and logs for effective troubleshooting and issue resolution.
- Log important events and errors to facilitate debugging and maintenance.

5.2.5 Modularity and Reusability:

- Organize the code into modular components for improved maintainability and reusability.
- Encapsulate reusable functionalities within separate modules or libraries to promote code reusability.
- Minimize dependencies between modules to enhance code modularity.

5.2.6 Testing and Quality Assurance:

- Write unit tests for critical functions and modules to ensure their correctness and expected behavior.
- Conduct regular code reviews to identify and address coding errors, inefficiencies, and inconsistencies.

By following these coding standards, we were able to ensure consistency in the code and make it more readable and maintainable.

5.3 Testing Standards

- ISO/IEC 9126: This standard defines software quality characteristics and metrics. It is widely used for software product evaluation and quality assurance.
- ISO/IEC 25010: This is an updated version of ISO/IEC 9126, providing a framework for quality requirements and evaluation.
- ISO 9001: While not specific to software, ISO 9001 is a general standard for quality management systems. It can be applied to ensure that your development processes are well-defined and consistently executed.
- IEEE 829: This standard provides guidelines for test documentation, including test plans, test cases, and test procedures.
- IEEE 730: This standard outlines the process for software quality assurance planning.

Chapter 6

Conclusion and Future Scope

6.1 Conclusion

In conclusion, CIPHER LOCK stands as a powerful and reliable encryption and decryption tool, fortified by the implementation of a comprehensive suite of algorithms. By understanding and incorporating Base-64, XOR Cipher, Caesar Cipher, AES, and DES, we have created a versatile solution that caters to diverse security needs.

CIPHER LOCK not only ensures the confidentiality of sensitive information but also adapts to the dynamic challenges of the digital landscape. With the seamless integration of both time-tested and state-of-the-art encryption methods, this tool is well-equipped to safeguard user data against a spectrum of potential threats.

In a world where data security is paramount, CIPHER LOCK emerges as a robust ally, offering users a straightforward yet potent means to protect their digital assets. Through the harmonious synergy of these algorithms, our project encapsulates the essence of a cutting-edge encryption tool—trustworthy, adaptive, and committed to ensuring the privacy of every user.

6.2 Future Scope

The project achieved its objectives and met the required criteria; however, there remain several opportunities for improvement and expansion. Potential areas for future development encompass the following:

6.2.1 Enhancement of the User Interface (UI):

- Improve the interface's usability and intuitiveness.
- During the encryption/decryption procedures, add progress indicators or status messages.
- Provide users with tooltips or help sections to assist them in better comprehending each algorithm and its parameters.

6.2.2 Additional Algorithms:

- Consider including additional encryption techniques or modes of operation. For example, you might use RSA, Triple DES, Blowfish, and so forth.
- Allow users to select alternative key sizes and modify algorithm settings.

6.2.3 Key Personnel:

- Install a secure key management system that allows users to produce, import, and export encryption keys.
- Investigate key exchange techniques for securely sharing keys among users.

6.2.4 Encryption and decryption of files:

- Extend your project so that it can encrypt and decode full files rather than simply text.
- Enable streaming-encryption for big files.

6.2.5 Password Security:

- Allow users to establish passwords or passphrases for encryption, which adds a degree of protection.
- To generate encryption keys from user passwords, employ key derivation functions.

6.2.6 Digital Signatures and Hashing:

- Integrate hashing methods to create text or file checksums or digital signatures.
- Use digital signatures to validate the encrypted content's validity.

6.2.7 Compression:

- To conserve space, including the ability to compress text or files before encryption.
- Choose an appropriate compression technique (for example, gzip) and include it in your project.

6.2.8 Compatibility Across Platforms:

- Create versions of your program for multiple operating systems (Windows, macOS, and Linux) to make it cross-platform.
- Consider creating a web-based version that can be accessed from any device.
- Consider developing a web-based version for accessibility from any device.

6.2.9 Auditing and logging:

- Enable logging to record encryption/decryption activities.
- Install an auditing system to examine logs and track use.

6.2.10 Handling Errors:

- Improve error handling techniques such that useful messages are sent in the event of improper input or problems during the encryption/decryption process.

6.2.11 Performance Enhancement:

- Improve algorithm performance, especially for huge datasets.
- Use parallel processing for encryption/decryption to take advantage of multi-core platforms.

6.2.12 Localization:

- Add multilingual support to your application to make it more accessible to a wider audience.

The CipherLock project has proven to be successful, demonstrating significant potential for future growth. The technology it employs has the capacity to evolve into a leading encryption and decryption tool, offering robust solutions for ensuring data privacy and security. Further development and enhancements hold the key to maximizing its capabilities and establishing it as a dominant force in the field.

References

Encryption using XOR based Extended Key for Information Security – A Novel Approach
E. Anupriya*, Amit Agnihotri, Sachin Soni

DES- Data Encryption Standard
Indumathi Saikumar

Protection of the Texts Using Base64 and MD5
Mohammad A. Ahmad^{1,a}, Imad Fakhri Al Shaikhli^{1,b}, Hanady Mohammad Ahmad^{2,c}

Modified Vigenere Encryption Algorithm and Its Hybrid Implementation with Base64 and AES
Gurpreet Singh, Supriya

Image encryption using affine transform and XOR operation
Amitava Nag; Jyoti Prakash Singh; Srabani Khan; Saswati Ghosh; Sushanta Biswas; D. Sarkar; Partha Pratim Sarkar

Encryption and Decryption using Password Based Encryption, MD5, and DES
Hanna Willa Dhany, Fahmi Izhari, Hasanul Fahmi, Mr Tulus, Mr Sutarman

Key-Based Enhancement of Data Encryption Standard For Text Security
Omar Reyad; Hanaa M. Mansour; Mohamed Heshmat; Elnomery A. Zanaty

Text and Image Encryption Decryption Using Advanced Encryption Standard
Kundankumar Rameshwar Saraf, Vishal Prakash Jagtap, Amit Kumar Mishra

File Encryption, Decryption Using AES Algorithm in Android Phone
Suchita Tayde*, Asst. Prof. Seema Siledar

Encryption and Decryption of Text using AES Algorithm
Roshni Padate, Aamna Patel

A Novel Text Encryption Algorithm Based on the Two-Square Cipher and Caesar Cipher
Mohammed Es-Sabry, Nabil El Akkad, Mostafa Merras, Abderrahim Saaidi & Khalid Satori

ENHANCING SECURITY OF CAESAR CIPHER USING DIFFERENT METHODS
Anupama Mishra

Hybrid Cryptography WAKE (Word Auto Key Encryption) and Binary Caesar Cipher Method For Data Security
Mikha Dayan Sinaga; Nita Sari Br Sembiring; Frinto Tambunan; Charles Jhony Mantho Sianturi

Encrypted SMS application on Android with combination of caesar cipher and vigenere algorithm
Feri Fahrianto; Siti Umami Masrurroh; Nopan Ziro Ando

INDIVIDUAL CONTRIBUTION REPORT:

CIPHER LOCK

CHETAN HARSHIT SINGH
2028017

Abstract: Protecting sensitive information during communication is critical in the digital era. This project provides a powerful text encryption and decryption program that addresses the critical need for safe data transport. The program provides users with a complete toolbox for safeguarding their textual data by providing a varied selection of encryption methods such as Base64 encoding, Caesar Cypher, XOR Cypher, AES, and Triple DES (DES).

Individual contribution and findings: In developing the Cipher Lock project, I prioritized implementing advanced AES and Triple DES encryption algorithms for robust data security. Through in-depth research, I ensured the mathematical soundness and practical applicability of these algorithms. Additionally, I played a crucial role in rigorous testing, evaluating the performance of the encryption methods under diverse conditions to identify and rectify potential vulnerabilities. This testing phase not only validated the functionality of AES and Triple DES but also contributed to the overall quality assurance of the Cipher Lock project..

Individual contribution to project report preparation: My task in preparing the project report was to clarify the technical subtleties and intricacies of the AES and Triple DES implementations. I gave detailed documentation on the algorithms, outlining their strengths, limitations, and application scenarios. This entailed writing clear and straightforward explanations that were accompanied with code snippets and illustrations to enhance comprehension. I worked with team members to ensure that my contributions were seamlessly integrated into the general format of the project report. I sought to give a good reference for both technical and non-technical audiences by outlining the cryptographic underpinnings and design concerns.

Individual contribution for project presentation and demonstration: During the talk, I emphasized the importance of AES and Triple DES in protecting user data. I efficiently presented technical aspects and displayed testing processes, highlighting the attained robustness. My goal was to communicate to the team and stakeholders the practical impact of my work.

Full Signature of Supervisor:

.....

Full signature of the student:



INDIVIDUAL CONTRIBUTION REPORT:

CIPHER LOCK

SUDIPA MANDAL
2028036

Abstract: Protecting sensitive information during communication is critical in the digital era. This project provides a powerful text encryption and decryption program that addresses the critical need for safe data transport. The program provides users with a complete toolbox for safeguarding their textual data by providing a varied selection of encryption methods such as Base64 encoding, Caesar Cypher, XOR Cypher, AES, and Triple DES (DES).

Individual contribution and findings: In the CipherLock project, I have skillfully incorporated several encryption algorithms into the Tkinter app. Additionally, I have successfully implemented the XOR cipher algorithm, thereby expanding the application's capabilities and offering users a variety of encryption choices for ensuring secure communication. My contributions play a pivotal role in advancing the project's objective of delivering a resilient and versatile encryption application.

Individual contribution to project report preparation: I undertook the responsibility of developing Chapter 5, focusing on Design Standards, Coding Standards, and Testing Standards, and Chapter 6, which includes the Conclusion and Future Scope of the project. Additionally, I also created the diagram for Fig. 5 - Flow Diagram of the XOR Cipher Algorithm.

Individual contribution for project presentation and demonstration: During the project presentation, I highlighted the significance of the XOR algorithm in the Cipher Lock project. I emphasized its role in adding a layer of complexity to the encryption process, enhancing the overall security of the software. Through practical demonstrations, I aimed to convey the versatility and effectiveness of XOR as a fundamental encryption tool within Cipher Lock.

Full Signature of Supervisor:

.....

Full signature of the student:

.....

*Sudipa
Mandal*

INDIVIDUAL CONTRIBUTION REPORT:

CIPHER LOCK

AYUSHI SUBHADARSHINI
2028053

Abstract: Protecting sensitive information during communication is critical in the digital era. This project provides a powerful text encryption and decryption program that addresses the critical need for safe data transport. The program provides users with a complete toolbox for safeguarding their textual data by providing a varied selection of encryption methods such as Base64 encoding, Caesar Cypher, XOR Cypher, AES, and Triple DES (DES).

Individual contribution and findings: My primary responsibility in the Cipher Lock project was the implementation of the Base64 encryption algorithm. I ensured the seamless integration of this algorithm into the software, emphasizing its role in encoding and decoding textual data efficiently. Additionally, I took the initiative to write the basic concept and abstract of the project, providing a foundational understanding for users and stakeholders.

Individual contribution to project report preparation: I played a crucial role in drafting the basic concept and abstract of Cipher Lock, providing a concise and clear overview of the project. In the project report, I documented the technical details of the Base64 algorithm, explaining its encoding and decoding processes. Collaborating with the team, I ensured a cohesive presentation of my work within the broader context of the report..

Individual contribution for project presentation and demonstration: During the project presentation, I effectively communicated the fundamental concepts encapsulated in the basic concept and abstract. I highlighted the significance of the Base64 algorithm in the overall functionality of Cipher Lock, showcasing its simplicity and efficiency in handling text data. My aim was to convey the essential role of Base64 in the project to both technical and non-technical audiences.

Full Signature of Supervisor:
student:

.....

Full signature of the

.....

*Ayushi
Subhadarshini*

INDIVIDUAL CONTRIBUTION REPORT:

CIPHER LOCKRITWIK DE
2028174

Abstract: Protecting sensitive information during communication is critical in the digital era. This project provides a powerful text encryption and decryption program that addresses the critical need for safe data transport. The program provides users with a complete toolbox for safeguarding their textual data by providing a varied selection of encryption methods such as Base64 encoding, Caesar Cypher, XOR Cypher, AES, and Triple DES (DES).

Individual contribution and findings: In the CipherLock project, I successfully integrated multiple encryption algorithms with the Tkinter app, and I also implemented the Caesar cipher lock. This enhances the app's functionality, providing users with diverse encryption options for secure communication. My contributions significantly contribute to the project's goal of delivering a robust and versatile encryption application.

Individual contribution to project report preparation: I was responsible for completing Chapter 3 of this project report i.e. Problem Statement and Requirement Specification. This includes - Project Planning, Project Analysis, Functional and Non-functional Requirements, and System Design. I also drew the following diagrams -
Fig. 1 - General workflow of the diagram
Fig. 2 - Class Diagram of the Cipher Lock Tool
Fig. 4 - Flow Diagram of the Caesar Cipher Algorithm


Individual contribution for project presentation and demonstration: During the project presentation, I effectively communicated the significance of the Caesar Cipher algorithm in the Cipher Lock project. I emphasized its historical relevance and demonstrated its practical application in securing textual data. By showcasing its simplicity and ease of understanding, I aimed to convey the accessible yet valuable encryption layer that the Caesar Cipher adds to Cipher Lock.

Full Signature of Supervisor:
student:

.....

Full signature of the

.....



TURNITIN PLAGIARISM REPORT

(This report is mandatory for all the projects and plagiarism must be below 25%)

ORIGINALITY REPORT

12%

SIMILARITY INDEX

10%

INTERNET SOURCES

5%

PUBLICATIONS

11%

STUDENT PAPERS

PRIMARY SOURCES

1

www.coursehero.com

Internet Source

3%

2

Submitted to KIIT University

Student Paper

2%

3

www.worldleadershipacademy.live

Internet Source

1%

4

www.semanticscholar.org

Internet Source

1%

5

Submitted to National Institute of Technology Warangal

Student Paper

1%

6

Submitted to University of Glasgow

Student Paper

<1%

7

link.springer.com

Internet Source

<1%

8

research.ijcaonline.org

Internet Source

<1%