

ECOMMERCE STORE SALES DASHBOARD

Month

- ☐ January
- ☐ February
- ☐ March
- ☐ April
- ☐ May
- ☐ June
- ☐ July
- ☐ August
- ☐ September
- ☐ October
- ☐ November
- ☐ December

State

All

Payment Method

All

Year

2018

Sales

438K

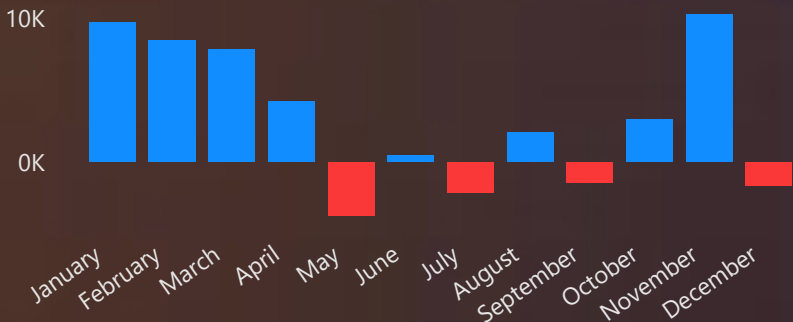
Profit

37K

Monthly Sales



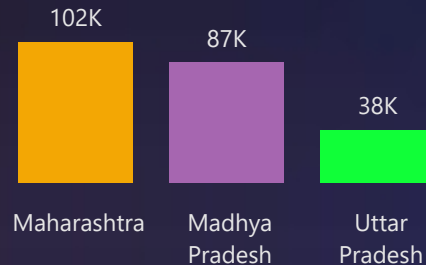
Monthly Profit



Sales and Profit by State



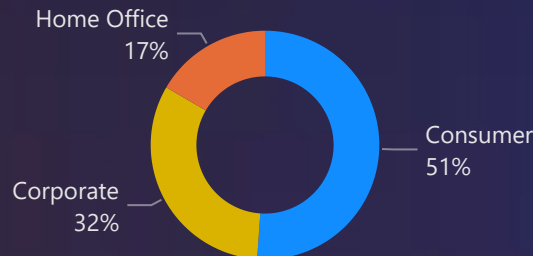
Sales of Top 5 States



Sales by Category



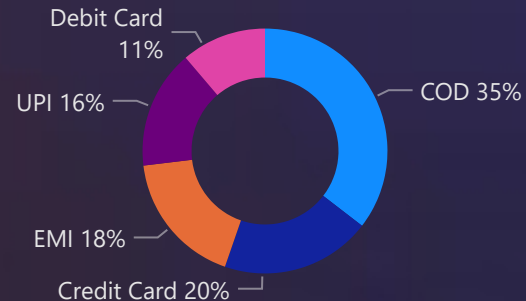
Sales by Segment



Sales by Sub Category (Top 3)



Payment Mode



ECOMMERCE STORE SALES FORECAST - 15 Days Forecast

