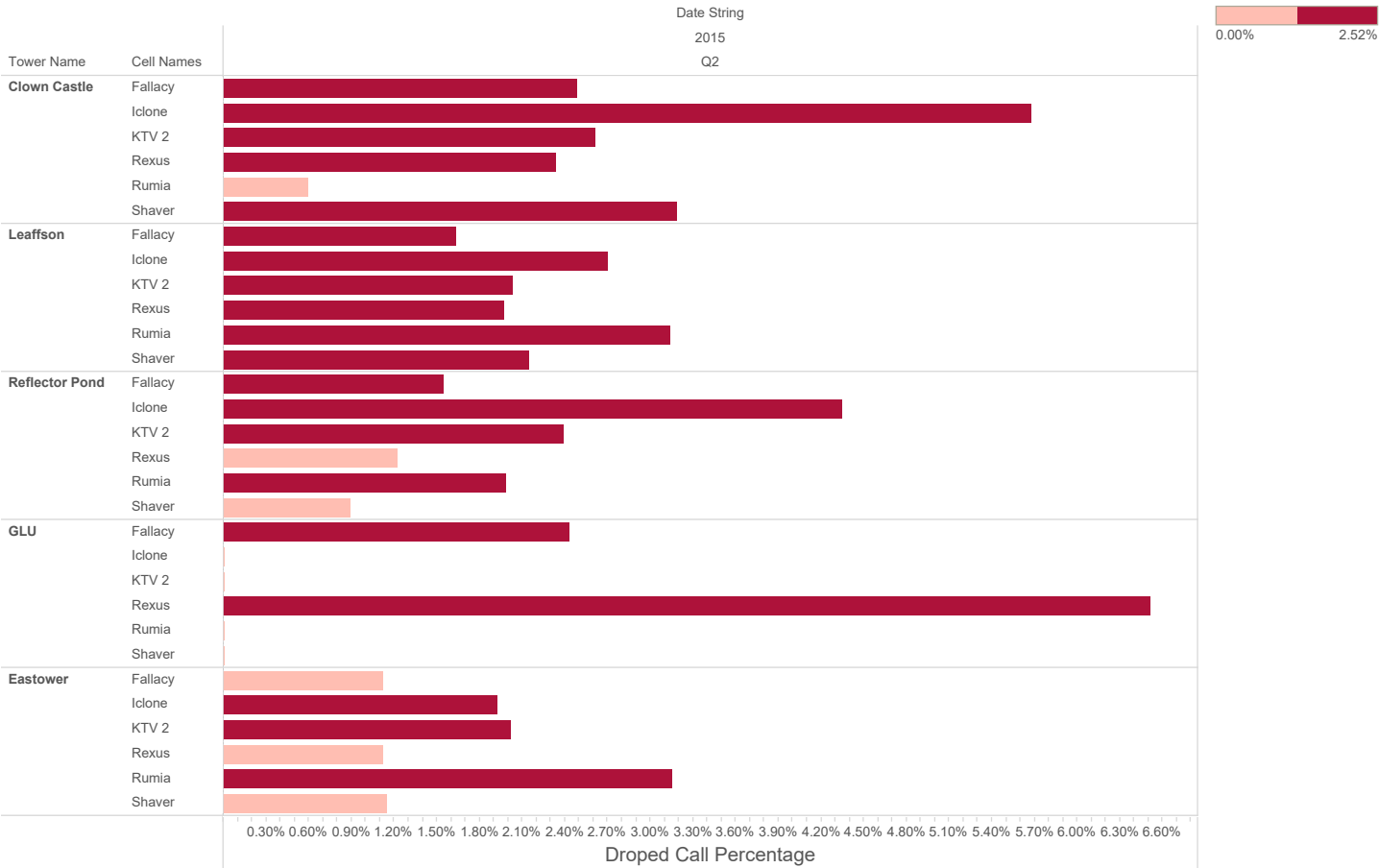
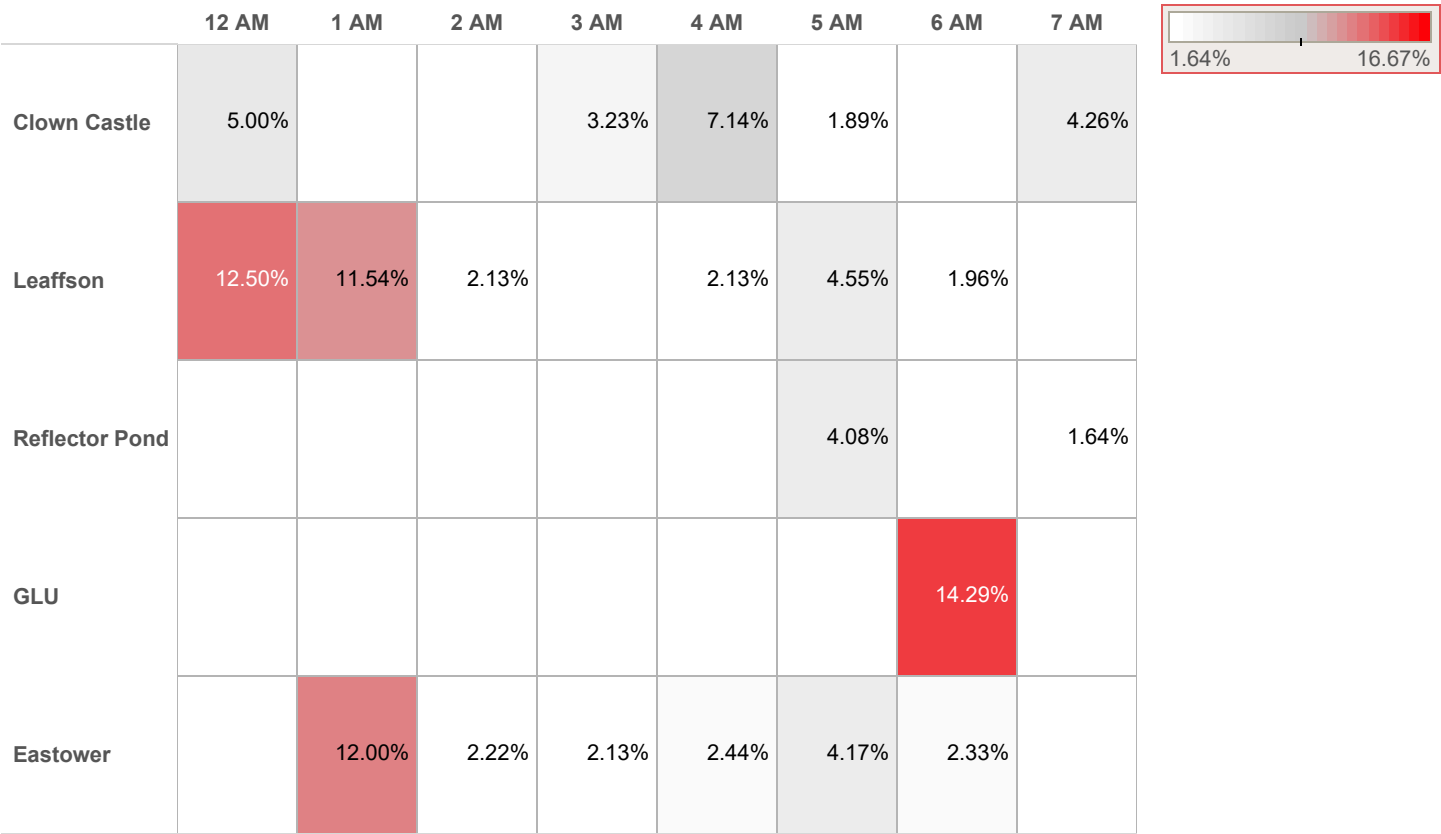


Dropped Calls by Tower: Overall Percentage

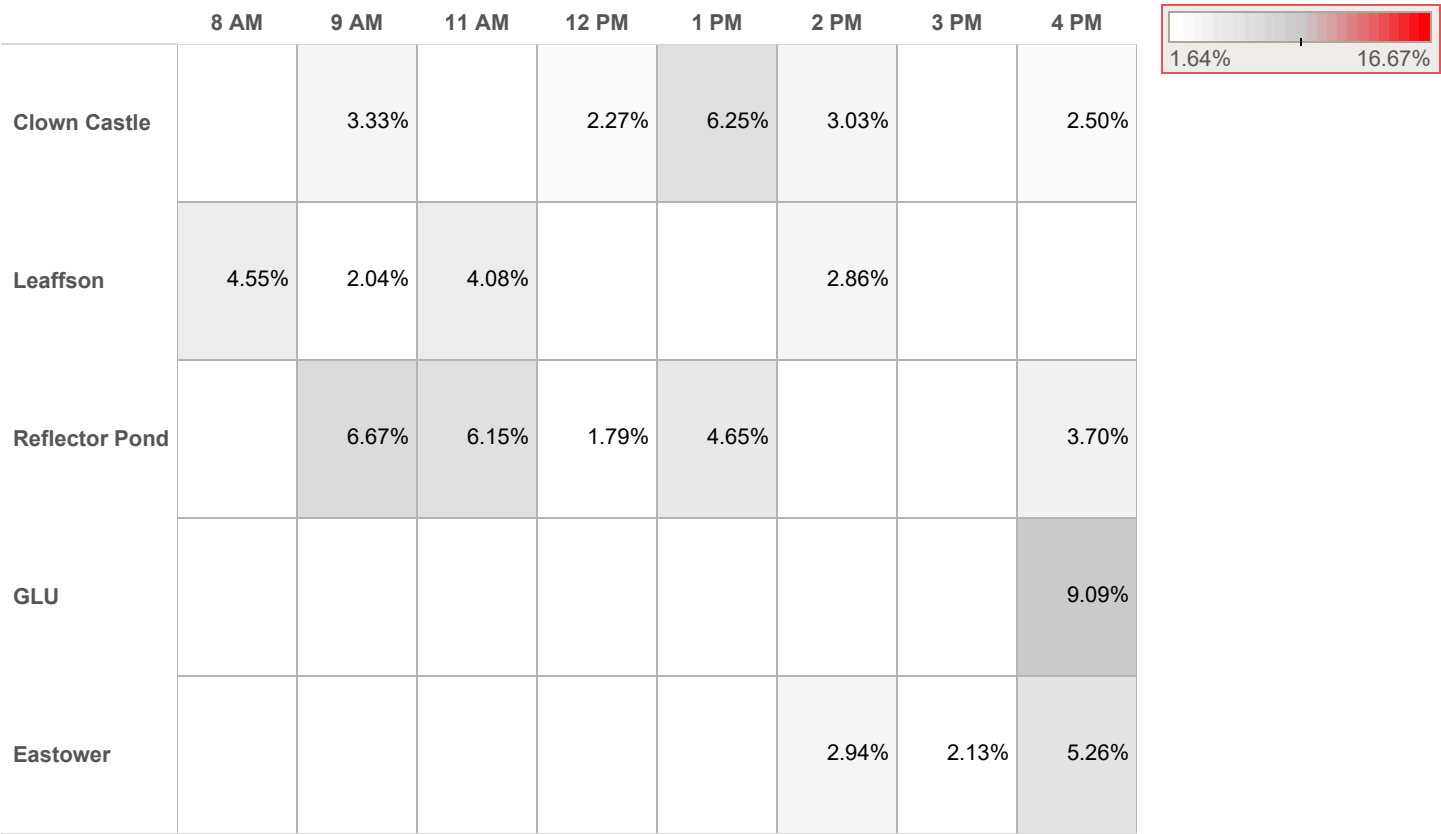


Dropped Call Percentage by Tower: Hourly Detail



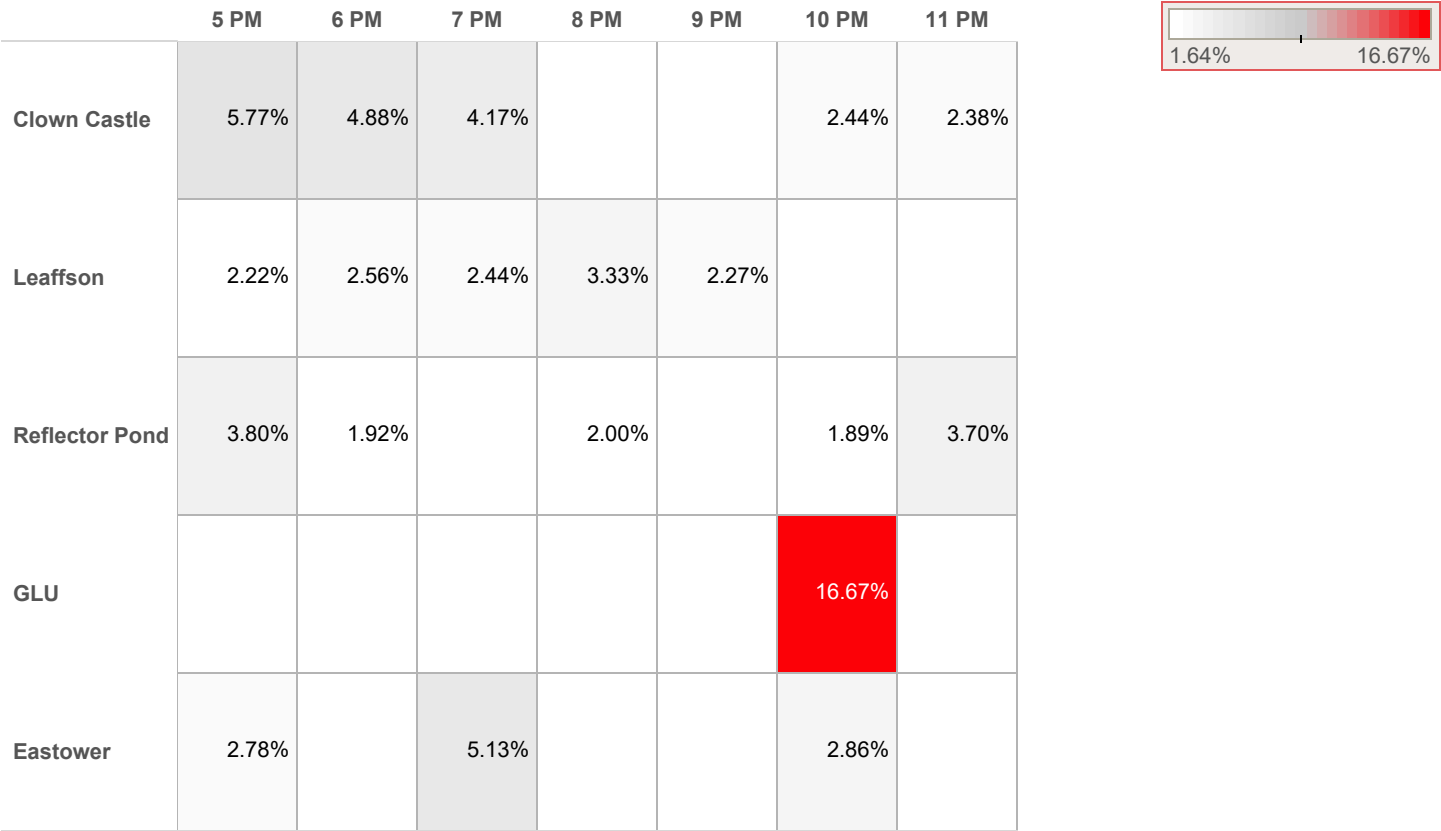
Dropped Call Percentage (color) broken down by Date String Hour vs. Tower Name. The view is filtered on Dropped Call Percentage and Date String Hour. The Dropped Call Percentage filter ranges from 0.10% to 16.67%. The Date String Hour filter has multiple members selected.

Dropped Call Percentage by Tower: Hourly Detail



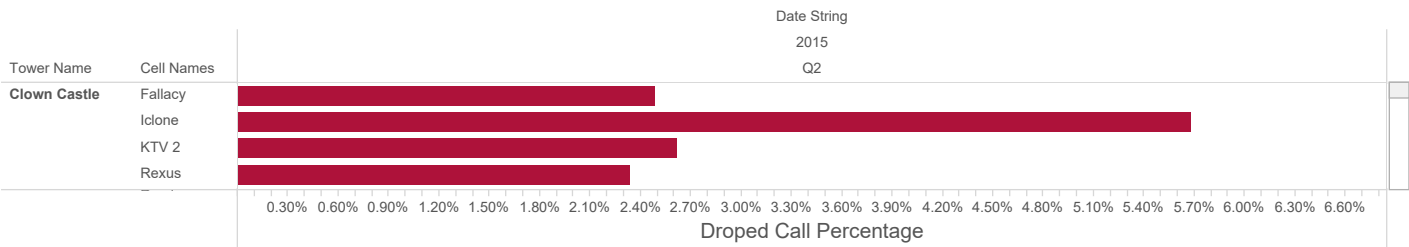
Dropped Call Percentage (color) broken down by Date String Hour vs. Tower Name. The view is filtered on Dropped Call Percentage and Date String Hour. The Dropped Call Percentage filter ranges from 0.10% to 16.67%. The Date String Hour filter has multiple members selected.

Dropped Call Percentage by Tower: Hourly Detail



Dropped Call Percentage (color) broken down by Date String Hour vs. Tower Name. The view is filtered on Dropped Call Percentage and Date String Hour. The Dropped Call Percentage filter ranges from 0.10% to 16.67%. The Date String Hour filter has multiple members selected.

Dropped Calls by Tower: Overall Percentage



Dropped Call Percentage by Tower: Hourly Detail

	12 AM	1 AM	2 AM	3 AM	4 AM	5 AM	6 AM	7 AM	8 AM	9 AM	11 AM	12 PM	1 PM	2 PM	3 PM	4 PM	5 PM	6 PM	7 PM	8 PM	9 PM	10 PM	11 PM
Clown Castle	5.00%			3.23%	7.14%	1.89%		4.26%		3.33%		2.27%	6.25%	3.03%		2.50%	5.77%	4.88%	4.17%			2.44%	2.38%
Leaffson	12.50%	11.54%	2.13%		2.13%	4.55%	1.96%		4.55%	2.04%	4.08%			2.86%			2.22%	2.56%	2.44%	3.33%	2.27%		
Reflector Pond						4.08%		1.64%		6.67%	6.15%	1.79%	4.65%			3.70%	3.80%	1.92%		2.00%		1.89%	3.70%
GLU							14.29%									9.09%						16.67%	
Eastower		12.00%	2.22%	2.13%	2.44%	4.17%	2.33%							2.94%	2.13%	5.26%	2.78%		5.13%			2.86%	