



Contoso Sales Report

Sales Amount

\$3,249.1...

Discount Amount

\$53.48M

Return Amount

\$41.24M

Cost of Goods

\$1.38bn

Net Profit

\$1.78bn

FILTERS

Year

2007

2008

Product Category

Audio

Cameras and camcorders

Product Subcategory

Boxed Games

Camcorders

Country

Greece

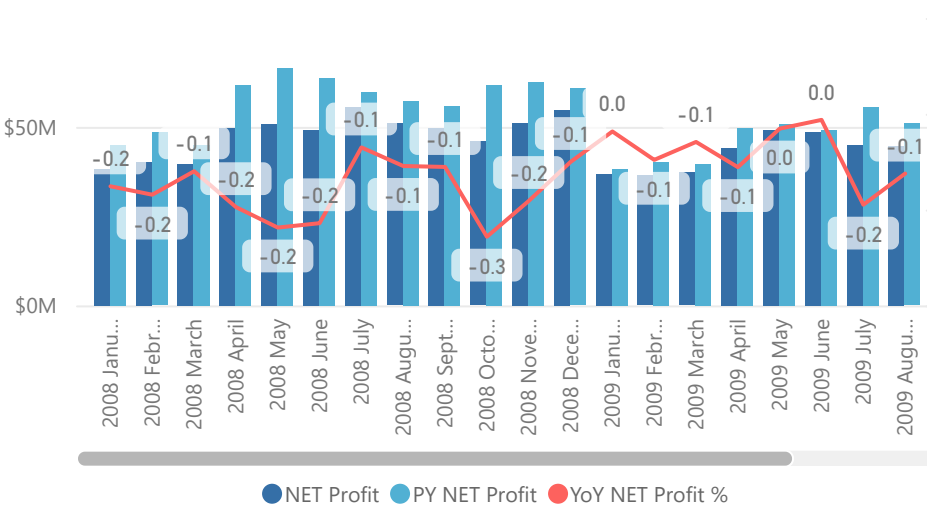
India

City

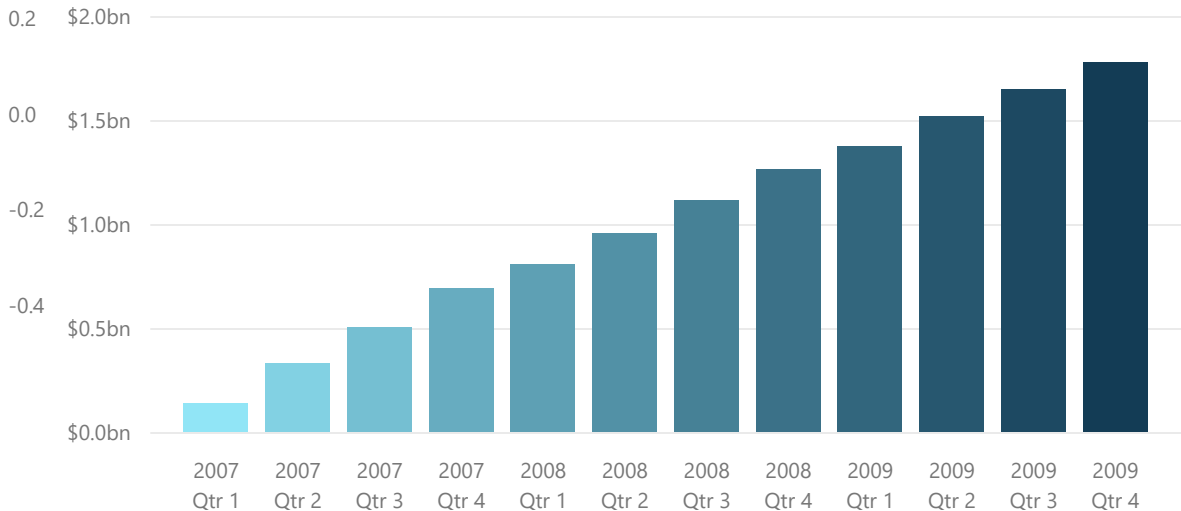
Atlantic City

Attleboro

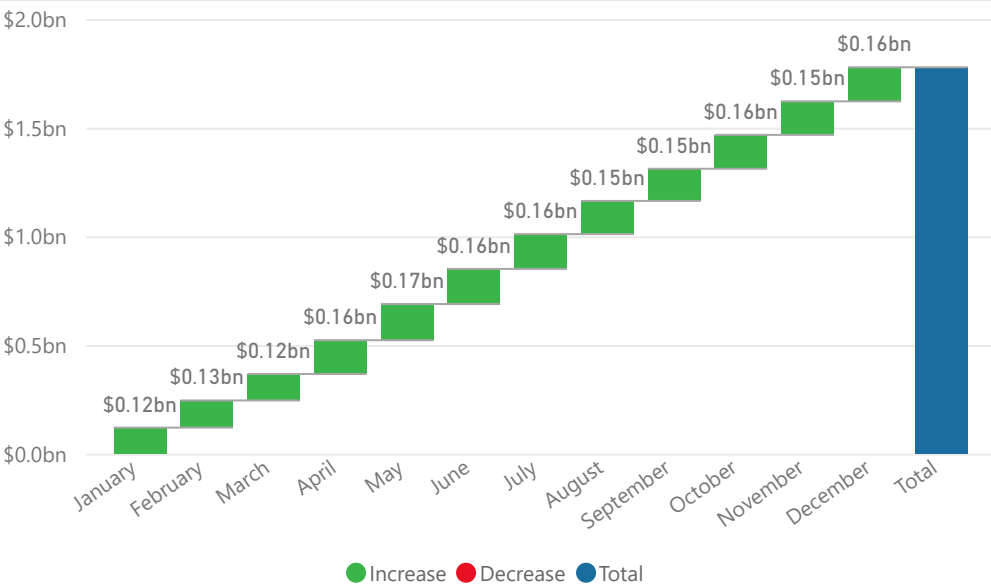
NET Profit Running Total by Date Hierarchy



NET Profit Running Total by Year



Year over Year NET Profit by Product Brand



Geographical Sales

Continent Name	Total Sales	Total Expenses	NET Profit	NET Quantity
Asia	\$70,31,51,234	\$32,26,29,302	\$38,05,21,932	3107004
Armenia	\$95,56,092	\$43,96,610	\$51,59,482	39548
Australia	\$2,94,67,554	\$1,34,85,077	\$1,59,82,477	126150
Bhutan	\$1,16,87,240	\$52,44,801	\$64,42,439	55264
China	\$43,24,47,421	\$19,84,97,176	\$23,39,50,245	1940880
India	\$2,96,94,656	\$1,36,46,720	\$1,60,47,936	124588
Iran	\$1,95,07,129	\$89,30,136	\$1,05,76,993	80534
Japan	\$6,15,69,438	\$2,81,98,201	\$3,33,71,237	274662
Kyrgyzstan	\$97,33,370	\$44,59,364	\$52,74,006	38244
Pakistan	\$1,71,67,348	\$78,49,977	\$93,17,371	70005
Total	\$3,24,91,12,427	\$1,47,12,00,130	\$1,77,79,12,298	13516705