

# Super Store Sales Dashboard

Region

Central

South

East

West

Quantity

22K

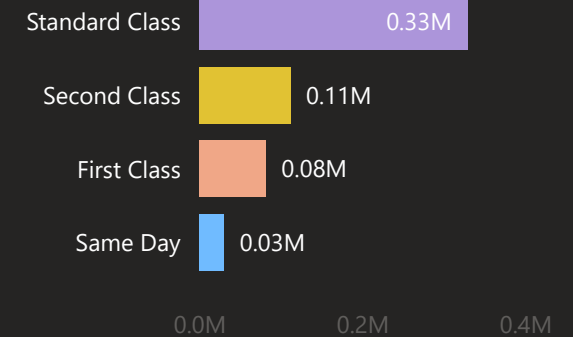
Sales

1.57M

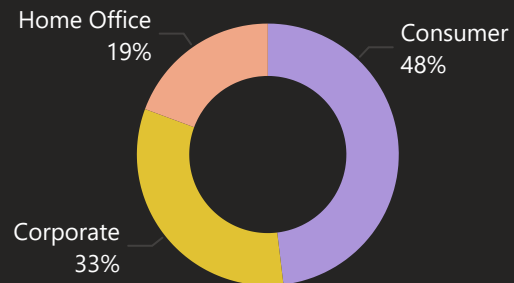
Profit

175.26K


## Sales by Ship Mode




## Sum of Sales by Segment



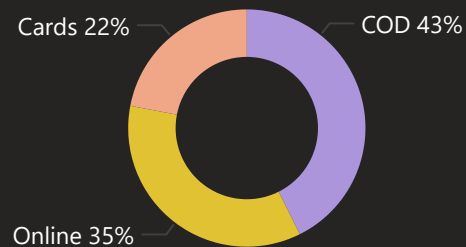
## Monthly Sales by YoY



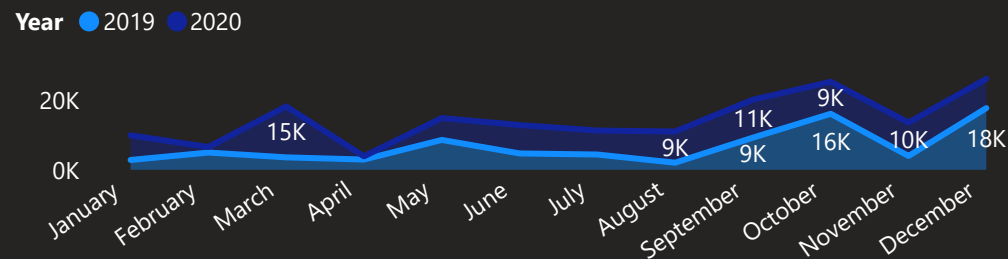
## Sales by sub Category



## Sum of Sales by Payment Mode



## Monthly Profit by YoY



## Sales by Category



# Super Store Sales Forecast- 15 Days Forecast

